



National Institute of Fashion Technology

NIFT Entrance Exam 2025



Information Bulletin

https://exams.nta.ac.in/NIFT/

https://nta.ac.in/

NATIONAL TESTING AGENCY

Vision

The right candidates joining best institutions will give India her demographic dividend.

Mission

To improve equity and quality in education by administering research based valid, reliable, efficient, transparent, fair and international level assessments. The best subject matter experts, psychometricians and IT delivery and security professionals will ensure that the current gaps in existing assessment systems are properly identified and bridged.

Core Values

NTA will create a system which will promote teaching (by teachers), learning (by students) and assessment (by parents and institutions). NTA strongly believes in quality, efficiency, effectiveness, equity and security of assessments. To practice these values, NTA will constantly engage with its stake holders, viz. students, parents, teachers, experts and partner institutions.

	Contents	Page No.
Impor	tant Information and Dates at a Glance	
Chapter-1:	Introduction About NTA And NIFT Entrance Examination	11-12
Chapter–2:	Eligibility Criteria	13-18
Chapter-3:	Scheme of Examinations	19-25
Chapter-4:	Reservation and Facility for PWD Candidates	26-30
Chapter–5:	Registration and Application Process	31-38
Chapter-6:	Choice of Cities	39
Chapter–7:	Admit Card, Instructions and Prohibited Materials	40-43
Chapter–8:	Unfair Means Practices	44-45
Chapter–9:	Procedure of Declaration of Result	46-47
Chapter–10:	General / Miscellaneous Provisions	48
Chapter-11:	Query Redressal System /Correspondence With NTA	49
	List of Annexures	
Annexures-I:	Payment of Exam Fee – Procedure / Mode / Service Provider(S), Services Charges and Helpdesk	50-53
Annexure-II:	Syllabus and Scheme of Examination [Component of NIFT Entrance Examination Kindly Refer Prospectus Page No. 131 To 136 (GAT, CAT, Situation Test And Personal Interview)]	54
Annexure-III:	List of Exam Cities for NIFT Entrance Examination -2025	55-56
Annexure-IV:	Certificate Regarding Physical Limitation to Write in An Examination	57
Annexure-V:	Letter of Undertaking for Using Own Scribe	58
Annexure-VI:	Certificate for Person with Specified Disability Covered Under the Definition of Section 2 (S) Of the RPwD Act, 2016 But Not Covered Under the Definition of Section 2(R) Of the Said Act, I.E. Persons Having Less Than 40% Disability and Having Difficulty in Writing	59
Annexure-VII:	Letter of Undertaking by the Person with Specified Disability Covered Under the Definition of Section 2 (S) Of the RPwD Act, 2016 But Not Covered Under the Definition of Section 2(R) of the Said Act, I.E. Persons Having Less Than 40% Disability and having Difficulty in Writing	60
Annexure-VIII:	Attestation Form (For 'Result Awaited' Candidates Only)	61
Annexure-IX:	Format of OBC Certificate	62-63
Annexure-X:	Format of SC/ST Certificate	64-65
Annexure-XI:	Format of EWS Certificate	66
Annexure-XII:	Procedure for Appearing in Computer Based Test (CBT)	67-73
Annexure-XIII:	Replica of Application Form	74-91

LIST OF ABBREVIATIONS

Computer Based Test
Paper Based Test
Bachelor of Design
Bachelor of Fashion Technology
Master of Design
Master of Fashion Management
Master of Fashion Technology
Economically Weaker Section
Government of India
Multiple Choice Question
Non-Disclosure Agreement (NDA)
National e-Governance Plan (NeGP)
National Institute of Fashion Technology
National Testing Agency
Other Backward Classes- Non-Creamy Layer
People with Disabilities
Query Redressal System
The Rights of Persons with Disabilities Act, 2016
Scheduled Castes
Scheduled Tribes
Unified Payment Interface (UPI)
Unreserved
Union Territory
Village level Entrepreneur

IMPORTANT INFORMATION AND DATES AT AGLANCE

(Please refer to NIFT Prospectus for details)

Dates, Fee Details and Application Procedure for Entrance Examinations for

UG Programmes -Bachelor of Design (B.Des.), Bachelor of Fashion Technology (B.F.Tech.) & PG Programmes (Master of Design (M.Des.), Master of Fashion Management (M.F.M.), Master of Fashion Technology (M.F.Tech.) (Regular) and NLEA (NIFT Lateral Entry Admission (NLEA)- B.Des., NIFT Lateral Entry Admission (NLEA)- B.F.Tech for NIFT Admissions – 2025)

Activity	Tentative Date(s)
Online registration and submission of Application Form through NTA Website: https://exams.nta.ac.in/NIFT/	22 November 2024 to 06 January 2025
Last date for submission of application with late fees of ₹ 5000/- (in addition to the applicable application fee)	07 January 2025 to 09 January 2025
Correction in the Particulars of Application Form online only	10 January to 12 January 2025
Advance City Intimation Slip	To be announced later through website.
Downloading of Admit Card by the Candidate from NTA Website	To be announced later through website
Mode of Examination	Computer Based Test (CBT)-GAT Paper Based Test (PBT)-CAT
Pattern of Examination	Kindly refer NIFT Prospectus
Duration of Examination	Kindly refer NIFT Prospectus
Date of Examination Schedule	09 February 2025 (Sunday)
Centre, Date and Shift of NIFT Entrance Examination - 2025	As mentioned on the Admit Card
Display of Recorded Responses and Answer Keys	Will be announced later on website
Declaration of Result on NTA & NIFT Websites	Will be announced later on website
Website(s)	https://exams.nta.ac.in/NIFT/; www.nta.ac.in ; www.nift.ac.in

Bachelor of Design (B.Des.) - Artisan Category

Activities	Timeline
Online Registration	22 November 2024
Last date for Online Registration	28 February 2025
Admit Card (Online only)	March 2025
Artisan Skill Test, Personal Interview and Documents	April 2025
Declaration of Final Result (Online)	May 2025
Seat Allocation	June 2025

UG / PG Programmes - NRI/Foreign National/OCI/PIO/SAARC

Activities	Timeline
Online Registration	22 November 2024
Last date for online registration	30 April 2025
Last date to receive SAT / GMAT / GRE Scores	30 April 2025
Seat allotment and payment of Fee	June/July 2025

Ph.D. Programme

Activities	Timeline
Online Registration	22 November 2024
Last date for Online Registration	28 February 2025
Admit Card (Online only)	*March 2025
Entrance Examination	*April 2025
Declaration of Entrance Examination (Online)	*May 2025
Research Proposal, Presentation and Interview	*June 2025
Declaration of Final Result	*July 2025

^{*}These dates are tentative. Notification with final dates will be published on NIFT website i.e. www.nift.ac.in. Admit cards, results and seat allocation schedule will be available on NIFTs website only. No separate communication will be sent by post. Candidates to check website regularly for updates.

Fee Payable for NIFT Entrance Examination- 2025 (Debit / Credit Card / UPI or Internet Banking through any of the payment gateway of IDBI or HDFC or SBI or Canara)

Category	Application Fee
Open / Open-EWS/OBC(NCL)* (for either B.Des. or B.F.Tech. or MFM	₹ 3000
or M.Des. or M.F.Tech. or Ph.D.)	
SC / ST / PwD for either B.Des. or B.F.Tech. or MFM or M.Des. or	₹ 1500
<i>M.F.Tech. Ph.D.))</i>	
Open/Open-EWS/OBC (NCL) applying for two programmes i.e. B.Des. and	₹ 4500
B.F.Tech. or MFM and M.Des	
SC / ST / PwD applying for two programmes i.e. B.Des. and B.F.Tech. or	₹ 2250
MFM and M.Des	
NRI/Foreign National/OCI/PIO/SAARC (for UG / PG Programmes)	\$125
	(One hundred and
	twenty-five dollars)

Note:

• An applicant can apply for payment through net-banking/debit/credit card/UPI.

- Service charges of the concerned Bank/ Payment Gateway Integrator, as applicable, will be borne by the candidate.
- Applicants are advised to read Payment instructions carefully before paying the application fee.

State list OBC Candidates who are not in OBC-NCL (Central List) may choose Open (EWS) in case they fulfill the prescribed requirement for the same along with EWS (Open) Certificate.

Entrance Examination, General Ability Test (GAT) - Computer Based Test (CBT) and Creative Ability Test (CAT) - Paper Based Test (PBT) for all UG and PG Programmes

Programmes	Test	Test Timings
D 1.1 (D :	GAT	9:00 am to 11:00 am
Bachelor of Design	CAT	02:30 pm to 05:30 pm
Bachelor of Fashion Technology	GAT	9:00 am to 12:00 noon
Bachelor of Fashion Technology & Bachelor of	GAT	9:00 am to 12:00 noon
Design	CAT	02:30 pm to 05:30 pm
Mostan of Davian	GAT	9:00 am to 11:00 am
Master of Design	CAT	02:30 pm to 05:30 pm
Master of Fashion Management	GAT	9:00 am to 12:00 noon
Master of Fashion Management and Master of	GAT	9:00 am to 12:00 noon
Design	CAT	02:30 pm to 05:30 pm
Master of Fashion Technology	GAT	9:00 am to 12:00 noon

^{*}OBC (Other Backward Classes)-NCL (Non-Creamy Layer) as per the central list of Other Backward Classes available on the website of National Commission for Backward Classes. The candidates falling in this list may mention OBC in the Category Column.

- 1. Candidates can apply for NIFT Entrance Examination 2025 through "Online" mode only.
- 2. The candidate must carefully read the Instructions (including how to fill up Application Form online) given in the Information Bulletin available on the NIFT / NTA Website. Candidates not complying with the Instructions shall be summarily disqualified.
- 3. Submission of Online Application Form may be done by accessing NTA website https://exams.nta.ac.in/NIFT/. Application Form in any other mode will not be accepted.
- 4. Only one application needs to be submitted by a candidate. The candidates may refer to the Prospectus for the choice of programme.
- 5. Candidates must ensure that E-mail Address and Mobile Number provided in the **Online Application Form are their own** as all information/ communication will be sent by NTA through e-mail on the **registered e-mail address or SMS on registered Mobile Number only**.
- 6. Instructions for filling in an Online Application Form:
 - ❖ Download Information Bulletin and Admissions Guidelines and read the same carefully regarding eligibility and procedure / documentation required for filling in the Online Application Form.
 - **❖** Follow the steps given below to Apply Online: □
 - **Step-1:** Register for Online Form submission using unique Email ID and Mobile No.
 - Step-2: Fill in the Online Application Form and note down the system generated Application No. Upload legible scanned images of: (i) a recent photograph (in jpg file, size10Kb 200Kb) either in colour or black & white with 80% face (without mask) visible including ears against white background; (ii) candidate's signature (in jpg file size: 4kb 30kb) (iii) Duly verified Result Awaited Attestation Form (in PDF format file size:50KB to 500KB), (iv) Category Certificate, if applicable (SC/ST/OBC/EWS etc.) (in PDF format file size:50KB to 300KB) & (v) PwD Certificate and UDID, if applicable (in PDF format file size:50 KB to 300 KB).
 - Step-3: Pay prescribed fee through Net Banking / Debit Card / Credit Card and UPI, keep proof of fee paid for future reference.
 - Download, save and print copies of Confirmation Page after successful remittance of fee and keep copies safely for future reference.

All the 3 Steps can be done together or at separate sittings.

7. After the submission of the Online Application Form (i.e., successful completion of all the Steps), the Confirmation Page of the Application Form, should be downloaded and a printout of the same may be retained for future reference. The Confirmation Page of the online Application Form will be generated **only after successful payment made by the Candidate.**

In case the Confirmation Page is not generated after payment of the prescribed Fee, the candidate should approach the concerned Bank/Payment Gateway integrator (at the helpline number and email given in **Annexure-I** of the Information Bulletin), for ensuring the successful payment.

Inspite of the above, if successful transaction is not reflected on the Portal, it means transaction is not completed and candidate may pay second time and ensure OK status. However, any duplicate payment received from the candidate by NTA in course of said transactions will be refunded (in the same payment mode through which the duplicate payment is received), after fee reconciliation by NTA.

- 8. Information such as his/her name, contact details / address, category, PwD status, educational qualification details, date of birth, choice of exam cities, etc. provided by the candidate in the online Application Form will be treated as final. Any request for change in such particulars after the closure of correction period will not be considered by NTA.
- 9. NTA does not edit/ modify/ alter any information entered by the candidate under any circumstances. Any request for a change in information will not be entertained. Therefore, candidates are advised to exercise utmost caution for filling up correct details in the Application Form. Requests for corrections made by any candidate through Post/Fax/WhatsApp/Email/ by hand will not be entertained by NTA.
- 10. Candidates must ensure that their email address and mobile number registered on their online Application Form are their own, as relevant/important information / communication will be sent by NTA through e-mail on the registered e-mail address and/or through SMS on registered mobile number only. NTA shall not be responsible for any non-communication/ miscommunication with a candidate in the email address or mobile number given by him/her other than his/her own.
- 11. NTA disclaims any liability that may arise to a candidate(s) due to incorrect information provided by him/her in his/her online Application Form.
- 12. Candidates are advised to visit the NTA Website and check their e-mails regularly for latest updates.
- 13. Role of NTA is confined to registration of candidates and conduct of exam. Further, finalization of answer keys after inviting challenges, processing and declaration of results and preparation of the list of qualified candidates is being done by NTA in collaboration with NIFT.

Notes:

- i. The final submission of Online Application Form will remain incomplete if Step-3 is not completed. Such forms will stand rejected and no correspondence on this account will be entertained.
- ii. No request for refund of fee once remitted by the candidate will be entertained by NTA under any circumstances.
- iii. The entire application process for NIFT Entrance Examination for Admissions 2025 is online, including uploading of scanned images, payment of fees, and printing of Confirmation Page, Admit Card, etc.
- iv. Usage of Data and Information: NTA/NIFT /Government of India can use the data provided by the End Users (test taker in this case) for internal purpose(s) including training, research and development, analysis and other permissible purpose(s). However, this information is not for use by any third party or private agency for any other use.

Candidates are advised to carry only the following with them into the examination venue:

- i. Admit card along with Self Declaration (Undertaking) downloaded from the NTA Website (a clear printout on A4 size paper) duly filled in
- ii. A simple transparent Ball Point Pen / Pencil / Erasers /Ruler (In a transparent pouch). Candidates appearing for CAT also need to carry their Colouring and Drawing material. For CAT a physical Question Booklet with space for responses will be provided at the Centre.
- iii. 02 Additional photograph (same as uploaded on the Online Application Form) to be pasted on the attendance sheet in examination Room/ Hall.
- iv. Any one of the authorized photo IDs (must be original, valid, and non-expired) College Identity Card with photograph/ PAN card/ Driving License/ Voter ID/ Passport/ Aadhaar Card (With photograph)/E-Aadhaar with photograph/ Ration Card with photograph/ Bank Passbook with Photograph
- v. PwD certificate and UDID issued by the authorized medical officer, if claiming the relaxation under PwBD category
- vi. Personal transparent water bottle
- vii. Sugar tablets/fruits (like banana/apple/orange) in case the candidate is diabetic.

Notes:

- 1. In case it is found at any time in future that the Candidate has used / uploaded the photograph and signature of someone else in his/ her Application Form / Admit Card or he/she has tampered his/her Admit Card / result, these acts of the candidate shall be treated as Unfair Means (UFM) Practices on his/her part and he/she shall be proceeded with action as contemplated under the provisions of the Information Bulletin relating to Unfair Means Practices.
- 2. Candidates are NOT allowed to carry Instruments, Handbag, Purse, any kind of Paper / Textual material (printed or written material), Eatables (loose or packed), Mobile Phone/ Earphone/ Microphone/ Pager, Calculator, Docu Pen, Slide Rules, Log Tables, Camera, Tape Recorder, Electronic Watches with facilities of calculator, any metallic item or electronic gadgets /devices in the Examination Hall/Room. Smoking, chewing gutka, spitting etc. in the Examination Room /Hall is strictly prohibited.
- **3.** Possession by a candidate of any of the above-mentioned items will be treated as an act of Unfair Means and may lead to cancellation of his/her candidature in the Examination & may also involve debarring the candidate for future Examination(s) conducted by NTA.

CHAPTER-1: INTRODUCTION ABOUT NTA AND NIFT ENTRANCE EXAMINATION - 2025

1.1. About National Testing Agency (NTA)

The Ministry of Education (MoE), Government of India (GoI) established the National Testing Agency (NTA) as an independent, autonomous, and self-sustained premier testing organization under the Societies Registration Act (1860) for conducting efficient, transparent, and international standardized tests in order to assess the competency of candidates for admission to premier higher education institutions with a mission to improve equity and quality in education by developing and administering research-based valid, reliable, efficient, transparent, fair and international level assessments.

NTA has created a system that is promoting teaching (by teachers), learning (by students), and assessment (by parents and institutions). NTA strongly believes in the quality, efficiency, effectiveness, equity, and security of assessments. To practice these values, NTA is constantly engaging with its stakeholders, viz. students, parents, teachers, experts, and partner institutions.

The objectives of NTA, inter alia, include:

- 1. To conduct efficient, transparent, and international standardized tests in order to assess the competency of candidates for admission.
- 2. To undertake research on educational, professional, and testing systems to identify gaps in the knowledge systems and take steps for bridging them.
- 3. To produce and disseminate information and research on education and professional development standards.

The National Testing Agency (NTA) has been entrusted by the NIFT, with the task of conducting the NIFT Entrance Examination for Admissions into UG, PG and Ph.D. Programmes in the year 2025.



1.2 About National Institute of Fashion Technology (NIFT)

Set up in 1986, NIFT is the pioneering institute of fashion education in the country and has been in the vanguard of providing professional human resource to the textile and apparel industry. It was made a statutory institute in 2006 by an Act of the Indian Parliament with the President of India as 'Visitor' and has full-fledged **19 campuses** all across the country. Over the years NIFT has also been working as a knowledge service provider to the Union and State governments in the area of design development and positioning of handlooms and handicrafts.

The fashion industry is undergoing rapid transformation, and the National Institute of Fashion Technology (NIFT) stands at the forefront of this evolution, preparing students to lead with a blend of tradition and innovation. With over three decades of excellence, NIFT integrates India's rich textile heritage with cutting-edge global practices, offering students exposure to live industry projects, internships, and collaborative research. Supported by a dedicated faculty of scholars and industry experts, NIFT ensures a world-class education rooted in Indian culture. Aspiring fashion professionals are invited to shape the future of fashion at NIFT, where creativity meets opportunity.

CHAPTER 2: ELIGIBILITY CRITERIA

2.1. For Entrance Examinations for UG & PG Programmes (Regular, NLEA, Artisans) and Ph.D for NIFT Admissions –2025

	Programmes
Bachelor Programmes (B.DES 4 Years)	Fashion Communication (FC) Accessory Design (AD) Fashion Design (FD) Knitwear Design (KD) Leather Design (LD) Textile Design (TD) Fashion Interiors (FI)
Bachelor Programmes (B.F. TECH 4 Years)	Bachelor of Fashion Technology (Apparel Production)

Kindly refer NIFT Prospectus / Admissions Guidelines for Admissions – 2025 for Eligibility Criteria / Essential Educational Qualifications uploaded on NIFT Website i.e. www.nift.ac.in

ies	Master of Design (M.DES)
laster ramm	Master of Fashion Management (MFM)
M Prog	Master of Fashion Technology (M.F. Tech)

2.2.Upper Age limit:

(a) For Bachelor's Programmes (B.Des and B.F.Tech.), the maximum age should be less than 24 years as on 1st August of the year of admission. The upper age limit may be relaxed by a period of 5 (five) years for candidates of Scheduled Caste/Scheduled Tribe/ Person with Disability (PwD) categories

(b) For master's Programmes (M. Des, M.F.M and M.F. Tech) and Ph.D. there is No age limit

2.3. Educational Qualification

Following is the required educational qualification for UG and PG programmes :

Programme	Eligibility Criteria
Bachelor of Design (B.Des)	Passed the plus 2 level examination in the 10+2 pattern of examination from any recognized Central/State Board of Secondary Examination, such as the Central Board of Secondary Education/State Board New Delhi/Council for Indian School Certificate Examination, New Delhi. OR A pass grade in the Senior Secondary School Examination conducted by the National Open School with a minimum of five subjects. OR 3 or 4 years diploma recognized by AICTE or a State Board of Technical Education after secondary examination/10th standard. OR Any Public School/Board/University Examination in India or in foreign countries recognized by the Association of Indian Universities as equivalent to the 10+2 system. OR General Certificate Education (GCE) Examination (London/Cambridge/Sri Lanka) at the Advanced (A) level/International Baccalaureate (IB).
Bachelor of Fashion Technology (B.F.Tech)	Passed the plus 2 level examination in the 10+2 pattern of examination from any recognized Central/State Board of Secondary Examination, such as the Central Board of Secondary Education, New Delhi/Council for Indian School Certificate Examination, New Delhi with Mathematics. OR A pass grade in the Senior Secondary School Examination conducted by the National Open School with a minimum of five subjects with Mathematics. OR 3 or 4 years diploma in any branch of Engineering recognized by AICTE or a State Board of Technical Education after secondary examination/10th standard. OR Any Public School/Board/University Examination in India or in foreign countries recognized by the Association of Indian Universities as equivalent to the 10+2 system with Mathematics. OR

Programme	Eligibility Criteria	
	General Certificate Education (GCE) Examination (London/Cambridge/Sri Lanka)	
	at the Advanced (A) level with Mathematics/International Baccalaureate (IB).	
	Undergraduate Degree in any discipline from any Institute/University recognized by	
	law in India.	
	OR	
Master of Design	Undergraduate Diploma of minimum three years duration from NIFT/NID.	
(M.Des)		
	Note: Master of Design (M.Des) is an advanced course that demands an understanding of	
	fundamentals in design and presupposes that candidates would be familiar with the basic skills and theories for successful completion of the program. The course will not provide any basic knowledge	
	and skill development in design as a part of its curriculum.	
Master of Fashion	Undergraduate Degree in any discipline from any Institute/University recognized by	
	law in India.	
Management (M.F.M)	OR	
(171.7.171)	Undergraduate Diploma of minimum three years duration from NIFT/NID.	
	B.F.Tech from the National Institute of Fashion Technology (NIFT).	
Master of Fashion	OR	
Technology	B.E./B.Tech from any Institute/University recognized by law in India.	
(M.F.Tech)	OR	
	B.F.Tech (4 years) from any Institute/University recognized by law in India.	

ELIGIBILITY CRITERIA FOR THE ARTISAN

Programme	Eligibility Criteria		
Bachelor of Design (B.Des)	Passed the plus 2 level examination in the 10+2 pattern of examination of any recognized Central/ State Board of Secondary Examination, such as Central Board of Secondary Education / State Board New Delhi / Council for Indian School of Certificate Examination, New Delhi. OR A pass grade in the Senior Secondary School Examination conducted by the National Open School with a minimum of five subjects. OR 3 or 4-years diploma recognized by AICTE or a State Board of Technical Education after secondary school examination. OR Any Public School/Board/University Examination in India or in foreign countries recognized by the Association of Indian Universities as equivalent to 10+2 system. AND		

Programme	Eligibility Criteria	
	Artisan/Ward of Artisan can seek admission under this category on	
	submission of a valid Artisan Card issued to Self/ Father/ Mother by	
	the Development Commissioner (Handicraft), or Development	
	Commissioner (Handlooms), Ministry of Textiles, Government of	
	India or have applied for the Artisan Card before the launch of	
	Prospectus for Admissions – 2025 i.e. 22 November 2024.	

Eligibility Criteria for NIFT Lateral Entry Admission (NLEA) $\,$

Programme	Eligibility Criteria		
	Passed Secondary School Examination/10 th		
	AND		
	Passed 3 or 4-years diploma recognized by AICTE/AIU/ UGC or a State		
	Board of Technical Education in courses related to Fashion / Apparel / Textile and Accessories / Home Science/ Handloom Technology / Products / Visual		
D 1 1 4D 1			
Bachelor of Design	Communication / Graphic Design / Industrial Design / Interior Design /		
(B.Des)	Multimedia Design / Apparel Technology / Leather/ Fine arts.		
	OR Passed Senior Secondary /12th recognized by AIU. AND Students who have completed 2-year regular UG Diploma Programme at NIFT after passing Senior Secondary Examination/ 12th standard.		
	Passed Secondary School Examination/10th		
	AND		
	Passed 3- or 4-years diploma recognized by AICTE/AIU/UGC or a State		
D 1 1 47 11	Board of Technical Education in courses related to		
Bachelor of Fashion	Fashion/Apparel/Textile/Home Science/Handloom Technology.		
Technology (B.F.Tech)	OR Passad Sanjar Sacandary/12th standard recognized by AUI with Mathematics		
	Passed Senior Secondary/12th standard recognized by AIU with Mathematics. AND		
	Students who have completed 02 years UG Diploma Programme at NIFT after		
	passing Senior Secondary Examination/ 12th Standard		

Admission Eligibility for Ph.D. (Full-time & Part-time)

Qualification	Minimum Years of Education After Class X	CGPA	Work Experience
Master's degree in the relevant area of Design, Management or Technology (or) equivalent qualification from an institute/ university of national/ international repute	07	Cumulative Grade Point Average (CGPA) of 6.0 on a 10-point scale (5.5 for SC/ST candidates) or equivalent OR 55% (50% for SC/ST candidates) marks in aggregate (of all the years/semesters)	None (candidates appearing in final semester / final year may also apply as per Format -8)
Where the Master's Degree is found to be in a discipline not relevant to the areas identified by NIFT	07	Cumulative Grade Point Average (CGPA) of 6.0 on a 10-point scale (5.5 for SC/ST candidates) or equivalent OR 55% (50% for SC/ST candidates) marks in aggregate (of all the years/semesters)	10 years of professional experience (teaching / working) in the proposed area of research
Bachelor's degree in the relevant area of Design, Management or Technology (or) equivalent qualification from an institute/ university of national/ international repute	05	Minimum Cumulative Grade Point Average (CGPA) of 8.0 on a 10-point scale (7.5 for SC/ST candidates) or equivalent as determined by the Institute wherever letter grades are awarded OR 75% (70% for SC/ST candidates) marks in aggregate (of all the years/semesters) where marks are awarded	10 years of professional experience (teaching / working) in the proposed area of research

Qualifying Age and Academic Eligibility criteria for Foreign National/NRI / OCI/PIO/SAARC

Qualifying Age

For UG programmes: Maximum age should be less than 24 years as on 1st August of the year of admission.

For PG programmes: No age limit.

• Academic Eligibility

All candidates must satisfy the required academic qualifications listed for the concerned course. In case the Degree/Certificate has been obtained from a University/Board of any country other than India then an equivalence certificate must be obtained from the Association of Indian Universities (AIU) New Delhi (website: www.aiuweb.org) prior to admission.

Foreign National/NRI/OCI/PIO/SAARC applying to NIFT must possess working knowledge of the English language.

The candidate should have appeared for SAT/GMAT/ GRE examination BEFORE applying for admission under this category.

Candidates may have appeared in multiple SAT/ GMAT/GRE examinations prior to 30th April 2025. The highest score submitted among these tests will be taken into consideration for allotment of seat. The minimum requirement of SAT/GMAT/GRE score is 50%. The GRE/ GMAT/SAT scores should not have been declared before 1st January, 2023 and should be received by the Institute (NIFT) latest by 30th April, 2025.

2.4.Declaration

In the event of any ineligibility being detected by NIFT/NTA at any stage, their candidature will be cancelled, and they shall be liable for legal action. NTA does not verify the information provided by the candidates during online registration and hence candidature will be purely provisional subject to the fulfillment of eligibility criteria.

CHAPTER-3: SCHEME OF EXAMINATION

3.1. Mode of Examinations

- a) The Examinations for GAT (General Ability Test) will be conducted in Computer Based Test (CBT) mode.
- b) The Examinations for CAT (Creative Ability Test) will be conducted in Pen & Paper Based Test (PBT) mode

3.2. Pattern of Question Papers

Prrogramme	Entrance Examination Components	Shortlisting Criteria	
B.Des.	General Ability Test (GAT), Creative Ability Test (CAT)	Shortlisted based on the entrance examination, followed by a Situation Test	
B.F.Tech.	General Ability Test (GAT)	Shortlisted based on the GAT	
B.F.Tech & B.Des	General Ability Test (GAT), Creative Ability Test (CAT)	Separate Common Merit Ranks (CMRs) will be generated for: B.Des : Based on entrance exam results + Situatio Test B.F.Tech : Based on GAT Candidates applying for B.F.Tech with Maths can als enroll for B.Des by taking CAT along with GAT (not applicable for NLEA).	
M.Des.	General Ability Test (GAT), Creative Ability Test (CAT)	Shortlisted based on GAT + CAT, followed by a Personal Interview (PI)	
M.F.M.	General Ability Test (GAT)	Shortlisted based on the GAT, followed by a Personal Interview (PI)	
M.F.M & M.Des.	General Ability Test (GAT), Creative Ability Test (CAT)	Separate Common Merit Ranks (CMRs) will be generated for: M.F.M: Based on GAT (Sections A & B) + PI M.Des: Based on GAT (Section A) + CAT + PI	
M.F.Tech.	General Ability Test (GAT)	Shortlisted based on the GAT, followed by a Personal Interview (PI)	
Ph.D.	Written test	Research Proposal Presentation and Intervie (RPPI)	

For more information, candidates are advised to refer NIFT Admissions Guidelines – 2025 (available on the NIFT / NTA websites) for pattern of Question Papers.

3.3. Medium of Examination

The Paper GAT will be **Bilingual i.e. Hindi and English**. Candidates are required to answer in the medium as per option exercised in the Application Form. In case of any ambiguity between Hindi and English version due to translation, English version would be treated as final.

3.4. Marking Scheme of Examinations

Please refer NIFT Admissions Guidelines – 2025 (available on the NIFT / NTA websites) for marking scheme of examinations.

- i. Each question carries 01 (One) mark.
- ii. For each correct response, the candidate will get 01 (One) mark.
- iii. For each incorrect response, -0.25 mark will be deducted from the total score.
- iv. Un-answered/un-attempted will be given no marks.
- v. To answer a question, the candidate needs to choose one option as the correct option.
- vi. However, after the process of Challenges of the Answer Key, in case there are multiple correct options or change in key, only those candidates who have attempted it correctly as per the revised Answer key will be awarded marks.
- vii. In case a Question is dropped due to some technical error, full marks shall be given to all the candidates irrespective of the fact who have attempted it or not.

3.5. Syllabus and Subjects of the Test

For Syllabus & Scheme of Examination, please refer NIFT Admissions Guidelines – 2025 (available on the NIFT / NTA websites)

Exam Weightage for UG Programs

Program	Exam	Weightage
	GAT	30%
B.Des	CAT	50%
	Situation Test	20%
B.F.Tech	GAT (Sec-A)	30%
	GAT (Sec-B)	70%
	GAT (Sec-A)	30%
B.F.Tech Opting for B.Des	CAT	50%
	Situation Test	20%

Exam Weightage for PG Programs:

Program	Exam	Weightage
M.F.M.	GAT (Section A & B)	70%
IV1.F .IV1.	Personal Interview	30%
	GAT (Section A)	30%
M.Des.	CAT	40%
	Personal Interview	30%
	GAT (Section A)	30%
M.F.M. Opting for M.Des.	CAT	40%
	Personal Interview	30%
M.F.Tech.	GAT	70%
1VI.1' . 1 CCII.	Personal Interview	30%

General Ability Test (GAT) - Computer Based Test (CBT)

The number of questions may vary in each section and for each course year to year. The level of difficulty in questions for different courses may vary. The Component of the Questions for Section- A & B introduced are as under:

Exam Structure for UG Programs:

Program	Paper Name	Language of Written Test	Test Duration (minutes)	No. of Questions
B.Des	GAT - Section A (CBT)	English/Hindi	120	100
B.F.Tech	GAT - Section A (CBT)	English/Hindi	120	100
	GAT - Section B (CBT)	English/Hindi	60	50
B.F.Tech &	Section A (2 hrs.) + Section B (1 hr.)	English/Hindi	_	_
B.Des.	+ CAT (3 hrs.)	English/Tillui		

Creative Ability Test (CAT):

This test is administered for both UG and PG Design Programmes to judge the intuitive ability, power of observation in concept development and design ability of the candidate. An important aspect of the test is the creative and innovative use of colour and illustration skills. Candidates who try to disclose their identity by writing any personal details including details/logo of coaching centre etc or place any identification mark on the answer sheet shall be 'DISQUALIFIED' and the result of these candidates shall not be declared. The decision of NIFT on such cases will be final and there will be no appeal. Entrance Examination Structure (For Master of Fashion Technology, Master of Fashion Management and Master of Design).

Exam Structure for M.F.Tech

Paper Name	Language of Written Test	Test Duration (minutes)	No. of Questions
GAT	English/Hindi	180	150

Breakdown of GAT Sections

Section	No. of Questions
Communication Ability & English Comprehension	45
Case Study	25
Quantitative Ability	30
Analytical & Logical Ability	25
General Knowledge and Current Affairs	25

M.F Tech will also have some questions from the engineering field.

Exam Structure for MFM and M.Des Programs

Program	Paper Name	Language of Written Test	Test Duration (minutes)	No. of Questions
MFM	GAT (CBT)	English/Hindi	180 (3 hours)	150
M.Des	GAT (CBT)	English/Hindi	120 (2 hours)	120
MFM & M.Des	Section-A (2 hrs.) + Section-B (1 hr.) + CAT (3 hrs.)	English/Hindi	-	-

Breakdown of GAT Sections for MFM & M.Des.

Section	No. of Questions (M.F.M.)	No. of Questions (M.Des.)
Communication Ability and English Comprehension	50	50
Quantitative Ability	20	20
Analytical and Logical Ability	25	25
General Knowledge and Current Affairs	25	25
Case Study	30	NA
Total	150	120

Component	Description		
Quantitative Ability	This sub-test is designed to test the quantitative ability of the candidates. It consists of questions on: Addition, Multiplication, Division, Fractions, Percentage, Rate of Interest, Work and Task, Ratio and Proportion, Distance.		
and English Comprehension	This sub-test tests the language ability of candidates in day-to-day communication. It includes questions on: Synonyms, Antonyms, Words with corresponding meanings, Singular, Plural, One-word substitutes, Idioms and phrases, Correct spellings, Comprehending a situation from a given passage, etc.		
Logical Ability	This sub-test is designed to test the candidate's capacity for inference and logic from the given information. It also evaluates the candidate's ability to identify the given problem and apply reasoning to solve core issues of the problem. Concepts and practice of creative and lateral thinking are likely to be useful.		
o o	This sub-test is designed to test the candidate's general knowledge and current affairs.		

Test	Description			
Situation Test - For UG Design Programmes	Shortlisted candidates for B.Des after the entrance examination are required to take a Situation Test, which is a hands-on test to evaluate the candidate's skills for material handling and innovative ability on a given situation with a given set of materials. No additional material will be provided or allowed.			
Situation Test Evaluation Parameters	Candidates will be asked to make a model, which will be evaluated based on: Space visualization Innovative and creative use of the given material Composition of elements Colour scheme Construction skill Finesse of the model Overall presentation The model will be checked with a write-up explaining the concept behind the model. The write-up will be in English, as the medium of instruction in NIFT is English. No marks will be given for a write-up in any other language. Additional Rules for Situation Test No additional materials will be allowed or provided. Candidates who try to disclose their identity by writing personal details or placing any identification mark on the model/design/write-up shall be disqualified, and the final result of such candidates shall not be declared. The evaluation of the test will be done on the spot by the jury. The model will not be preserved for future reference.			

Test	Description		
Personal Interviews - For All PG Programmes	Shortlisted candidates for Masters Programmes after the written entrance examination are required to undergo a Personal Interview (PI). Candidates shall be evaluated by a panel on various parameters.		
Evaluation Criteria for Personal Interview	The evaluation will be based on the following parameters: i. Career orientation ii. Aptness for the course iii. Overall personal achievements in academics and co-curricular activities iv. Communication v. General awareness, aptitude, creative and lateral thinking		

COMPONENTS AND MARKS FOR EVALUATION OF ARTISAN SKILL TEST (ARTISANS)

Exam Structure for B.Des. for Artisans:

Component	Marks	
Artisan Skill Test:		
Visualization of form and space		
Innovative and Creative use of material		
Composition of Elements		
Construction skill and Finesse of the model	70	
Overall presentation		
Write-up:		
Explanation and Communication of concept		
Language		
Personal Interview	30	
(verification of documents / eligibility)	30	
Total Marks	100	

 $\label{lem:special} \textbf{Artisan Skill Test - Creative ability and basic 3-D modelling ability (using 3-D modelling clay)} \\ \textbf{or other material}(s).$

Schedule of Entrance Examination, Studio Test, Technical Ability Test, Personal Interview for NIFT Lateral Entry Admission (NLEA)

Course	Test	Weightage	Tir	nelines	Venue
Bachelor of Design (B.Des)	GAT	40	9 February 2025	9:00 am to 11:00 am	Test centre allotted as per choices selected
	Studio Test	40	April 2025	10:00 am to 11:30 am	
	Personal Interview	20		12:30 pm onwards	
	Verification of documents/eligibility			02:30 pm onwards	during applying.
Bachelor of Fashion Technology	General Ability Test (GAT)	40	9 February 2025	9:00 am to 12:00 noon	
	Technical Ability Test (TAT)	40		10:00 am to 11:00 am	Test centre allotted as per choices
(B.F.Tech)	Personal Interview (PI)	20	April 2025	11:30 am to 01:00 pm	selected during
	Verification of documents/eligibility			02:00 pm onwards	applying.

Exam Structure for Ph.D.

Set	Subject Area	Туре	Marks	Duration
Set-I	Research Aptitude	Objective type (MCQ)	30 (10 marks each)	
	Communication Skills	Objective type (MCQ)	30 (10 marks each)	45 minutes total
	Logical Reasoning	Objective type (MCQ)	30 (10 marks each)	
BREAK - 15 MINUTES				
Set-II	Research Disposition	Descriptive	20 (10 marks each)	One Hour

CHAPTER-4: RESERVATION AND FACILITY FOR PWD CANDIDATES

4.1 Provisions relating to Persons with Disability (PwD):

- As per Section 2(t) of the RPwD Act, "**Persons with Disability (PwD)**" means a person with long-term physical, mental, intellectual, or sensory impairment which, in interaction with barriers, hinders his full and effective participation in society equally with others.
- According to Section 2(r) of the RPwD Act, 2016, "persons with benchmark disabilities" means a person with not less than forty percent (40%) of a specified disability where specified disability has not been defined in measurable terms and includes a person with disability where specified disability has been defined in measurable terms, as certified by the certifying authority.
- The "specified disabilities", which are included in the Schedule of the RPwD Act, are as follows:

Types of Disabilities

S. No.	Category	Type of Disability	Specified Disability
		Locomotor Disability	a. Leprosy cured person, b. cerebral palsy, c. dwarfism, d. muscular dystrophy, e. acid attack victims.
	Physical	Visual Impairment	a. blindness, b. low vision
1.	Disability	Hearing Impairment	a. deaf, b. hard of hearing
	J	Speech & Language Disability	Permanent disability arising out of conditions such as laryngectomy or aphasia affecting one or more components of speech and language due to organic or neurological causes.
2.	Intellectual Disability		a. specific learning disabilities/perceptual disabilities: Dyslexia, Dysgraphia, Dyscalculia, Dyspraxia & Developmental Aphasia) b. autism spectrum disorder
3.	Mental Behaviour Disability		a. mental illness
4.	Disability caused due to	i. Chronic Neurological Conditions	a. multiple sclerosis b. Parkinson's disease
		ii. Blood disorder	a. Haemophilia, b. Thalassemia, c. Sickle cell disease
5.	Multiple Disabilities		More than one of the above specified disabilities including deaf blindness

4.1.1 Facilities for PwD Candidates to Appear in the Exam:

As per the guidelines issued by the Department of Empowerment of Persons with Disabilities (Divyangjan) under Ministry of Social Justice & Empowerment issued from time to time on the subject: "Written Examination for Persons with Benchmark

Disabilities", A candidate with one of the benchmark disabilities [as defined in Section 2(r) of RPwD Act, 2016], holding a Disability Certificate in the format prescribed in **Annexure-IV / UDID**, is entitled to the following facilities:

- Scribe shall be given, if so desired by a person with benchmark disabilities in the category of blindness, locomotor disability (Both Arms affected BA) and cerebral palsy.
- The facility of Scribe, in case he/she has a physical limitation, and a scribe is essential to write the examination on his/her behalf, being so certified in the aforesaid format by a CMO/Civil Surgeon/ Medical Superintendent of a Government Health Care Institution, will be provided.
- Compensatory time of not less than 20 minutes per hour of examination will be provided. If the examination is of 03 hours duration, the compensatory time shall be 01 hour. In case the duration of the examination is less or more than 03 hours, the compensatory time shall be on pro rata basis.
- The compensatory time will be given to a candidate with benchmark disabilities, whether such candidate uses the facility of Scribe or not. Services of a Scribe As per the office memorandum of the Ministry of Social Justice and Empowerment (Reference: F. No. 34-02/2015-DD-III dated August 29, 2018), the PwD candidates who are visually impaired OR dyslexic (severe) OR have a disability in the upper limbs OR have lost fingers/hands thereby preventing them from properly operating the Computer Based Test platform may avail the services of a scribe (amanuensis).
- ❖ The scribe will help the Candidate in reading the questions and/or keying in the answers as per the directions of the Candidate.
- A scribe will NEITHER explain the questions NOR suggest any solutions. PwBD candidates who desire to avail the services of a scribe need to opt for this during the online registration.
- A copy of the PwBD certificate & UDID must be uploaded at the time of online registration. The formats for the PwBD certificate are given in **Annexure-IV**.
- **❖** It is to be noted that the Scribe will be provided by the National Testing Agency. However, the candidate is also permitted to bring his/her own scribe (Annexure-V), if he/she so chooses.

If it is found at any stage that a candidate has availed the services of a scribe and/or availed the compensatory time, but does not possess the extent of disability that warrants the use of a scribe and/or grant of compensatory time, the candidate will be excluded from the process of evaluation, ranking, counseling, and admission. In case such a candidate has already been admitted to any Institution, the admission of the candidate will be cancelled. Candidates are advised to go through the Public Notice No. NTA/Exam/PwD/Scribe/2022 dated 11.09.2022 on the NTA website www.nta.ac.in in this regard.

4.1.2 Facilities for PwD candidates who have less than 40% disability and have a limitation in writing and a scribe is essential to write the exam on his/her behalf:

❖ A PwD candidate with less than 40% disability and has a limitation in writing and a scribe is essential to write the exam on his/her behalf, being so certified in the prescribed format (Annexure-VI) by a CMO/Civil Surgeon/ Medical Superintendent of a Govt. Health Care Institution will be provided a scribe by NTA. He is required to state his requirements in his application form. He/she is also permitted to bring his/her own Scribe along with an undertaking in the format given at Annexure-VII.

The Candidate cannot change the category or sub-category (PwD status) after the submission of the Online Application Form, and in any case, no change will be entertained by NTA after the declaration of NTA scores. Therefore, the candidates are advised to fill the category / sub-category column very carefully.

Note:

- Facilities to provide the Scribe for PwD candidates cannot be provided in the Creative Ability Test (CAT).
- As per the Admissions Guidelines, it is mandatory for the candidate who is a Person with Disability to appear before Evaluation Committee of NIFT which will assess the actual physical/psychological capability of a candidate as per the specific requirements of the particular academic programme. The academic programme will be allotted to the candidates only if found suitable for the same by the Evaluation Committee. Candidates who do not appear for the evaluation will NOT be called for seat allocation. Assessment by the Evaluation Committee will be carried out prior to the seat allocation. Candidates are advised to be appear for such assessment at NIFT Campus at their own cost.

4.2 RESERVATION OF SEATS

The seats reserved for SC/ST/OBC (Non-Creamy Layer)/GEN-EWS/ Person with Disability (PwD) Foreign National/State Domicile, in each programme are as under:

sc	15 %
ST	7.5 %
OBC (NON-CREAMY LAYER)	27 %
GEN-EWS	10 %
Person with Disability (PwD)*	5 %*

*5% horizontal reservation for Person with Disability (PWD) (with 40% or more disability) cutting across all categories i.e. SCs, STs, OBCs (NCL) and Open Category Academic programme will be allotted as per the recommendations of NIFT's Evaluation Committee. The seats will be allotted to the PwD candidates during the seat allocation process based on the Common Merit Ranh (CMR) In the respective category. Unfilled PwD seats will be merged to the respective category i.e. Open (PWD) to Open, OBC(NCL) (PWD) to OBC (NCL), SC(PWD) to SC and ST(PWD) to ST in the spot round of seat allocation.

Candidates to make sure that they have the requisite valid and verifiable certificate for the category chosen.

The category selected by a candidate at the time of submitting the application form will be final. Requests for any change of category will not be permitted at any later stage of admission process. However, if a candidate who has selected a reserved category i.e. SC/ST/OBC(NCL)/EWS/PWD and has not submitted a valid Category Certificate, he/she will be considered for open category seats provided any benefit of relaxed age or income or out offs has not been availed by the candidate at any stage of the Admission Process. If any benefit has been availed, the candidate's candidature will be rejected.

Requirements for each category are as follows:

4.2.1 SC/ST Candidates

Candidates applying under this reserved quote will have to produce a valid Caste/Tribe certificate from the Competent Authority of the respective States/ Union Territories. The certificate must be in the name of the candidate. The Certificate must be in English or Hindi language. If the Certificate is in any other language, a certified translation should be submitted. If the certificate is not in English/Hindi and a certified

translated copy has not been submitted the benefit of category reservation will not be applicable.

4.2.2 OBC (Non-Creamy Layer) Candidates

Candidates applying under this quota would have to substantiate the caste and Non-Creamy Layer (NCL) requirement. Candidates applying under this quota shall produce a caste certificate from the Competent Authority certifying that they belong to the non-creamy layer. The certificate should be in favour of the candidate, issued not earlier than 1 April 2024. Failure to produce valid certificate from Competent Authority shall make the candidate ineligible for benefits under OBC (NCL) category. The candidate will only be considered for open category provided no benefit of reserved category has been availed at any stage of the admission process.

To summarize:

- a) The candidate should possess a valid OBC (Non- Creamy Layer) Category certificate issued in the name of the candidate and not in favour of the respective parent/guardian.
- b) The caste mentioned in the OBC (Non-Creamy Layer) category certificate should be mention in the Central list of OBCs available at http:// ncbc. nic.in/backwardclasses/index.html.
- c) The OBC (Non-Creamy Layer) category certificate should clearly mention that the candidate belongs to the non-creamy layer.
- d) The certificate must be issued by the Competent Authority.
- e) In case of married women applying to any course under reserved category, she has to produce the caste certificate in her own name. Certificate in the name of husband/mother/father is not acceptable.
- f) If the certificate is not in English/Hindi, a certified translation should be submitted.

Candidates belonging to the Creamy Layer of OBC are not entitled to apply under the reserved category OBC(NCL) and will have to submit their application under open category.

CHAPTER-5: REGISTRATION AND APPLICATION PROCESS

5.1. Ready Reckoner:

Before beginning the process of filling the Online Application Form, read Information Bulletin & Admissions Guidelines – 2025 carefully, keep ready required documents and follow the following instructions:

- ❖ Copy of Board / University Certificate for Candidate's Name, Mother's Name, Father's Name and Date of Birth
- Type of Identification—Bank A/c passbook with photograph /Passport Number/ Ration Card/ Aadhaar Card Number/ Voter ID Card Number/ Other Govt ID
- Qualifying Degree Certificate or last semester marks sheet
- ❖ Your Mailing Address as well as Permanent Address with Pin Code
- **❖ Four cities** for Centres of your choice
- Category Certificate, if applicable
- Undertaking / Result Awaited Certificate, if applicable
- ❖ Economically Weaker Section (EWS) Certificate, if applicable
- SC, ST, OBC (NCL) Certificate, if applicable
- ❖ Person with Disability (PwD) Certificate & UDID, if applicable
- e-mail address and Mobile Number of candidates
- ❖ Scanned images in **JPG format only**

Candidate's Photograph	File size must be between 10 kb to 200 kb.
Candidate's Signature in running hand	File size must be between 04 kb to 30 kb .

5.2. Instructions for filling Online Application Form

- 5.2.1. Candidates have to apply "Online" only for NIFT Entrance Examination 2025 by accessing the website: https://exams.nta.ac.in/NIFT/ (*The Application other than online mode would not be accepted in any case*).
- 5.2.2. If a candidate submits more than one Application Form for the **same course**, all his/her Application Forms shall summarily be rejected.
- 5.2.3. Replica of Application Form is given at **Annexure-XIII.**
- 5.2.4. Information Bulletin and Replica of Application Form given there in may be downloaded and read carefully by the candidate to be sure about his/her eligibility and acquaint with requirements for submission of Online Application Form.
- 5.2.5. Whether they fulfil the eligibility conditions for the Exam as prescribed.

- 5.2.6. In order to avoid correction in the particulars at a later stage, the candidate should exercise utmost caution while filling up the details in the Application Form.
- 5.2.7. Following Steps may be followed to Apply Online:
- **Step-1: Register** for Online Form submission using your own Email ID and Mobile No. and note down system generated Application Number.
- Step-2: Complete the Online Application Form and note down the system generated Application Number. Upload scanned images of (i) Candidate's Photograph (in JPG file size: 10 kb 200kb), (ii) Candidate's Signature (in JPG file size: 4kb 30kb), (iii) Duly verified Result Awaited Attestation Form (in PDF file size: 50kb 500kb), (iv) Category Certificate, if applicable (SC/ST/OBC/EWS etc.) (in PDF file size: 50kb 300kb) and (v) PwD/UDID Certificate, if applicable (in PDF file size: 50kb-300kb).
- **Step-3:** Pay prescribed fee **through Net Banking/ Debit Card /Credit Card/ UPI** and keep proof of fee paid for future reference.

All the 3 Steps can be completed at one go or each step completed at a time, saved, and the next completed later.

After the submission of Online Application Form (i.e. successful completion of **Step-3**), Confirmation Page of the Application Form, should be downloaded and a printout of the same may be retained for future reference. The Confirmation Page of the online Application Form could be generated **only after successful payment by the Candidate.**

In case the Confirmation Page is not generated after payment of Prescribed Fee, then the candidate should approach the concerned Bank/Payment Gateway Integrator (in the helpline number and email given in **Annexure-I** of the Information Bulletin/ Prospectus), for ensuring the successful payment.

In spite of above, if successful transaction is not reflected on the Portal, it means transaction is not complete and candidate may pay second time and ensure OK status.

However, any duplicate payment received from the candidate by NTA in course of said transactions will be refunded (in the same payment mode through which the duplicate payment is received), after fee reconciliation by NTA.

Notes:

- i. The final submission of Online Application Form will remain incomplete if Step 2 and Step-3 are not completed, such Application Forms will stand rejected and no correspondence on this account will be entertained.
- ii. No request for refund of fee once remitted by the candidate will be entertained.
- iii. The entire application process of NIFT Entrance Examination 2025 is online, including uploading of scanned images, Payment of Fees and Printing of Confirmation page. Therefore, candidates are not required to send/submit any document(s) including Confirmation page to NTA through Post/Fax/By Hand/E-mail.
- iv. Candidates are advised to keep visiting the NTA's website regularly for the latest updates and to check their e-mails.
- v. The NTA / NIFT can make use of the data generated for the purpose of research and analysis.
- vi. All the candidates who have submitted the online Application and paid the Examination fee till last date will be allowed to appear in NIFT Entrance Examination 2025 and their admit cards will be uploaded on the website.
- vii. NTA verifies neither the information filled by the candidates in the Application Form nor any certificate of Category /Educational Qualification for deciding the eligibility of candidates.
- viii. The certificates of educational qualification and category (if applied under reserved category) will be verified by the institution concerned. The candidates are, therefore, advised to ensure their eligibility and the category (if applying under reserved category).
- ix. NTA / NIFT will, in no way, be responsible for any wrong/incorrect information furnished by the candidate(s) in his /her Online Application Form. The letter / e-mails/ WhatsApp Message/Public Grievance in this regard will not be entertained by the NTA.

5.3. Choice of Cities for Examination Centre

- 5.3.1 List of Cities for Examination Centres for NIFT Entrance Examination 2025 are given at Annexure-III. It is mandatory for candidates to select four cities of their choice while filling Online Application Form. {Annexure III}.
- 5.3.2 Effort will be made to allot a Centre of Examination to a candidate in a city of his/her Choice. However, due to logistic and administrative reasons, exam centre may be allotted to him / her in a different city of nearby area.
- The City for Examination Centre once chosen and allotted cannot be changed (after the closing of the correction window) and any request in this regard will not be entertained.

5.4. Procedure for Filling Application Form

PART I: REGISTRATION PAGE

Fill in the basic information and note down the system generated Application No.

- (i) Candidate's Name/ Mother's Name/ Father's Name: Provide Candidate's Name, Mother's Name, and Father's Name as given in the Secondary School Examination or equivalent Board/University Certificate in capital letters. No prefix in the name of the candidate is allowed
- (ii) Date of Birth: dd/mm/yyyy Provide Candidate's date of birth as recorded in Secondary School Examination or equivalent Board/University Certificate.
- (iii) Mobile Number and e-mail Address:

Candidates must provide own Mobile Number and e-mail address,

Note: Only one e-mail address and one Mobile Number are valid for one application

PART II: FILL IN THE COMPLETE APPLICATION FORM

Fill in the complete Application

- 1. The application particulars entered can be edited before final submission of the Application Form.
- 2. Once finally submitted, particulars in certain specific fields may be changed only during correction window. After that no communication in this regard would be entertained.
- 3. All the steps for submission of Online Application Form, Uploading of Candidate's photograph, Candidate's signature, Documents (if applicable), Payment of fee and Printing of Confirmation Page can also be done separately.
- 4. Facility of submission of Online Application Form, uploading of photograph, signatures, payment of fee and printing of the Confirmation Page will be deactivated as per schedule for submission of Application Form. Hence, candidates are required to complete the process within the prescribed schedule.
- 5. Candidates are not required to send/submit hard copy of Confirmation page to NTA office. However, the candidates are advised to retain the hard copy of the Confirmation Page, and proof of fee submitted for future need.
- 6. Registration will be treated as complete only if the fee has been transacted successfully, else the form will be cancelled.
- 7. Other Backward Classes (OBC)-Non-Creamy Layer is as per the central list of Other Backward Classes available on National Commission for Backward Classes (NCBC), Government of India website (www.ncbc.nic.in). Thus, the candidates falling in this list may mention OBC in the Category Column. State list OBC Candidates who are not in OBC-NCL (Central List) may choose General (EWS) based on the EWS certificate in case they fulfil the prescribed requirements in this regard. (Annexure-XI)
- 8. Gender -Provide Candidate's gender as recorded in the Type of Identification viz. Bank A/c Number/ Passport Number/ Ration Card/ Other Govt ID.

- 9. Provide complete postal address with PIN Code (Mailing Address as well as Permanent Address) for further correspondence. The PIN code of Correspondence Address should be given in the space provided for this purpose.
- 10. Choice of Cities for Examination Centres: The candidate should select any four cities of their choice for examination of NIFT Entrance Examination 2025 given at Annexure-III. Choice of cities will be limited to the State of Permanent & Present Address of the Candidate.
- 11. NIFT Entrance Examination 2025 Programmes: The candidate should select the programme / course to be applied for NIFT Entrance Examination 2025 as per the details given at Annexure-II and NIFT Prospectus- 2025

Notes:

- a. The NTA shall not be responsible for any delay/loss in postal transit or for an incorrect Correspondence address given by the Applicant in the Application Form. Therefore, the candidate must ensure that he/she mentions his/her complete correspondence address, including pin code, in his/her Online Application Form.
- b. The Candidate must ensure that the e-mail address and Mobile Number provided in the Online Application Form are their own (which cannot be changed later) as communication may be sent by NTA through e-mail or SMS.
- c. The Candidate should not give the postal address, Mobile Number or e-mail ID of the Coaching Centre in the Online Application Form.
- d. Under no circumstances the choice of cities for the Test Centre filled in the Application Form be changed by the NTA

PART III: Uploading of scanned images

- (i) Candidate's Photograph: to be uploaded
 - The photograph should not be with cap or goggles. Photograph should cover 80% face (without mask) visible including ears against white background.
 - Spectacles are allowed if being used regularly.
 - Polaroid and Computer-generated photos are not acceptable.
 - Applications not complying with these instructions or with unclear photographs are liable to be rejected.
 - Candidates may please note that if it is found that photograph uploaded is fabricated i.e. de-shaped or seems to be hand-made or computer made, the form of the candidate will be rejected and the same would be considered as using unfair means and the candidate would be dealt with accordingly.
 - Applications without photographs shall be rejected. The photograph need not be attested. Candidates are advised to take 6 to 8 passport size-colored photographs with a white background.

Note: Passport size photograph is to be used for uploading on Online Application Form and for pasting on Attendance Sheet at the Examination Centre.

• The candidate should scan his/her passport size photograph for uploading. File size must be between 10 kb to 200 kb (in JPG Format only).

(ii) Candidate's Signature: to be uploaded

- The candidates are required to upload the full signature in running hand writing in the appropriate box given in the Online Application Form. Writing full name in the Box in Capital letters would not be accepted as signature and the Application Form would be rejected. Further, unsigned Online Application Forms will also be rejected.
- The candidate should put his full signature on white paper with Blue/Black Ink pen and scan for uploading.
- File size must be between **04 kb to 30 kb** (in JPG Format only).

(iii) Result Awaited Attestation Form/ Undertaking: to be uploaded (if applicable)

- File size must be between **50 kb to 500 kb** (in PDF Format only).
- (iv) Category Certificate: to be uploaded (if applicable)
- File size must be between **50 kb to 300 kb** (in PDF Format only).
- (v) PwD Certificate and UDID Card: to be uploaded (if applicable)
- File size must be between 50 kb to 300 kb (in PDF Format only).

Note: Candidate must ensure that the uploaded images are clear and proper.

Check List for filling the Online Application Form

The candidates are advised to ensure the following points before submitting the Online Application Forms:

- (i) Whether they fulfill the eligibility conditions for the Test as prescribed under the heading 'Conditions of Eligibility 'and 'Age Limit'.
- (ii) That they have selected their **category** viz Open/Open-EWS/OBC (Non-Creamy Layer)/SC/ST/PwD.
- (iii) That they have filled their Programmes / Course and City of examination and code in the relevant column correctly.
- (iv) That the Person with Disability (PwD) candidate has filled in the relevant column in the Online Application Form. Only PwD candidates have to fill this column, and the others have to leave it blank.
- (v) Whether they have kept a Printout of Application Form (Confirmation Page) for their own record

5.5. Important Points to Note:

- 5.5.1 The Candidates should fill their complete postal address with PIN Code for further correspondence.
- 5.5.2 The Candidate must ensure that e-mail address and Mobile Number provided in the Online Application Form is his/her own (which cannot be changed later) as communication would be sent by NTA through e-mail or SMS.
- 5.5.3 The Candidate should not give the postal address, Mobile Number or e-mail ID of Coaching Centre in the Online Application Form. In order to appear in NIFT Entrance Examination 2025, the candidates are required to apply 'online'. The Application Form other than online mode shall not be accepted. No change will be accepted through offline mode i.e. through fax/application including e-mail etc.
- 5.5.4 Online Application Form cannot be withdrawn once it is submitted successfully.
- 5.5.5 Application Form of candidates who do not fulfil the eligibility criteria shall be rejected.
- 5.5.6 In case a candidate is found providing incorrect information or the identity is proved to be false at any time in the future, the candidate shall face penal action as per the law.
- 5.5.7 The Candidates are not required to send/submit the confirmation page of Online Application Form to the NTA. However, he/she is advised to retain the following documents with them as reference for future correspondence:
 - Print outs of the Confirmation Page of Online Application Form.
 - Proof of fee paid
 - Photographs (same as uploaded on the Online Application Form)-6 to
 8 passport size photographs need to be kept aside.

- 5.5.7.1 The name on the photo identification must match with the name as shown on the Admit Card. If the name has been changed due to events such as marriage, the candidate must show the relevant document at the time of exam.

 Marriage Certificate /Divorce/ Decree/ Legal Name Change Document/ Gazette Notification.
- 5.5.8 In case any exam is held in multiple shifts, NTA may follow the process of normalization of the two test forms as per policy.
- 5.5.9 Provision of Reservation for candidates belonging to EWS/OBC/SC/ST/PwD will be as per GoI instructions issued from time to time and as per the NIFT Admissions Guidelines.
- 5.5.10 The Aadhaar number is only one of the types of identification and is not mandatory. Candidates may also enter Passport number, Ration Card number, Bank Account number or any other valid Government identity number.
- 5.5.11 A candidate can filling only one application except B.F.Tech. and B.Des. OR M.F.M and M.Des. Programmes. Multiple applications by the same candidate are liable to be rejected.
- 5.5.12 Candidates who are applying for B.F.Tech. programme can also apply for the B. Design programme as per the eligibility of B.F. Tech. programme. This will not be applicable for the NIFT Lateral Entry Admission (NLEA).
- 5.5.13 Candidate who is applying for M.F.M programme can also apply for the M.Des programme as per the eligibility.

CHAPTER 6: CHOICE OF CITIES

The Cities where the NIFTEE 2025 will be conducted are given in Annexure-III. While applying, candidates have to select any four cities of their choice. Efforts will be made to allot the city of examination to the candidates in order of choice opted by them in their online Application Form. However, due to administrative/logistic reasons, a different city can be allotted.

In case, there are very few candidates from a City, the NTA reserves the right to merge one, two, or more cities.

The decision of the NTA regarding the allotment of the City/Centre shall be final. No further correspondence or request shall be entertained in such a case.

While filling up the Online Application Form, candidates should select **four Convenient Cities from Annexure-III** as their Choice of Cities for the exam Centre in order of their priority.

For convenience, the candidates may select their own city or neighbouring cities in their State of Residence only and not for far away cities in other States. NTA will not be responsible for any inconvenience due to the incorrect selection of cities by the candidates.

In case, the number of candidates opting for a city as a Centre with a regional language is less than a certain minimum, candidates may be allotted a Centre in another city irrespective of the city opted by the candidates for appearing in the examination.

Though every effort will be made to allot a Centre in one of the cities selected by the candidate, the NTA reserves the right to allot a Centre in a city other than the candidate's choice.

Allotment of Centres will be done mostly in one of the preferred cities of the candidates and there will be no human intervention.

Note: All efforts will be made by NTA to consider the comfort and convenience of candidates, including PwD Candidates while allotting Centres.

CHAPTER 7: ADMIT CARD, INSTRUCTIONS AND PROHIBITED MATERIALS

7.1 Admit Card for the Examinations

- 7.1.1 The Admit Card will be issued provisionally to the candidates, subject to their satisfying the eligibility conditions.
- 7.1.2 The candidate must download the Admit Card from the NTA website and appear for the Examination at the given Centre on Date, timing and Examination as indicated in their Admit Card.
- 7.1.3 No candidate will be allowed to appear at the Examination Centre, on Date and timing other than that allotted to them in their Admit Card.
- 7.1.4 In case candidates are unable to download Admit Cards from the website, they may approach the Help Line between 09:30 am and 5:30 pm or write to NTA at nift@nta.ac.in
- 7.1.5 The candidates are advised to read the instructions on the Admit Card carefully and follow them during the conduct of the Examination.
- 7.1.6 In case of any discrepancy in the particulars of the candidate or his / her photograph and signatures shown in the Admit Card and Confirmation Page, the candidate may immediately approach the Helpline between 09:30 am and 5:30 pm. In such cases, candidates would appear in the Examination with the already downloaded Admit Card. However, NTA will take necessary action to make corrections in the record later.

Notes:

- a. Candidate may please note that Admit Cards will not be sent by post.
- b. Under no circumstance, a duplicate Admit Card for **NIFT Entrance Examination 2025** will be issued at the Examination Centres.
- c. Candidate must not mutilate the Admit Card or change any entry made therein.
- d. Candidates are advised to preserve their Admit Cards in good condition for future reference.
- e. No Admit Card shall be issued to the candidates whose Applications are found to be incomplete for any reasons (including indistinct/doubtful photographs/unsigned Applications) or who do not fulfill the eligibility criteria for the examination.
- f. Issue of Admit Cards, however, shall not necessarily mean acceptance of eligibility which shall be further scrutinized at subsequent stages of admission process.

7.2 Important Instructions for Candidates

Candidates are advised to go through instruction printed on Admit Card carefully before going for the Examination and follow them strictly

- 7.2.1 The candidates are advised to read the instructions on the Admit Card carefully and follow them strictly.
- 7.2.2 Candidates MUST bring the following documents on the day of Examination at the test centre. Candidates who do not bring these will not be allowed to appear in the Examination.
 - 7.2.2.1 Print copy of Admit Card downloaded from NTA website.
 - 7.2.2.2 One passport size photograph (same as uploaded on the Online Application Form) for pasting on the specific space in the attendance sheet at the Centre during the Examination.
 - 7.2.2.3 Any one of the authorized Govt. photo IDs (must be original, valid and non-expired), viz. School Identity Card/ PAN card/ Driving License/ Voter ID/Passport/ Aadhar Card (With photograph)/ Aadhar Enrolment No/ Ration Card
 - 7.2.2.4 PwD certificate / UDID issued by the Competent Authority, if claiming the relaxation under PwD category.

If the name has been changed due to events such as marriage, candidate must show the relevant document at the time of exam. Marriage Certificate /Divorce/Decree/Legal Name Change Document.

- 7.2.3 Candidates should not be in possession of any material listed in the list of prohibited material.
- 7.2.4 Candidates are not allowed to carry any baggage inside the Examination Centre. NTA will not be responsible for any belongings stolen or lost at the premises.
- 7.2.5 The candidates shall report at the Examination Centre at the time mentioned on the Admit Card to avoid crowding at the Examination Centre.
- 7.2.6 Candidates must reach the test centres on or before the reporting time. Entry of the candidates into centre shall be stopped 60 mins before the start of the Examination.
- 7.2.7 Candidates may note that late entry to the Examination premises is not permitted under any circumstances. NTA shall not be responsible for any delayed arrival of the candidate in reaching the centre due to any reason. Candidates are advised to familiarize themselves with the location of the test centre and plan travel time accordingly.

- 7.2.8 Biometric information of all the candidates shall be captured. Identity checks will be made upon arrival at the test centre to ensure that there are no unauthorized candidates appearing for the test. Candidates are required to cooperate with the security personnel for security checks.
- 7.2.9 The candidate must show, on demand, the Admit Card for entry in the Examination room / hall. A candidate who does not possess the valid Admit Card shall not be allowed to enter the Examination Centre.
- 7.2.10 Candidates should take their seat immediately after opening the Examination Hall on their allotted seat. If not, they are likely to miss some of the general instructions to be announced in the Examination Rooms/ Halls. NTA shall not be responsible for any delay.
- 7.2.11 Any candidate found to have changed room/ hall or the seat on his/her own other than allocated would be considered as a case of unfair means and the candidature shall be cancelled and no plea would be accepted.
- 7.2.12 The candidate must sign and paste the photograph on the Attendance Sheet at the appropriate place.
- 7.2.13 The candidate should ensure that the question paper available on the computer is as per the opted Examination indicated in the Admit Card. In case, the subject of the question paper is other than the opted Examination, the same may be brought to the notice of the Invigilator concerned.
- 7.2.14 All calculations/writing work are to be done only in the rough sheet provided at the centre in the Examination Room/Hall and on completion of the test candidates must hand over the rough sheets to the invigilator on duty in the Room/Hall.
- 7.2.15 No candidate, without the special permission of the Centre Superintendent or the Invigilator concerned, will leave his/her seat or Examination Room/Hall until the full duration of the paper is over. Candidates must follow the instructions strictly as instructed by the Centre Superintendent/Invigilators.
- 7.2.16 Please note that only registered candidates will be allowed at the Examination Centre. Friends or relatives accompanying the candidates shall not be allowed entry into the test centre under any circumstances and will not be allowed to contact the candidate while the Examination process is going on.
- 7.2.17 Candidate shall appear at their own cost at the Centre on Date and time as indicated on their Admit Card issued by the NTA. No TA, DA or any accommodation facility will be admissible for appearing in NIFT Entrance Examination 2025 examination.

- 7.2.18 The candidates are to be governed by the Rules and Regulations/Instruction of the NTA regarding their conduct in the Examination Hall. All cases of unfair means will be dealt with as per rules.
- 7.2.19 Applications for candidates submitting false and fabricated information will be rejected and such candidates will be further debarred from appearing in Examinations conducted by NTA.
- 7.2.20 NTA reserves the right to withdraw permission, granted inadvertently if any, to any candidate who is not eligible to appear in the NIFT Entrance Examination 2025 even though the Admit Card had been issued by the NTA.
- 7.2.21 In case of any ambiguity in interpretation of any of the instructions/ terms/ rules/ criteria regarding determination of Eligibility/ Conduct of Examination/ Registration of Candidates/ Information contained therein, the interpretation of the NIFT /NTA shall be final and binding.

7.3 Prohibited Materials

Candidates are not allowed to carry any textual material, Calculators, Docu Pen, Slide Rules, Log Tables and Electronic Watches with facilities of calculator, printed or written material, bits of papers, mobile phone, Blue-tooth devices, pager or any other electronic gadget/device etc.

- The candidates are prohibited to bring any kind of electronic gadgets/device in the Examination room/hall.
- If any candidate is in possession of any of the above item, his/ her candidature will be treated as unfair means and lead to cancellation of the current Examination and also debar the candidate for future Examination(s) & the material will be seized.
- Smoking, chewing gutka, spitting etc. in the Examination Room/Hall is strictly prohibited.
- Instrument/Geometry/Pencil box, Handbag, Purse or Any kind of Paper/Stationery, Eatables /
 Snacks and Tea / Coffee / Cold drinks / Water (loose or packed), Mobile Phone / Earphone /
 Microphone / Pager / Calculator/ Camera /Tape Recorder, any metallic item or electronic gadgets etc. are NOT allowed in the Examination Room/Hall.
- Only candidates who are appearing for CAT Exam (2nd shift) will be permitted to carry their Colouring and drawing material in a transparent pencil box. For CAT a physical Question Booklet with space for responses will be provided at the Centre.

Note: Diabetic students will be allowed to carry eatables like sugar tablets / fruits (like banana / apple / orange) and transparent water bottle to the Examination Hall. However, they will not be allowed to carry packed foods like chocolate/ candy/sandwich etc.

CHAPTER 8: UNFAIR MEANS PRACTICES

8.1 Unfair Means Practices and Breach of Examination Rules

Definition: Unfair Means practices refer to any activity or action that gives a candidate an unfair advantage over others during an examination. As per the **Public Examination (Prevention of Unfair Means Act, 2024)**, the following actions are considered Unfair Means practices:

- a) Possession of Prohibited Items: Being in possession of any prohibited item or article that can be used for unfair practices. This includes, but is not limited to, stationery items, communication devices, accessories, eatables, ornaments, or any material (whether relevant or not) related to the examination.
- b) **Impersonation**: Engaging someone to write the examination on the candidate's behalf (either physical or virtual impersonation) or preparing material to aid copying during the examination.
- c) **Wrong Examination Centre**: Attempting to write the examination at a centre other than the one allotted to the candidate.
- d) **Violation of Examination Rules**: Disregarding any examination rules or directives issued by NTA/NIFT in relation to the NIFT Entrance Examination 2025.
- e) **Assisting Malpractices**: Helping other candidates to engage in malpractices, or giving/receiving assistance in any form, directly or indirectly, or attempting to do so.
- f) **Unauthorized Communication**: Attempting to contact or communicate with any person other than examination staff during the examination, whether physically or through any electronic means.
- g) **Threatening Officials or Candidates**: Threatening any examination official or other candidates connected with the conduct of the examination.
- h) **Use of Undesirable Methods**: Using or attempting to use any unauthorized or illegal methods to influence the examination.
- i) **Manipulation of Examination Documents**: Fabricating or manipulating any official documents related to the examination, such as Confirmation Page, Application Form, Admit Cards, Score Card, Rank Letters, Self-Declaration forms, etc.
- j) Forceful Entry or Exit: Forcibly entering or exiting the examination centre or hall.
- k) **Use of Electronic Devices**: Using or attempting to use any electronic device after entering the examination centre, which is prohibited under examination guidelines.

- Affixing Morphed Documents: Affixing or uploading false, altered, or morphed photographs or signatures on the application form, admit card, or any related documents.
- m) **Disrupting Examination Process**: Creating obstacles or disturbances that interfere with the smooth and fair conduct of the examination.
- n) **Misuse of Scribe or Compensatory Time**: Availing of a scribe and/or compensatory time without fulfilling the required criteria and proper documentation justifying such a request.
- Other Malpractices: Engaging in any other malpractices, whether explicitly listed here or determined by NTA, that fall under Unfair Means as per the Public Examination (Prevention of Unfair Means Act, 2024).

8.2 Punishment for Unfair Means Practices

As per the **Public Examination** (**Prevention of Unfair Means Act, 2024**), if a candidate is found to have engaged in any of the above-mentioned practices during, before, or after the examination, they shall be treated as having committed an **Unfair Means** (**UFM**) **offense** and will be subject to the following penalties:

- **Debarment**: The candidate shall be debarred from appearing in future public examinations for a period of **3 years**.
- **Criminal Action**: The candidate shall be liable for **criminal action** in accordance with the provisions of the law.
- Other Disciplinary Actions: Any additional action deemed appropriate by the examination authorities, in line with the severity of the offense, may also be taken, including cancellation of examination results or other administrative actions.

These provisions aim to ensure the integrity and transparency of the examination process and provide a fair environment for all candidates, as per the regulations outlined in the **Public Examination (Prevention of Unfair Means Act, 2024)**

Disclaimer- The decision of NTA shall be final and binding for declaration of any person / candidate guilty of foregoing or such offence as shall be classified as Unfair Means Case (UMC).

CHAPTER-9: PROCEDURE OF DECLARATION OF RESULT

9.1 Display of Recorded Responses

The NTA will display the Recorded Responses and Question Paper attempted by the candidates on the NTA website https://nift.nta.ac.in/ prior to declaration of result. The recorded responses are likely to be displayed for two to three days.

A Public Notice in this regard informing the date/s when the window will open will be hosted on the NTA website.

9.2 Display of Provisional Answer Key for Challenges

The NTA will display the Provisional Answer Key of the questions on the NTA website https://exams.nta.ac.in/NIFT/ to provide an opportunity to the candidates to challenge the Provisional Answer Key. The Answer Keys are likely to be displayed for two to three days.

The Candidates will be given an opportunity to make a challenge online against the Provisional Answer Key, on payment of ₹ 200/- per challenged question, as a non-refundable processing fee.

The NTA decision on the challenges shall be final and the result will be declared on the basis of final answer keys.

9.3 Procedure and Criteria for Declaration of Result

Negative marking for wrong answers, wherever required, shall be applicable as per programme wise scheme of Exam.

If a question for any reason is found to be wrong, the benefit of marks will be given to only those candidates who attempted the question. On examining the challenges by the subject experts, if it is found that along with the original answer key one more option(s) is correct, then marks will be awarded to all those candidates who have attempted any one of the correct options.

No grievances/ representation with regard to Answer Key(s) after declaration of result will be entertained.

Key Challenge procedure- Only paid challenges made during stipulated time through key challenge link will be considered. Challenges without justification/evidence and those filed on any other medium other than the prescribed link will not be considered.

9.4 Method of resolving Ties for NIFTEE

- a) In case of equal scores of two candidates, the marks obtained by the candidates in tests with higher weightages will be compared to break the tie.
- b) For example, for B. Des. candidates if two candidates have equal scores, marks obtained in CAT will be compared. If marks in CAT are also same then marks obtained in GAT will be taken.
- c) If a tie exists after this also marks obtained subject-wise in the following order will be considered Communication Ability, English Comprehension, Quantitative Ability, Analytical Ability General Knowledge and Current Affairs.

CHAPTER-10: General/ Miscellaneous Provisions

10.1Procedure for appearing in GAT-Computer Based Test (CBT)

Please read the detailed procedures for Computer Based Test (CBT) - GAT provided at Annexure-XII.

10.1.1 Procedure for appearing in CAT- Paper Based Test (PBT)

This test is administered for both UG and PG Design Programmes to judge the intuitive ability, power of observation in concept development and design ability of the candidate. An important aspect of the test is the creative and innovative use of Colour and illustration skills. Candidates who try to disclose their identity by writing any personal details including details/logo of coaching centre etc. or place any identification mark on the answer sheet shall be 'DISQUALIFIED' and the result of these candidates shall not be declared.

10.1.2 Caution Notice and Non-Disclosure Agreement

10.1.2.1 Caution Notice

- 10.1.2.2 Candidates are advised to refer to website(s) https://exams.nta.ac.in/NIFT/ / www.nift.ac.in for authentic information and periodic updates about NIFT Entrance Examination for Admissions-2025.
- 10.1.2.3 Candidates are advised not to be allured by various claims of any party or person or institute for qualifying NIFT Entrance Examination 2025 securing seat.
- 10.1.2.4 Candidates are advised to bring any such information to the notice to NTA by e-mail on nift@nta.ac.in.

10.1.3 Non-Disclosure Agreement (NDA)

- 10.1.3.1 **NIFT Entrance Examination-2025** is a proprietary Examination and is conducted by NTA. The contents of this exam are confidential, proprietary and are owned by NTA/ NIFT and explicitly prohibits the candidate from publishing, reproducing or transmitting any or some contents of this test, in whole or in part, in any form or by any means, verbal or written, electronic or mechanical or through Hangouts, Blogs etc. using either one's own account or proxy account(s), for any purpose.
- 10.1.3.2 By registering for the **NIFT Entrance Examination-2025**, candidates are covered by Non-Disclosure Agreement (NDA). As per NDA, candidates can not disclose any question or contents of question paper in part or otherwise with any person or party or website or such other media/publication. Any act in breach of the NDA shall be liable for penal action as per law. Kindly note that this is a punishable offence and shall lead to cancellation of candidature.
- 10.1.3.3. Violation of any act or breach of the same shall be liable for penal action and cancellation of the candidature at the bare threshold.

CHAPTER 11: Correspondence with NTA

11.1Correspondence with NTA

All the correspondence should be addressed by e-mail to NTA on nift@nta.ac.in. The email query shall be addressed only if it is not anonymous and contains the name, Registration/Application No, postal address and contact number of the sender. An email containing vague or general queries and other queries as contained in the Information Bulletin shall not be entertained. Queries shall not be entertained by the person claiming to be representatives, associates or officiates of the applicant candidate. The following information shall not be revealed by phone or email:

- a. Internal documentation/ status.
- b. Internal decision-making process of NTA. Any claim/ counter claim thereof.
- c. Dates & venue of internal meetings or name of the staff/officers dealing with it.
- d. Any information which in the opinion of NTA cannot be revealed.

11.2NTA Weeding Out Rules

The record of **NIFT Entrance Examination-2025** will be preserved up to 90 days from the date of declaration of result.

11.3 Legal Jurisdiction

All disputes pertaining to the conduct of **NIFT Entrance Examination-2025** including results shall fall within the **jurisdiction of Delhi/New Delhi** only. Further, any legal question arising out of the Examination shall be entertained only when raised within 30 days of the declaration of result.

The Director (Administration) of the NTA shall be the official by whose designation the NTA may sue or be sued.

11.4RTI

Information uploaded on the website shall not be provided to the candidate or any other person under the R.T.I. Act, 2005. The information uploaded on the website shall remain for a specific period only. Therefore, the candidates are advised to download the uploaded information and keep with them for future. In the course of examination or in midway of process, nor any application under the Right to Information Act, 2005 shall be entertained nor information will be provided.

ANNEXURE-I: PAYMENT OF EXAM FEE - PROCEDURE/ MODE / SERVICE PROVIDER(S), SERVICES CHARGES AND HELPDESK

After completing Step-2 of Online Application Form, candidates may remit the examination fee (Step-3) by choosing the following options:

Online Mode i.e. Debit/ Credit Card/ UPI or internet banking through any of the payment gateway of IDBI Bank:

- Check the validity of the Debit/Credit Card and keep it ready with you while logging on to website for submitting application form. Candidate should enter the information asked for and make payment through Debit/ Credit Card.
- Through Net Banking, check the balance in your account and keep all credentials ready with you while logging on to the website to submit application form. Candidate should Login with his/her credentials of net banking and make payment through Net Banking.

Please select any Mode of Payment/ Service Provider (Service & other charges as applicable per transaction to be paid by the candidate to the concerned Bank/ Payment Gateway Integrator): -

Payment Modes, Charges and Helpline No-

HDFC Bank Ltd

S. No	Mode of Payment	HDFC BANK	
1	Net Banking	HDFC	NIL Charge
1	Net Danking	Other Banks	NIL Charge
2	Debit Cards	HDFC or Other Banks	Transaction up to Rs 2000/- Transaction above Rs 2000/-
3	Credit Cards	Domestic International	Nil Charge Nil Charge
4	Unified Payment Interface (UPI)	Nil Charge	

If Paying through HDFC Bank:

Level	Name	Email ID	Contact Number
1	Ecom Support	Ecomsupport.delhi@hdfcbank.com	
2.	Pradeep Yadav	Pradeep.yadav10@hdfcbank.com	9625622301
3	Vikram Singh	Vikram.singh4@hdfcbank.com	9799810080

Note:

Incase, the fee payment status is not 'OK' the candidates are advised as following: -

S. No	Mode of Payment	STATE BA	STATE BANK OF INDIA	
1	Net Banking	SBI	P. 5.00 GGT	
	Titt Banking	Other Banks	Rs 5.00+GST	
2	Debit Cards	Nil		
3	Credit Cards	Domestic	0.80% + GST	

		International	3.50% of Fee+ GST (Minimum Rs 11/-)
4	Unified Payment Interface (UPI)	NIL Charge	

If Paying through State Bank of India (SBI):

Level	Name	Email	Contact
		ID	Number
1	Helpdesk3	sbi.05222@sbi.co.in	08026599990
2	Customer	agmcustomer.Ihodel@sbi.co.in	1800112211
	Care		
4	Through	UNHAPPY (add text)	8008202020
	SMS		

CANARA BANK

Sr. No	Mode of Payment	CANARA BANK		
1	Net Banking	Other Banks (Including Canara Bank)	Rs.13 + GST	
		HDFC, ICICI, SBI, AXIS	Rs.17 + GST	
2	Debit Cards	Visa/Master -	Transaction up to Rs.2000/- 0.40% + GST Transaction above Rs.2000/- 0.85% + GST	
		Rupay	NIL Charge	
3	Credit Cards	Domestic	1.10% + GST	
4	Unified Payment Interface (UPI)	NIL Charge		

If paying through Canara Bank:

Level	Name	Email ID
1	HelpDesk	pgsupport@billdesk.com; dssrosdel@canarabank.com;
		tmcodel@canarabank.com; cb0268@canarabank.com;
2	Complaint Management	pgsupport@billdesk.com dssrosdel@canarabank.com;
	Services	tmcodel@canarabank.com; cb0268@canarabank.com
3	Customer Care	pgsupport@billdesk.com dssrosdel@canarabank.com;
		tmcodel@canarabank.com; cb0268@canarabank.com
4	ThroughSMS	

IDBI Bank

	IDBI BANK			
Sr. N	Mode of Payment	DOMESTIC	INTERNATIONAL	
		SBI/HDFC - Rs.25.50	NA	
		AXIS -Rs. 10.50/-	NA	
1	Net Banking	KOTAK - Rs. 15/-	NA	
		OTHER BANKS - Rs	NA	
2	Dabit Canda	0.57% of the transaction value (<2000)	3% of the transaction value	
<i>L</i>	Debit Cards	1.31% of the transaction value (>2000)	3% of the transaction value	
3	Credit Cards	1.28% of the transaction value	3% of the transaction value	
4	Unified Payment Interface (UPI)	Nil	NA	

If paying through IDBI Bank:

Helpline no - 011-69297393/99

- (i) If the fee is paid through credit/ debit card and status is not OK, it means the transaction is cancelled. Therefore, such candidates have to pay the fee once again and ensure the OK fee status.
- (ii) For cancelled transactions, the amount will, automatically, be refunded by the concerned Bank to concerned credit/ debit card within 15 days of last date of submission of Application Form.

2. Helplines:

(a) Paying Through IDBI Bank:

S. No.	Name	Email ID	Contact Number
1	Helpdesk	customercare@idbi.co.in	18002094324
2	Helpdesk	customercare@idbi.co.in	1800221070

(b) NTA Helpdesk Contact details (incase the payment related issues are not resolved through the above-mentioned Helplines of the concerned Bank/ Payment Gateway Integrator):

Email: nift@nta.ac.in

Contact No (NTA) .: 011-40759000, 011- 69227700

Contact No. (NIFT) - 9310075593, 9310076577, 9310078175

2. Procedure to raise payment related Grievance:

After successful completion of Step-3, Confirmation Page of the Application Form, should be downloaded and a printout of the same may be retained for future reference. The Confirmation Page of the online Application Form could be generated **only after successful payment by the Candidate.**

In case the Confirmation Page is not generated after payment of prescribed Fee, then the candidate should approach the concerned Bank/ Payment Gateway integrator (in the helpline number and email given in **Annexure-I** of the Information Bulletin for ensuring the successful payment.

Inspite of above, if successful transaction is not reflected on the Portal, the candidate may contact NTA Helpline. If the payment issue is still not resolved, the candidate may pay second time.

However, any duplicate payment received from the candidate by NTA in course of said transactions will be refunded through the same payment mode through which the duplicate payment is received, after fee reconciliation by NTA.

Information to be provided by the Candidate while raising any payment related query/grievance through QRS /email / Helplines:

- a. Name of the Bank and / or payment Gateway.
- b. Date and time of the transaction
- C. Transaction Number
- d. Bank Reference Number
- e. Proof of transaction
- f. Screenshot from the payment portal (in case of payment failure).

ANNEXURE-II: NIFT ENTRANCE EXAMINATION – 2025

The Syllabus & Scheme of Examination are available in NIFT Prospectus for Admissions-2025, which is available at NIFT websites.

Programmes offered:

- 1. Bachelor of Design (B.Des) Programmes
 - Accessory Design
 - Fashion Design
 - * Fashion Communication
 - Fashion Interiors
 - Knitwear Design
 - Leather Design
 - Textile Design
- 2. Bachelor of Fashion Technology (Apparel Production) (B.F.Tech.) Programme
- 3. Master of Design (M.Des.)
- 4. Master of Fashion Management (M.F.M)
- 5. Master of Fashion Technology (M.F.Tech.)
- 6. Ph.D

National Testing Agency will not provide the copy of syllabus to individual candidates.

ANNEXURE-III: LIST OF EXAM CITIES FOR NIFT ENTRANCE EXAMINATION – 2025

S. No.	State	City
1	Andaman & Nicobar Islands	Port Blair
2	Andhra Pradesh	Kurnool
3	Andhra Pradesh	Vijayawada
4	Andhra Pradesh	Visakhapatnam
5	Andhra Pradesh	Rajahmundry
6	Andhra Pradesh	Tirupathi
7	Arunachal Pradesh	Naharlagun
8	Assam	Guwahati
9	Bihar	Muzaffarpur
10	Bihar	Patna
11	Chandigarh	Chandigarh/Mohali
12	Chhattisgarh	Raipur
13	Chhattisgarh	Jagdalpur
14	Dadra & Nagar Haveli	Silvassa
15	Delhi	Delhi NCR
16	Goa	Mapusa
17	Gujarat	Ahmedabad/ Gandhinagar
18	Gujarat	Rajkot
19	Gujarat	Surat
20	Gujarat	Anand
21	Gujarat	Gandhinagar
22	Gujarat	Mehsana
23	Haryana	Hisar
24	Haryana	Kurukshetra
25	Himachal Pradesh	Bilaspur Hp
26	Himachal Pradesh	Kangra
27	Jammu And Kashmir	Jammu
28	Jammu And Kashmir	Srinagar
29	Jharkhand	Dhanbad
30	Jharkhand	Ranchi
31	Karnataka	Bengaluru
32	Karnataka	Mysuru (Mysore)
33	Karnataka	Mangalore (Mangalore)
34	Kerala	Ernakulam
35	Kerala	Kannur
36	Kerala	Kozhikode
37	Kerala	Kollam
38	Kerala	Kottayam
39	Kerala	Thiruvananthapuram
40	Kerala	Thrissur
41	Ladakh	Leh / Kargil
42	Lakshadweep	Kavaratti
43	Madhya Pradesh	Bhopal
44	Madhya Pradesh	Jabalpur
45	Madhya Pradesh	Gwalior
46	Madhya Pradesh	Satna
47	Madhya Pradesh	Ujjain
48	Maharashtra	Mumbai / Thane
49	Maharashtra	Nagpur
50	Maharashtra	Pune

S. No.	State	City
51	Maharashtra	Chhatrapati Sambhaji Nagar
52	Maharashtra	Amravati
53	Maharashtra	Kolhapur
54	Maharashtra	Nanded
55	Manipur	Imphal
56	Meghalaya	Shillong
57	Mizoram	Aizawl
58	Nagaland	Kohima
59	Odisha	Berhampur-Ganjam
60	Odisha	Bhubaneswar
61	Puducherry	Pondicherry
62	Punjab	Ludhiana
63	Rajasthan	Jaipur
64	Rajasthan	Jodhpur
65	Rajasthan	Udaipur
66	Sikkim	Gangtok
67	Tamil Nadu	Chennai
68	Tamil Nadu	Coimbatore
69	Tamil Nadu	Madurai
70	Tamil Nadu	Salem
71	Tamil Nadu	Tiruchirappalli
72	Tamil Nadu	Vellore
73	Telangana	Hyderabad
74	Tripura	Agartala
75	Uttar Pradesh	Meerut
76	Uttar Pradesh	Muzaffarnagar
77	Uttar Pradesh	Kanpur
78	Uttar Pradesh	Lucknow
79	Uttar Pradesh	Varanasi
80	Uttarakhand	Dehradun
81	Uttarakhand	Haldwani
82	West Bengal	Kolkata

Note:

- 1. NTA reserves the right to change any of the above-mentioned cities that may have been opted by any candidate in his/her online Application Form, at a later stage due to logistic reasons and may allot another city to him/her from his/her choices of cities, given in the online Application Form.
- 2. Choice of examination cities displayed to the candidates filled during the Online Application Form of NIFTEE 2025

ANNEXURE- IV: CERTIFICATE REGARDING PHYSICAL LIMITATION TO WRITE IN AN EXAMINATION

This is to		Ms	Dated	Affix Passport size Photograph of the candidate (same as uploaded on the Online Application Form) duly attested by the issuing authority
		_	llity (name of the Specified	
		in (percenta (in Figu	ge) of	(in
(Assessm	•	•	te of India. Extraordinary, Par Empowerment)	rt-II, Section 3
S. No.	Category	Type of Disability	Specified Disability	
1.	Physical Disability	Locomotor Disability Hearing Impairment Speech & Language Disability	a. Leprosy cured person, b. cerebral particles muscular dystrophy, e. acid attack a. deaf, b. hard of hearing Permanent disability arising out of laryngectomy or aphasia affecting one of speech and language due to organizates.	conditions such as or morecomponents
2.	Intellectual Disability		 a. specific learning disabilities/perc Dyslexia, Dysgraphia, Dyscalcu Developmental Aphasia) b.autism spectrum disorder 	
3.	Mental Behaviour		a. mental illness	
4.	Disability caused due to	i. Chronic Neurological Conditions	a.multiple sclerosisb.Parkinson's disease	
5.	Multiple Disabilities	ii. Blood disorder	a. Haemophilia, b. Thalassemia, c. Sick More than one of the above specified dideaf blindness	
	-	g to his/her disability. Chief	eName: Medical Officer/ Civil Sur	Signatur geon/ Medical
			intendent Government Health (

ANNEXURE-V: Letter of Undertaking for Using Own Scribe

Ι	, a candid	late with	(nai	me of the
disability) appearing for	or the	(name of	of the examination	n) bearing
Roll No	at	(name o	of the centre) in the	ne District
	,		(name of the S	tate). My
qualification is				
I do hereby state that _	(n	name of the scribe)	will provide the	service of
scribe/reader/lab assista	ant for the undersigned for	or taking the aforesa	id examination.	
I do hereby undertake th	nat his qualification is			
I further certify that the	e scribe whose photograp	h and particulars are	e mentioned below	V.
		60		
D)		(Signature of the	ne candidate with	Disability)
Place:				
Date:	8		Photograph Scribe	of
A	O- Y			
:10	Y			
			(Self- Attested Ph	notograph)
	Name of Scribe	ID of the Scribe	ID Number	

the said Act, i.e. persons having less than 40% disability and having difficulty in writing								
ca (V (n ca	ndidate), S/o /ill/PO/PS/District ature of disability/	t, we have examined Mr/Ms/Mof /D/o	a resid yrs, a person wi he has limitatio	ent of th n which hampers	his/her writing			
2. The above candidate uses aids and assistive device such as prosthetics &orthotics, hearing aid (name to be specified) which is/are essential for the candidate to appear at the examination with the assistance of scribe.								
3. This certificate is issued only for the purpose of appearing in written examinations conducted by examination agencies as well as academic institutions and is valid upto (it is valid for maximum period of six months or less as may be certified by the medical authority)								
			20	Signature of Me	dical Authority			
	(Signature &	(Signature & Name)	(Signature	(Signature &	(Signature &			
	Name)		& Name)	Name)	Name)			
	Orthopaedic/	Clinical	Neurologist	Occupational	Other Expert as			
	PMR specialist	Psychologist/Rehabilitation	(if	Therapist (if	nominated By			
		Psychologist/Psychiatrist/	available)	available)	the			
		Special Educator			Chairperson (if			
					any)			
	(Signature & Na	me)						
Chief Medical Officer/ Civil Surgeon/Chief District Medical OfficerChairperson								
5)							
Name	of Government H	lospital/Health						
Care (Centre with Seal							
Place	:							

Date:

ANNEXURE- VI: Certificate for person with specified disability covered under the definition of Section 2 (s) of the RPwD Act, 2016 but not covered under the definition of Section 2(r) of

ANNEXURE- VII: Letter of Undertaking by the person with specified disability covered under the definition of Section 2 (s) of the RPwD Act, 2016 but not covered under the definition of Section 2(r) of the said Act, i.e. persons having less than 40% disability and having difficulty in writing

1. I	,a candidate with	1	(nature	of disabilit	cy/condition)
appearing for the	(name	of the	examination)	bearing	Roll No.
	at		(name	of the ce	entre) in the
District	(1	name of th	e State). My ed	ducational	qualification
is					
				\\\\\\\\\\\\\\\\\\\\\\\\\\\\\\\\\\\\\\	
2 111 1 4	41 4	,	6.4 7	.11 . 1	1
	that				e the service
of the scribe for the un	dersigned for taking the af	foremention	ned examination	1.	
3. I do hereby und	ertake that his qualification	on is		. In case, s	subsequently
it is found that his quali	fication is not as declared b	by the unde	rsigned and is be	eyond my c	ualification.
I shall forfeit my right	to the post or certificate/di	iploma/deg	ree and claims i	elating the	reto.
	-		7		
		00	(Sign	nature of th	e candidate)
			, 0		•
		1 4	./ 1: :C	.1 1° 1	
	(counter signature	e by the par	ent/guardian, if	the candid	ate is minor)
ace:					
ite:					
• , ()					

ANNEXURE-VIII ATTESTATION FORM (For 'Result Awaited' Candidates only)

I certify that the information given by the candidate Shri/Smt./Kum						
has been verified by me with reference to records of the University / Institute / School.						
For UG Candidate under Result Awaited:						
It is further certified that the said candidate is presently pursuing						
mention the class (10+2)/course) since (mention date / month / year)/,and is eligible						
to appear under Result Awaited category as laid down in the eligibility criteria.						
For PG Candidate under Result Awaited:						
It is further certified that the said candidate is presently pursuing						
(mention the degree/course) and presently in/ (mention year / semester, e.g.						
4 th year/7 th semester) since (mention date / month / year)/,and is eligible to appear						
under Result Awaited category as laid down in the eligibility criteria.						
Signature of the Head of Dept./Institute						
Rubber stamp/seal						
Name:						
Designation:						
Rubber Stamp /Seal:						

ANNEXURE-IX: FORMAT OF OBC CERTIFICATE

FORM OF CERTIFICATE TO BE PRODUCED BY OTHER BACKWARD CLASSES APPLYING FOR APPOINTMENT TO POSTS/ ADMISSION TO CENTRAL EDUCATIONAL INSTITUTIONS, UNDERTHE GOVERNMENTOF INDIA

This	is to certify	that Shri/Smt./KmSon	/Daughter							
of Sh	ri/Smt	of Village/Town								
Distr		in the State/ Union Territory	belongs							
to the	o theCommunity which is recognized as a backward class under:									
(i)	ResolutionNo.1	2011/68/93-								
	BCCIdated10/09	9/93 published in the Gazette of India Extraordinary Part IS ection INo. 186 data and the Gazette of India Extraordinary Part IS e	ted13/09/93.							
(ii)	ResolutionNo.1	2011/9/94-								
	BCC dated 19/10/94 published in the Gazette of India Extra ordinary Part I Section IN o. 163 dated 20/10/94.									
(iii)	Resolution No.	12011/7/95-BCC dated 24/05/95 published in the Gazette of India E	xtraordinary							
	Part I Section I	No. 88 dated25/05/95.								
(iv)	ResolutionNo.1	2011/96/94-BCCdated9/03/96.								
(v)	ResolutionNo.1	2011/44/96-								
		96publishedintheGazetteofIndiaExtraordinaryPartISectionINo.210dated	111/12/96.							
(vi)		2011/13/97-BCCdated03/12/97.								
(vii)		2011/99/94-BCCdated11/12/97.								
(viii)		2011/68/98-BCCdated27/10/99.								
(ix)	ResolutionNo.1		10 - 11 - 10 0							
		99publishedintheGazetteofIndiaExtraordinaryPartISectionINo.270dated	106/12/99.							
(x)	ResolutionNo.1		104/04/00							
		4/2000publishedintheGazetteofIndiaExtraordinaryPartISectionINo.71da	ted04/04/20							
	00.	2011/44/00								
(xi)	ResolutionNo.1		1-4- 101/00/0							
	000.	9/2000publishedintheGazetteofIndiaExtraordinaryPartISectionINo.210d	ated21/09/2							
(xii)		2015/9/2000-BCCdated06/09/2001.								
(xiii)		2011/1/2001-BCCdated19/06/2003.								
(xiv)		2011/4/2002-BCCdated13/01/2004.								
(xv)	٠/ ٢٠	o. 12011/9/2004-BCC dated 16/01/2006 published in the Gazett	te of India							
(XV)		Part I Section I No. 210dated16/01/2006.	.c of mala							
(xvi)		o. 12011/14/2004-BCC dated 12/03/2007 published in the Gazett	te of India							
		Part I Section I No. 67dated12/03/2007.	ie of maia							
(xvii)		2015/2/2007-BCCdated18/08/2010.								
(xviii)	ResolutionNo.1	2015/13/2010-BCCdated08/12/2011.								
Shri/S	Smt./Km	and/orhis/her family	ordinarily							
reside	e(s) in the	District/Division of the								
		State/Union Territory. This is also to certify that he/sh	ne does not							

belo	ng to the	persons/section	ns (Cı	reamy Layer)	ment	ioned in Col	lumn 3 o	f the Sc	hedule to the Govern	ıment
of	India,	Department	of	Personnel	&	Training	O.M.	No.	36012/22/93-Estt.(SCT)
date	d08/09/9	3whichismodif	iedvi	deOMNo.360)33/3/	/2004Estt.(R	Res.)date	d09/03/	2004, furthermodifie	dvid
eOM	INo.3603	33/3/2004-Estt.	(Res.)dated14/10/2	2008,	againfurther	modified	dvideO	MNo.36036/2/2013-	
	` /	ed30/5/2014ort	helate	estnotification	of th	ne Governme	ent of In	dia.		
Date	vd•									

District Magistrate / Deputy Commissioner /Any other Competent Authority Seal:

NOTE:

- (a) The term' Ordinarily resides' used here will have the same meaning as in Section 20 of the Representation of the People Act,1950.
- (b) The authorities competent to issue Caste Certificates are indicated below:
- (i) District Magistrate / Additional Magistrate / Collector / Deputy Commissioner / Additional Deputy Commissioner / Deputy Collector / Ist Class Stipendiary Magistrate / Sub-Divisional magistrate / Taluka Magistrate / Executive Magistrate / Extra Assistant Commissioner (not below the rank of 1st Class Stipendiary Magistrate).
- (ii) Chief Presidency Magistrate/ Additional Chief Presidency Magistrate/ Presidency Magistrate.
- 1. Revenue Officer not below the rank of Tehsildar' and
- 2. Sub-Divisional Officer of the area where the candidate and/ or his family resides.

ANNEXURE- X: FORMAT OF SC/ST CERTIFICATE

1. This i	s to certify that Shri/Sm	t.*/Kumari	*	
				Son/daughter*
of		0.0	'11 / ₄ •	
			village/town*	in District/District
				in District/Division*
•••••	of	the	State/Union	Territory*
		• • • • • • • • • • • • • • • • • • • •	C	to the
		•••••	Caste/Tribe* which is	recognized as a Scheduled
	uled Tribe* under:			
	ution (Scheduled Castes) Ord			
	ution (Scheduled Tribes) Ord			, , , , , , , , , , , , , , , , , , ,
	ution (Scheduled Castes) (Un			Y
*The Constit	ution (Scheduled Tribes) (Un	ion Territo	ories) Order, 1951	
{As amended	l by the Scheduled Castes and	l Schedule	d Tribes Lists (Modificat	ion Order) 1956, the Bombay
Reorgani	zation Act, 1960, the Punjab	Reorganiz	zation Act 1966, the Sta	te of Himachal Pradesh Act,
1970, the	North-Eastern Areas (Reorg	ganisation)	Act, 1971 and the Sche	eduled Castes and Scheduled
	rders (Amendment) Act, 1976		O Y	
	ution (Jammu & Kashmir) Sc			. 1050 1-1 1 4
	•	· ·		r, 1959, as amended by the
	d Castes and Scheduled Tribe ution (Dadra and Nagar Have			
	ution (Dadra and Nagar Have			
	ution (Pondicherry) Schedule			
	ution (Uttar Pradesh) Schedu			
	ution (Goa, Daman and Diu)	7		
	ution (Nagaland) Scheduled		· · · · · ·	
	ution (Sikkim) Scheduled Ca			
	ution (Sikkim) Scheduled Tri			
	ution (Jammu and Kashmir) S			
	ution (Scheduled Castes) Ord		,	
	ution (Scheduled Tribes) Ord	,		
	ution (Scheduled Tribes) Ord		,	
	ficate is issued on the basi			ulad Tribas Cartificata
	Shri/Smt*	s of the r	ocheduled Castes/Schedi	ned Thoes Certificate
	father/r	nother*	of Shri/Smt/Kumari	
X				Of
· · · · · · · · · · · · · · · · · · ·				
	town*		in	
, 111450	District/Division*			he State/UnionTerritory*
				which is recognized as a
Schedule				

Caste/Scheduled	Tribe* in	the	State/Unio	n Territory	y*	
				issued	by	the
				Dated		
3. Shri/Smt*/Kuma	ri*					and/or* his/her family ordinarily
reside(s) in vill	age/town*					6
			of		Dis	strict/Division* of the State/Union
Territory of						
						Signature
						Designation
						(With seal of Office)
Place :	• • • • • • •		Sta	ate		
Date :			Ur	nion Territ	tory	, , , , , , , , , , , , , , , , , , ,

NOTE: The term "Ordinarily resides" used here will have the same meaning as in Section 20 of the Representation of the Peoples Act, 1950.

AUTHORITIES EMPOWERED TO ISSUE SCHEDULED CASTE/SCHEDULED TRIBE CERTIFICATES

{G.I. Dept. of Per. & Trg. O.M. No. 3012//88-Estt. (SCT), (SRD III) dated 24.04.1990}

The under mentioned authorities have been empowered to issue Caste Certificates of verification:

- 1. District Magistrate/Additional District Magistrate/Collector/Deputy Commissioner/ Additional Deputy Commissioner/Deputy Collector/First class Stipendiary Magistrate/Sub Divisional Magistrate/Taluka Magistrate/Executive Magistrate/Extra Assistant Commissioner.
- 2. Chief Presidency Magistrate/Additional Chief Presidency Magistrate/Presidency Magistrate.
- 3. Revenue Officer not below the rank of Tehsildar
- 4. Sub-Divisional Officer of the area where the candidate and/or his/her family normally resides

^{*}Please delete the words which are not applicable.

ANNEXURE- XI: FORMAT OF EWS CERTIFICATE

Government of India (Name & Address of the authority issuing the certificate)

INCOME & ASSET CERTIFICATE TO BE PRODUCED BY ECONOMICALLY WEAKER SECTIONS

Certificate No		Date
VALID FO	R THE YEAR_	
1. This is to certify that Shi		
wifeof	permanent resident of	, Village /
Street		Y Y
	Office	
inthe S	tate / Union Territory	Pin Code
		ow belongs to Economically Weaker
Sections, since the gross ar	nual income* of his/ her 'fa	amily'** is below Rs. 8 Lakh (Rupees
Eight Lakh only) for the fi	nancial year His/ her family	y does not own or possess any of the
following assets ***:		
	l land and above;	
	00 sq. ft. and above;	
	00 sq. yards and above in not	
		eas other than the notified municipalities to the caste which
		and Other Backward Classes (Central
List).	ned Caste, Scheduled Tibe	and Other Dackward Classes (Central
Elist).		
Signature with seal of Office	/ 	_ Name
Recent Passport size		
attested photograph of	Design	nation
	, and the second	
the applicant		
60		

- *Note 1: Income covered all sources i.e. salary, agriculture, business, profession etc.
- ** Note 2: The term "Family" for this purpose include the person, who seeks benefit of reservation, his/her parents and siblings below the age of 18 years as also his/her spouse and children below the age of 18 years.
- ***Note 3: The property held by a "Family" in different locations or different places/cities have been clubbed while applying the land or property holding test to determine EWS status.

ANNEXURE- XII: PROCEDURE FOR APPEARING IN COMPUTER BASED TEST (CBT)

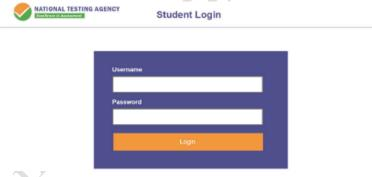
The major examinations being conducted by NTA are Computer Based Test (CBT). A CBT requires candidates to sit in front of a computer terminal (node) allocated to them against their Roll number and Admit card. After logging the candidate will get detailed instructions for the examinations. At the designated time of start of examination, the candidates will be able to proceed and see the questions on the computer screen using the computer mouse. Candidates will have the option to change / modify/ edit / answers already entered any time during the examination.

Procedure for appearing in Computer Based Test (CBT):

(Sample/mock test will be available on NTA website: www.nta.ac.in for hands on practice)

- (a) A computer terminal (node) indicating Roll Number will be allocated to each candidate. Candidates should find and sit on their allocated computers only. Any candidate found to have changed room/hall or the computer on their own other than the one allotted would lead to cancellation of candidature and no plea in this regard would be entertained.
- (b) For login, the candidate will have to enter **login-ID** and **password**. The computer terminal allotted to the candidate will display WELCOME login screen, Candidate's photograph and subject opted by the candidate.

Candidate Login Page



Candidate Welcome Screen



(c) After login, the candidate shall be able to see the detailed instructions for the examination. Candidates are advised to go through the instructions carefully regarding the type of questions and marking scheme. At the designated time of start of the examination, the candidates will be able toproceed and see the questions on the computer screen.

General Instruction Page

Please read the instructions carefully

General Instructions:

- 1. Total duration of examination is 180 minutes.
- 2. The clock will be set at the server. The countdown timer in the top right corner of screen will display the remaining time available for you to complete the examination. When the timer reaches zero, the examination will end by itself. You will not be required to end or submit your examination.
- 3. The Questions Palette displayed on the right side of screen will show the status of each question using one of the following symbols:
 - You have not visited the question yet.
 - You have not answered the question.
 - You have answered the question.
 - You have NOT answered the question but have marked the question for review.
 - The question(s) "Answered and Marked for Review" will be considered for evaluation.
- 4. You can click on the ">" arrow which appears to the left of question palette to collapse the question palette thereby maximizing the question window. To view the question palette again, you can click on"<" which appears on the right side of question window.
- 5. You can click on your "Profile" image on top right corner of your screen to change the language during the exam for entire question paper. On clicking of Profile image you will get a drop-down to change the question content to the desired language.
- 6. You can click on to navigate to the bottom and to navigate to top of the question are, without scrolling.

Navigating to a Question:

- 7. To answer a question, do the following:
 - a. Click on the question number in the Question Palette at the right of your screen to go to that numbered question directly. Note that using this option does NOT save your answer to the current question.
 - b. Click on **Save & Next** to save your answer for the current question and then go to the next question.
 - c. Click on Mark for Review & Next to save your answer for the current question, mark

it for Review, and then go to the next question.

Answering a Question:

- 8. Procedure for answering a Multiple-Choice type question:
 - a. To select you answer, click on the button of one of the options.
 - b. To deselect your chosen answer, click on the button of the chosen option again or click onthe **Clear Response** button
 - c. To change your chosen answer, click on the button of another option
 - d. To save your answer, you MUST click on the Save & Next button.
 - e. To mark the question for review, click on the Mark for Review & Next button.
- 9. To change your answer to a question that has already been answered, first select that question for answering and then follow the procedure for answering that type of question.

Navigating through sections:

- 10. Sections in this question paper are displayed on the top bar of the screen. Questions in a Section be viewed by click on the section name. The Section you are currently viewing is highlighted.
- 11. After click the **Save & Next** button on the last question for a section, you will automatically be takento the first question of the next section.
- 12. You can shuffle between sections and questions anything during the examination as per yourconvenience only during the time stipulated.
- 13. Candidate can view the corresponding section summery as part of the legend that appears in every section above the question palette.

The keyboard attached to the computer, if any, will be disabled during the entire duration of the examination. Depending on the type of question, the answers to questions can either be entered by clicking on the virtual on-screen keyboard (numeric or otherwise) using the computer mouse or by clicking the chosen option(s) using the computer mouse. Candidates will have the option to change/modify answers already entered anytime during the entire duration of the examination.

In case the computer/mouse allotted to any candidate malfunctions anytime during the test, he/she will be immediately allotted another computer system and the time lost due to this will be adjusted in the server so as to give the candidate the full allotted time.

The on-screen computer clock counter of every candidate will be set at the server. The countdown timer in the top right side of computer screen will display the time remaining (in minutes) available for the candidate to complete the examination. When the timer reaches zero, the examination will end by itself. Candidate will not be required to end or submit the examination.



(d) The Question Palette displayed on the screen will show the status of each question using one



of the following symbols:

The question(s) "Answered and Marked for Review" status for a question indicates that candidate would like to have a relook at that question again. A candidate has the option of answering a question and simultaneously "Marked for Review", these answers will be considered for evaluation. However, if a candidate has simply put "Marked for Review" for a question without answering it, the corresponding question marked for review without an answer will not be considered for evaluation. It may be noted that a candidate can return to any "Marked for Review" question any time during the examination by clicking on the corresponding question number icon displayed on the Question Palette of the corresponding section.

- (e) Candidate can click on the ">" arrow which appears to the left of question palette to collapse the question palette thereby maximizing the question viewing window. To view the question palette again, candidate can click on "<" which appears on the right side of question window.
- (f) Candidate can click on to navigate to the bottom and to navigate to the top of the question area, without scrolling. Using the computer mouse the candidate can scroll up and down the question viewing area for viewing the entire question.
- (g) The full paper can be viewed by clicking the "Question Paper" icon on the top right corner of the screen.
- (h) Blank Sheets for doing Rough Work/calculations shall be provided to the candidates. The Blanks Sheets would have a Header page for the candidates to write down his/her Name and Roll Number. All calculations/writing work are to be done only in the Blank Sheets provided at the centre in the examination Room/Hall and on completion of the test candidates must hand over the rough sheets tothe invigilator on duty in the Room/Hall.

(i) Navigating to a Question To navigate between questions within a Paper, candidate needs to do the following:

- (a) Click on the question number in the Question Palette at the right of the screen to go to that numbered question directly. Note that using this option does NOT save the answer to the currently displayed question.
- (b) Click on "Save & Next" to save the answer of any question. Clicking on "Save & Next" will savethe answer for the current question and the next question will be displayed on the candidate's computer screen.
- (c) Click on "Mark for Review & Next" to mark a question for review (without answering it) and proceed to the next question.



(j) Answering a Question

To navigate between questions within a Paper, candidate needs to do the following:

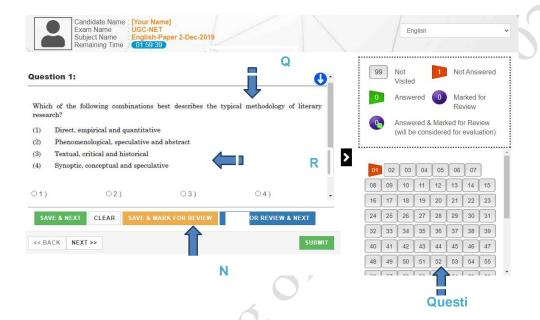
Procedure for answering a Multiple-Choice type question:

- (a) To select the option(s), click on the corresponding button(s) of the option(s).
- (b) To deselect the chosen answer, click on the button of the chosen option again or click on the "Clear Response" button.
- (c) To save the answer, the candidate MUST click on the "Save & Next" button.
- (d) To mark the question for review (without answering it), click on the "Mark for Review & Next" button.

(k) Navigating through sections:

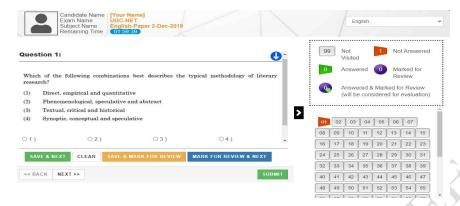
- (i) Sections in the question paper are displayed on the top bar of the screen. Questions in a section can be viewed by clicking on the section name. The section in which candidate is currently viewing will be highlighted.
- (ii) After clicking the "Save & Next" button on the last question for a section, candidate will automatically be taken to the first question of the next section.

- (iii) Candidate can shuffle between sections and questions within sections anytime during the examination as per the convenience only during the time stipulated.
- (iv) Candidate can view the corresponding section summary as part of the legend that appears in every section above the question palette.



- (l) Procedure for answering questions that require inputs from virtual key board (numeric or otherwise):
 - (a) Candidate will have to use the on-screen virtual keyboard (that would be displayed just below the question statement of these types of questions) and the attached computer mouseto enter his/her answer in the space provided for answer.

On Screen Virtual Keyboard





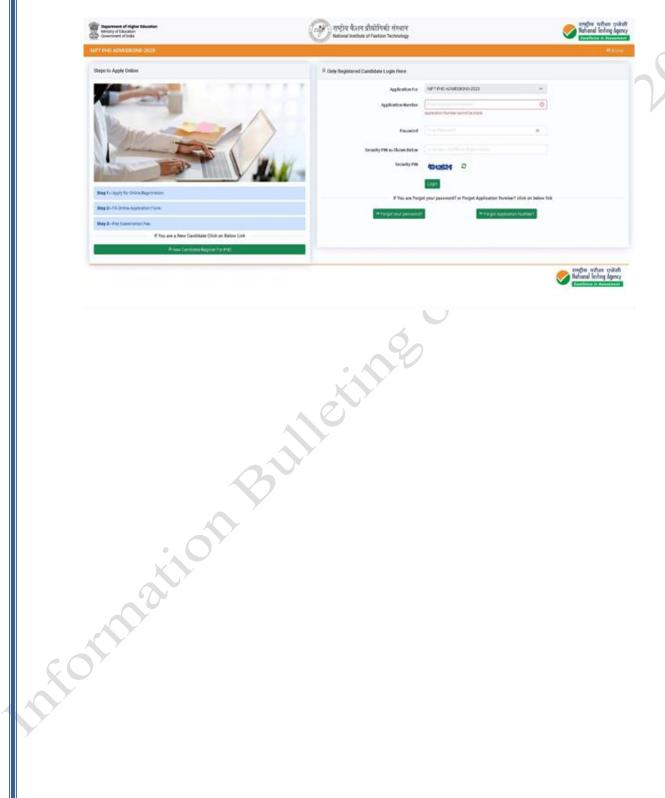
- (b) The answer can be changed, if required, anytime during the test. To save the answer, the candidateMUST click on the "Save & Next" button.
- (c) To mark the question for review (without answering it), click on the "Mark for Review & Next" button.

Candidate will have the option to change previously saved answer of any question, anytime during the entire duration of the test. To change the answer to a question that has already been answered, first select the corresponding question from the Question Palette, then click on "Clear Response" to clear the previously entered answer and subsequently follow the procedure for answering that type of question.

(m) **ROUGH WORK:**

All calculations/writing work are to be done only in the rough sheet provided at the Centre in the examination Room/Hall and on completion of the test candidates must hand over the rough sheets to the invigilator on duty in the Room/Hall.

ANNEXURE- XIII: REPLICA OF APPLICATION FORM









NIFT PHD ADMISSIONS-2025

Instructions and Procedure for online submission of Application Form

- 1. Plants read the Instructions, procedure and Information Bulletin serefully before you start filling the Application Form.
- 2. Considers can apply "ON-LINE" only through the official waterin (https://influending.let).
- 3. House ensure your eligibility as per the criteria liet down for NFT PHD.

APPLICATION FEE
BMR 2000/-
BMR 1500/-

- - Application Procedure: Despite to be Selevand to apply critice.
 Beg 1 (RESETRATION FCR8): Register for the Define Application Form and note down the system generated Application Number. The procedure should expole the registed Registration details while 198 or Define Application Form will be also registed to create a PASSWORD and choose Describy Question and enter Nation. Annexe After accessful submission of the personal details, as Application number will be generated and will be used to complete the remaining Date of the advantage of our and will be used to complete the remaining Date of the Application Form and will be used to complete the remaining Date of the Application Form and will be used to be registed for all future intersection representations. For supersymmetry, the supersymmetry of the procedure of the pr
 - Step 2 LAPPELCATION FORMS: The Condestors can log in with the system generated Application Murber and pre-created Password for completing the Application form brokiding Application filling up of personal densities, applying for the programme providing the intention of Educational Qualifications, and uploading the Images and documents Form.

Upload Scanned Images of Candidate Photograph, Signature, Category Certificate (wherever applicable), PRD Certificate (wherever applicable)

- T. The recent photograph etould be colour or black/white (but with sliner co
- 2. Scienced prior ogreph and algorithm should be th JPG former.
- 3. Size of the scanned photograph should be between 10 kb to 200 kb.
- 4. Size of the scenned signature should be between 4 kb to 30 kb
- 5. Size of the scanned copy of the peridicates should be between 10 to to 200 kin

Hour: The Conditions has to uplicad only his/her printiplyings, signature, and certificate(s) as mentioned above (and not of imposity that) in a constriproper manner, as the famility for connection will not be given in the Notes. In class, it is found at any size is not to Condition has used uplicated the photograph, signature, and certificate(s) of common edits in his/her Application form/Admit Card, or harshe has temperate his/her Admit Card (hearth Connection and of the certificate while it has the as before these, 107M) Practices.

Please sheek your photograph and signature before submission of the Application Form. In case the photograph or signature is blumed or not visible to identify the stending of the sandidate then, the application will be rejected and no option for occasion or revision will be permitted.

. Step 3: Pay Application Fee by Net Banking/Debit Card/Credit Card/UP1:

The candidate has to select the first bening/Debit cont/Ordit sear/Undit sear

THESE STEPS CAN SE DONE TOGETHER OR SEPARATELY ALSO.

Important Instruction about PIXSSWCRD

- 1, During ordina from Hilling, the conductors will be required to choose PASSWORD and Security Quantition and its Americ. Devolution is adulted to reconstrument their preserved for all future logics.
- 3. For subsequent logities, conditions will be able to logic directly with their respective system personnel Applications Monter and the chosen Passacrat.
- 3. Carellate is addition not to disolose or share their password with anybody, NYA will not be responsible.
- 4. Conditions can change his/her pressureds after Eogh, if desired.
- 5. Cardidate should remember to log out at the end of their assaults as that the particulars of the cardidate carnot be tempered or modified by unauthorized persons
- i. The Password must be as per the following Password policy.

THO THE O

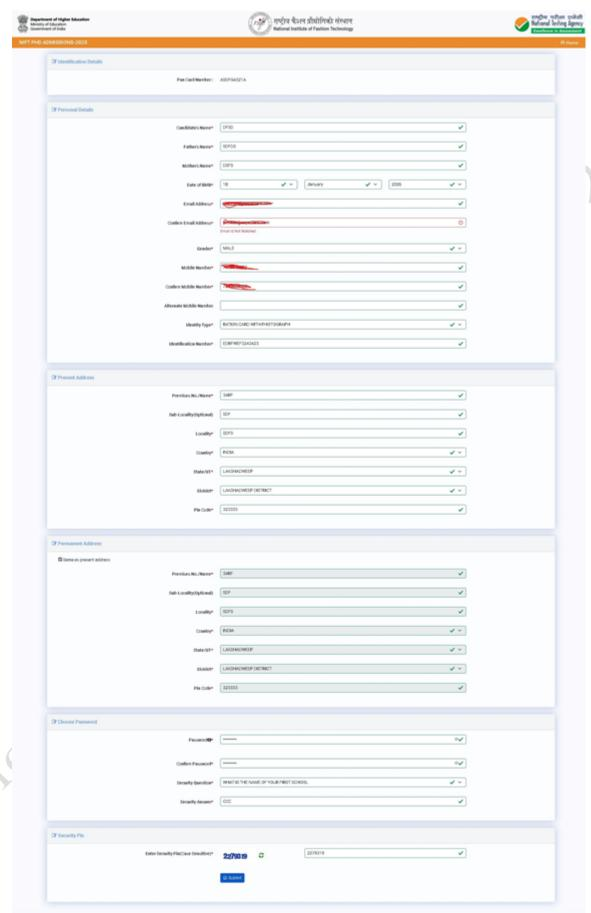
- 2. Persword must have at least one tipper case alphabet.
- 2. Password must have at least one Lower case alphabet.
- 4. Prospecial must have at least one numeric value. S. Passwood must have at least one special characteristic/95542
- 7. Now to reset your Passwood: The following options are available to reset Password:

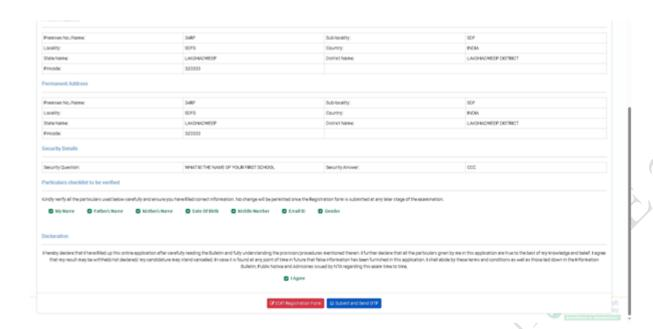
 1. Mains Security Quantities & Rs Answer you obous during Form Starg.
 - Z. Sking a verification code sent via test message (SMS) to your Registered Mobile No.
 - 2. Using a reset Brit sent six Ernall to your Registered Ernall extress.
- 8. The Application Number printed on the computer generated Conformation Page must be mentioned in all but it correspondences, 8 in therefore exampled to note down the application number printed on the Conformation Page
- 1. Only one application is to be submitted by a candidate. More than one application i.e. Multiple application forms submitted by a candidate will be rejected.
- 10. Applicants applying under reservation should ensure having valid contribution and would require to provide them when select for
- aled the Information Bulletin and NPT EHO ACAMEDIONS 2023 Qualetime, mediand understood all the inc

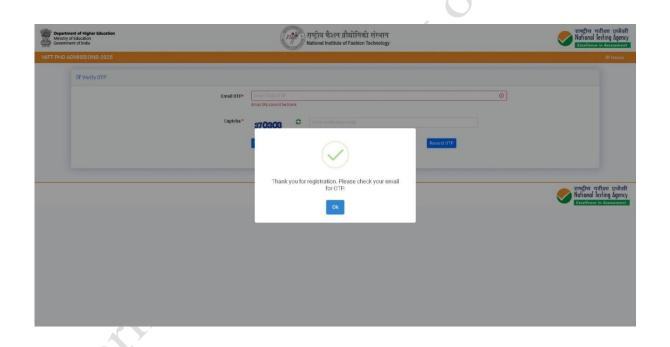


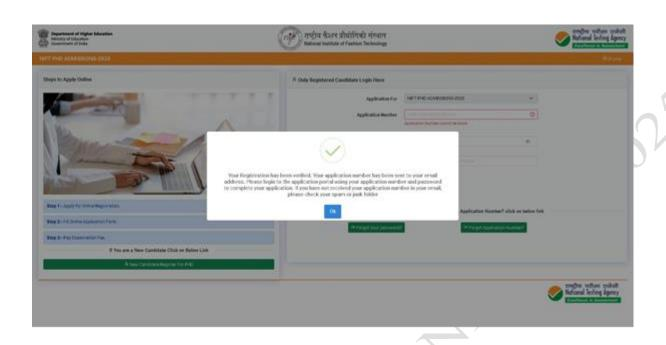


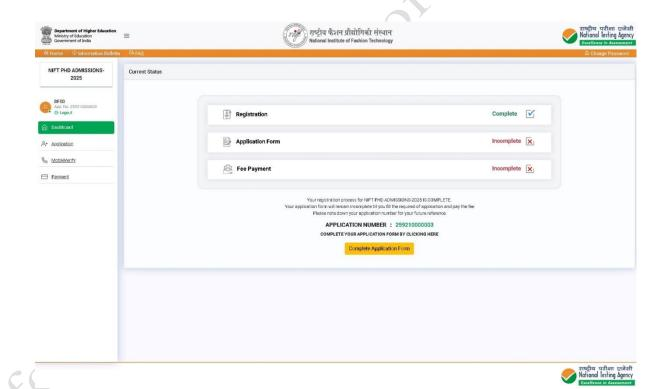


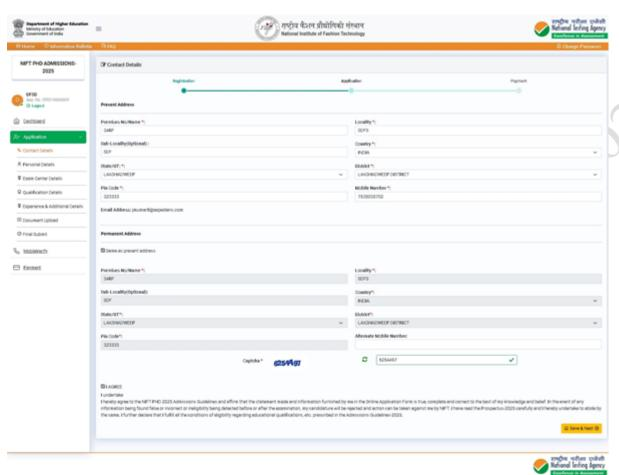


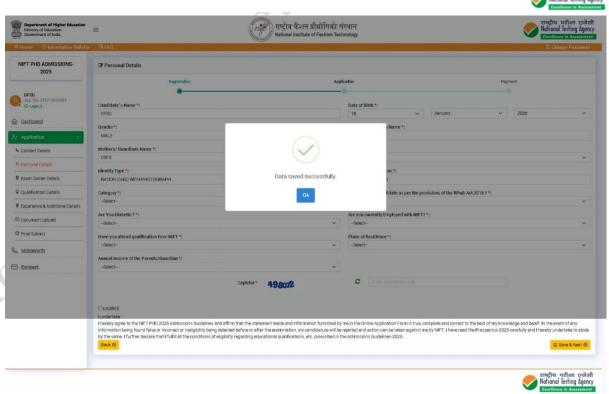


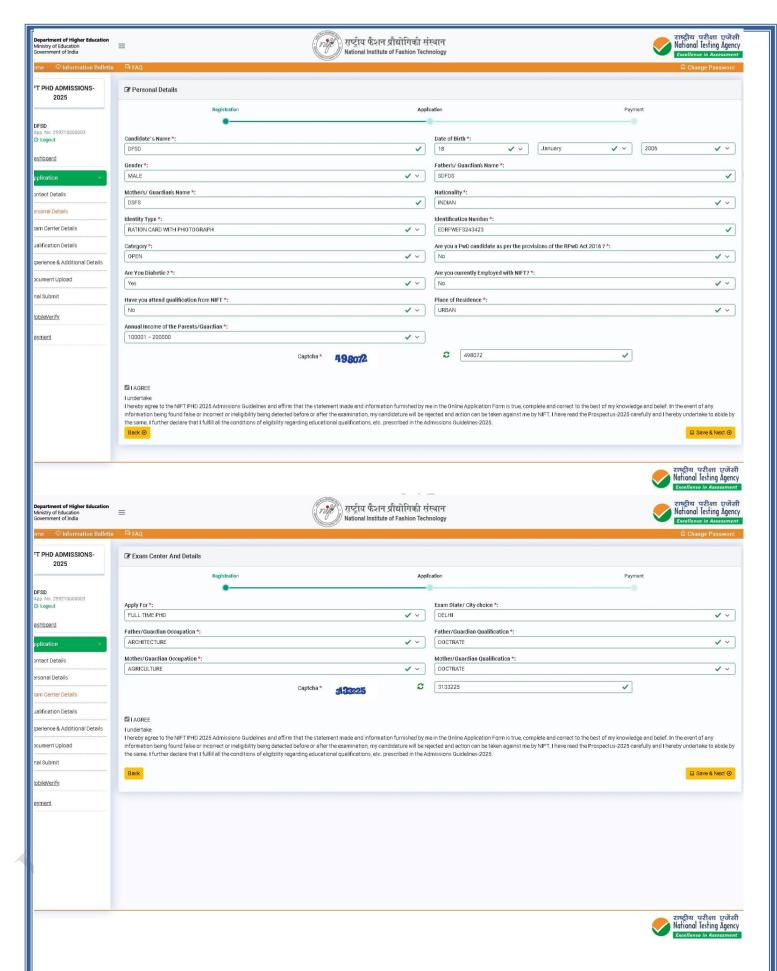


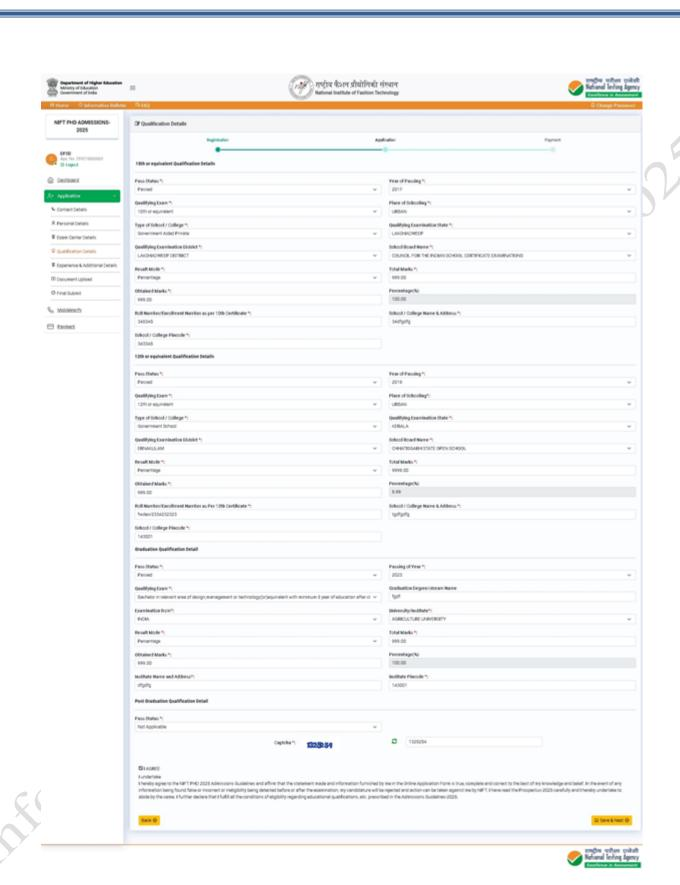


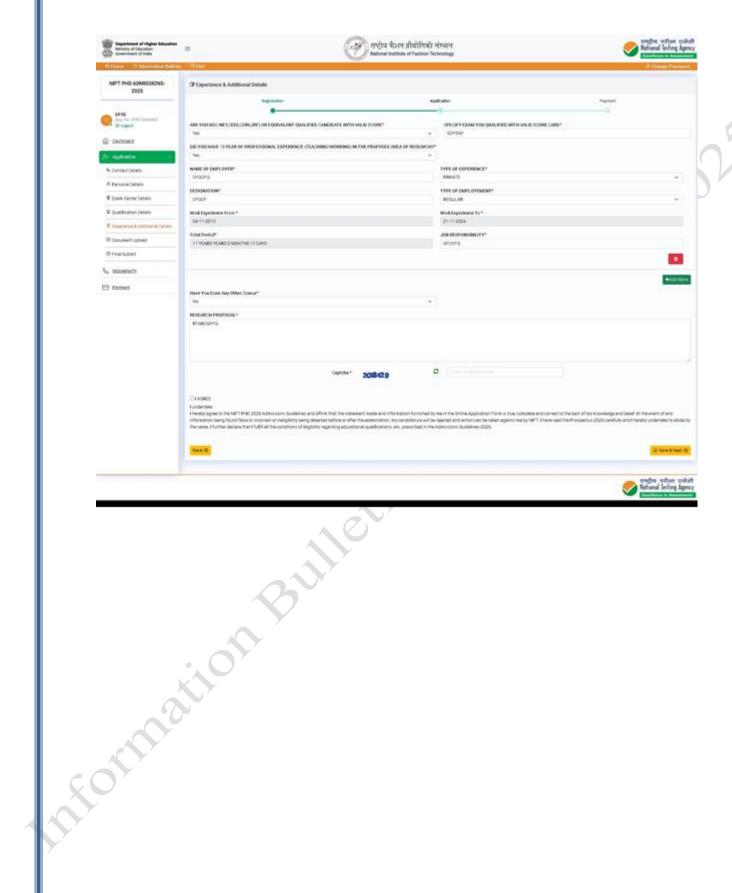


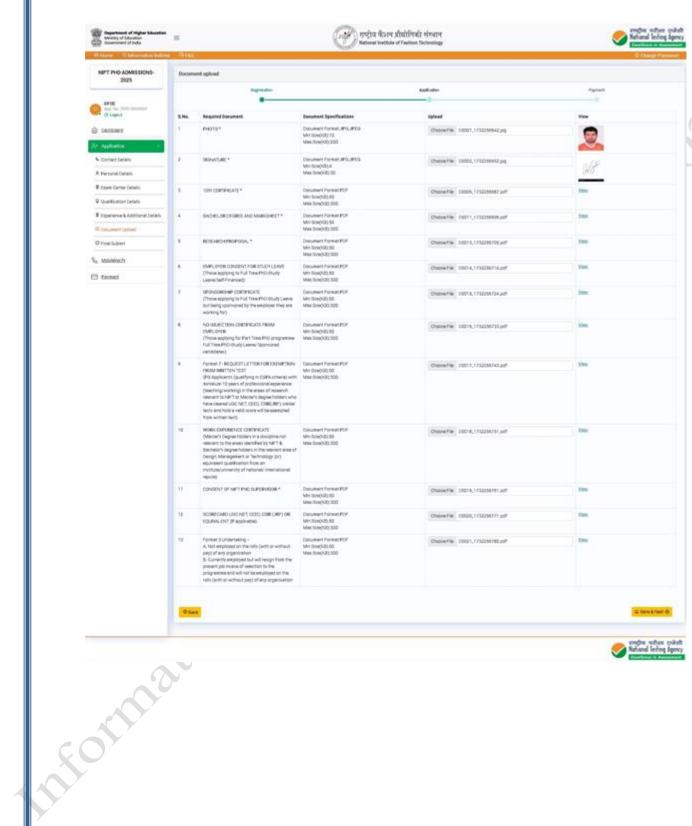






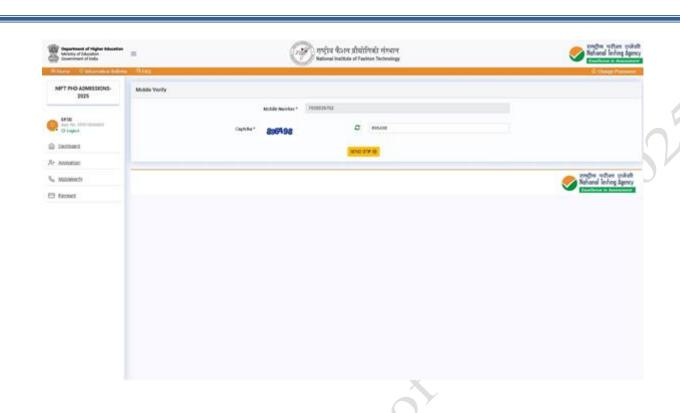


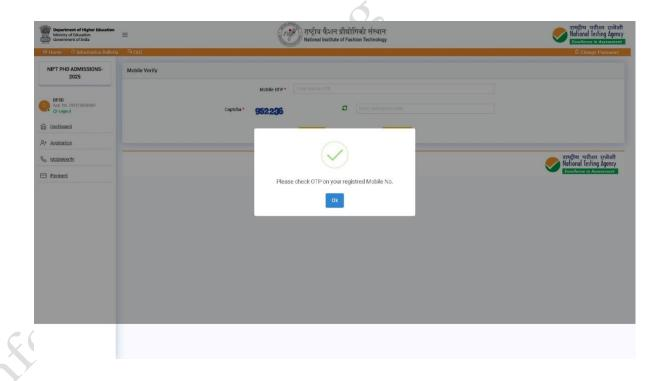




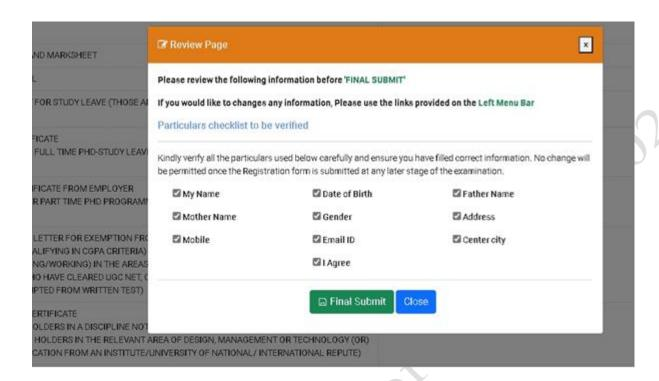


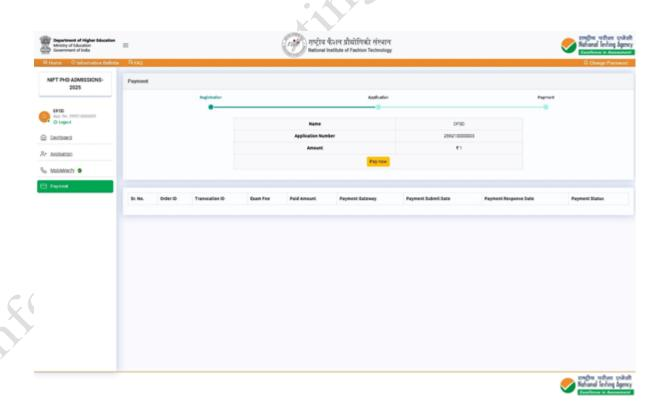
	Propriore Securitation in Securitaria Contraction in Securitaria Contractio	ENERY Burkey	Spilor other public Miland bring Spins
e hydratical state			
Appendix .		e de la companya de l	1000
	Figure recent flows to thought any orbit matter.	Managine action (100s, 20000)* There are the latter provided as the off-stress for	
		Contract Con	
social Details	an your died	trial Exam Fee() . 11	
-	270	201/200	***
-		Colony Countries Name Sectionally	arm Non
No figer	principal elementory	month for the	1000
per contraction or performance of the little tract	-		
amento i spissori anti mi 11	-	Name and administration from MET. Place of the places.	-
desired the construction		No. of Contract	
that Details			
na A. Ann	-	100	N/A
-	Contractorist	Street Street Address	AND RESIDENCE OF THE PARTY OF T
-	Name of Street	Microsoph Market Market	-
codice Details			
systems (sufficient legals	61-		
teles Segúns	1000	Providences Principles	-
National College September (1988)	Company of the Company	Salting Control of the Control of th	CONTRACTOR OF THE PARTY OF THE
Andread Service and The Service	telest.	Secretarian Company and Company	DEPOSIT SHERP THE
ORGANICO .	Marie Committee		
ton.	President Trade des		
ny toda	70.0		
age and built also both	Name :	Constitution (
union	cycle on equipment (exc.)	The of the sky	and the same of th
No. 1 Links	SECTION OF THE REAL PROPERTY AND THE PERTY A	Dalitaly have been free.	SMA SMANNERS WAS AND ASSESSED.
A Comprised to the Comp	Text Decision (Cold)	and the feet and	Telephone .
	Print (Control of Control of Cont		
nam. Inga Karin		(Strates Street)	
an balloon bod			
tan I	1000	Name and Address of the Owner, where the Owner, which is the Owner, which	
toucher .	Section and Associated and Associated and Association and Asso	State of the same beauty	
	TO CARLO SERVICE PROPERTY OF THE CARLO SERVICE	manager .	AND COMPANY
Market State and Addition.	property.	Section Process	-
tente tente	ine to	Married Marrie	
my ten	***		
Southeate Speakfording States			
-	10-180000		
edieses & Additional Details			
PRODUCTION OF THE PARTY.	160	DESTRUCTION OF THE REAL PROPERTY AND ADDRESS OF	
Maria Company of the Salah Sal	75		
CONTRACTOR OF TRACTOR AND ADDRESS OF TRACTOR ADDRESS OF TRACTOR AND ADDRESS OF TRACTOR ADDRESS OF TRAC	rum.	No. of Lorentz	
patrick.	37407	Name of Association Name of Association	who, w
(Speller Control	Telephone Company (Comp	Michiganism to an improvidely	21100 21100
teritors by Ohn Count	no Montenero	N-01-0-070	
CONTRACTOR			
	10.3670		
note inquire	METATOCI ME	and the constant of the constant of	100012120
Committee Committee	person.	MERCHANISMO SHEME OF SHEET STATE SHEET	person
(MARCHAELECT)		(1) 4 (1) 4)	
net ghai			
		View	
ners			
		2	
-		100	
- CONTRACT		_	
policial and control personal residence.		time .	
Accordance (Con-	Potential Section (Section 1)	tim tox	
Personal		-	
Charles with the filter of the charles come make the charles			
THE REST CONTRACT PROPERTY AND ADDRESS OF THE PROPERTY OF THE		the .	
habit has a superior to the management of the	Follow Court Marries	-	
PLANCE OF THE PROPERTY OF	CALL SECURITY OF ACT OF SECURITY SECURI		
PLANTAGE TO A PROPERTY OF THE STATE OF THE S		-	
Principal Commence of the Comm			
PLATE CONTROL THE ACTION OF TH	Box of Johns, Monacological St. School, No. (66) Sector of Johns, Monacological St. School, No. (66) Monacological St. School, No. (56)		
WAS ARREST CONTROL OF THE PROPERTY OF THE PROP		=	
AND ADMINISTRATION OF THE PROPERTY OF THE PROP	DEP WEADON	-	
AND CONTROL OF THE PROPERTY OF	DEP WILDER	-	
WAS CONTROL OF THE AT T	COLUMN AND	-	

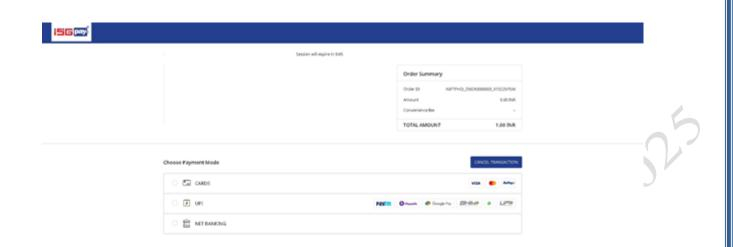


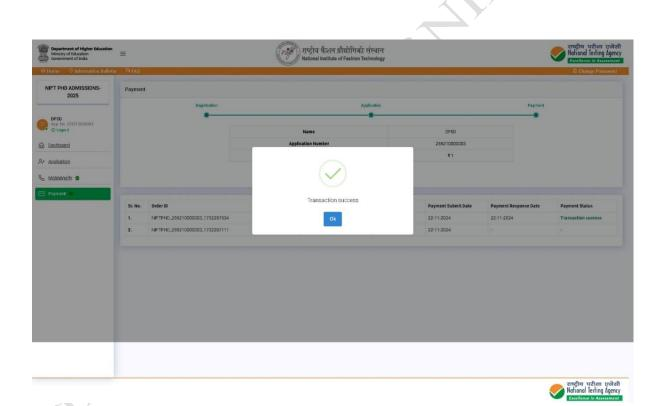


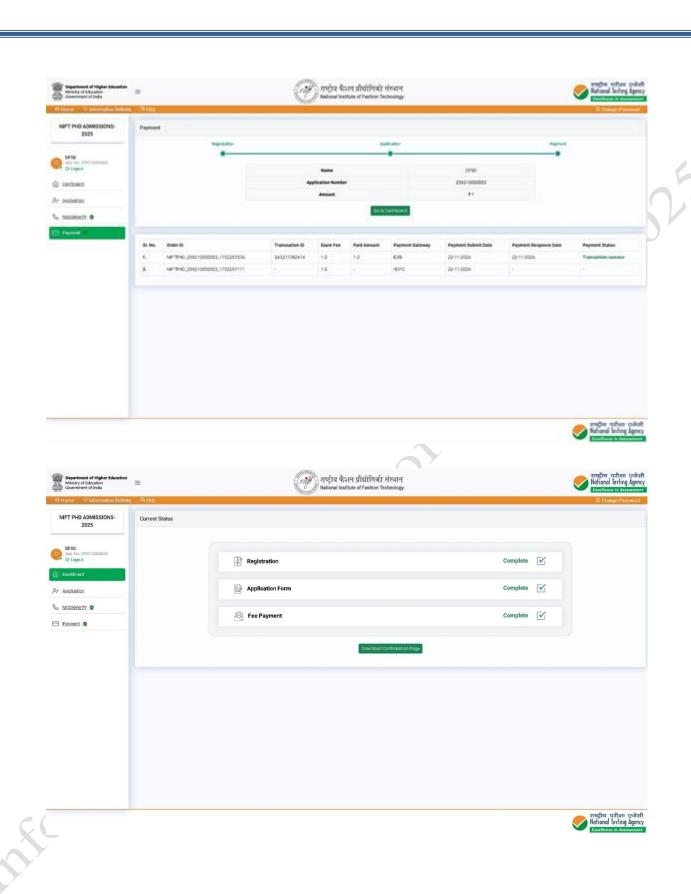
•		Proprieture de la constitución d	dren meng		omit t	
See .	and the last of th					
	-	2.00		-		
		Place with the following:	Management of the Colonial Col			
		The Hotel I	neter's reflet			
		gardeger	Total Exam Fee]: #1			
Person	at the sales	949			++	
-			Collection Constitute Plants		EFE	
Streetly 5		Ministration of the Control of the C	Section (In Contraction Contra		and the same of	
- Tempor	Not contain to an income of the little	7				
		_	Description and American			
-	ere ett rank taala					
	Chetalis					
Self-tree	N. No.	to the same of the	Contract Con		ars no	
market Parket		Contract Section	Oracle Conditions		Contractor (e. let.)	
-	-	Andrews .	March Male March			$\lambda \lambda \gamma$
	union Details spinore Sudhama Ingila					
Tax See		man .	Transferring.		-	X Y
destroy		THE RESIDENCE OF	Place of State Original State Origin	10.0	ACC.	
-	Contractive (School)	Landman and Colorador (SHARMSON .		COUNTY OF THE RESIDENCE OF THE SECOND STATES OF THE	
mant-	May face	more management	THE RESERVE OF THE PARTY OF THE			
to a to a		100.00	-	100		
-						
Payers	and the same to th	No.	Territories.		82	
-	ther	THE MUNICIPAL PROPERTY.	Place of Schooling	100	option.	
See Street, Square,	Contraction (Contraction)	Marine Sales	Selfactories (Selface)	100	CARCOLOGICA DE SERVICIONO.	
March 1	and a final basis of the last term.		And the test time			<i>y</i>
Street and		200.00	(Stylen Physic)	100		
-		**				
The same	Substitute board	PORT.	Territoria.		ani.	
-		Control (Michael) (1997) with the include annual control (Michael) on include annual control (Michael) on the stranger of the control (Michael) on an include the control (Michael) on Michael (M	Selection September 2			
		Michigan derrotter auch des anderen Michigan et town als doct alleria as Talle Confer total				
	many and deliterary	photos .	Service Parish		-	
			-	10.0		
Personal						
Period	to the ballion of the	NP-MEASURE				
	nore & Additional Certain					
	DO M COLUMN AND INCOME AND INCOME.	***	(M1) (AND 10 AND		~	
18 1000 10 A 100 10 A 100	AND THE RESIDENCE OF THE PERSON NAMED IN					
- Second	Pinglises	SPACES.	Top of September 1		Maria M	
many	-	10-1-10-10 11-10-10-10-10-10-10-10-10-10-10-10-10-1	Wild Stanford St.	1 9	and day	
Stephen State	tion by the time	Emery .	101 (5.0).			
	the halfman	-,				
Name of Street		14,3600				
-	terito inspiriro	MINERAL PROPERTY.	Militari Sandra Magazina Militari Sandra Madinasina		DESCRIPTION OF THE PERSON OF T	
			OF MARK STATE AND			
	ARROY MANAGEMENT		114114			
	est splined					
**	nero .		_			
			2			
	-		45			
	-		_			
	Section and Control of		-			
4	tori, protection to the court court frequency	Part Str. Martin Commission	the			
	of managed physics of the property card selection (Application Control of the property card selection (Application Control of the physics		-			
	Million (MI) We shall be controlled to the late, and Charles are the caused the recipients property.		ter.			
	Invento	- The last	-			
	PLANTAGE SALES AND RESIDENCE OF THE SALES AND THE SALES AN	CONTROL OF THE PROPERTY OF T				
	Marie Committee (Art.)	no a typical merce. Al	-			
	STATE OF THE RESIDENCE TO SECTION OF	NO, THE OTHER PROPERTY OF THE SAME OF T				
	CONTRACTOR CONTRACTOR	DIPWINED	2			
	Tributed is and differential or a common of the common of		-			
		THE PERSON NAMED AND ADDRESS OF THE PERSON NAMED IN				
	Management of the later of the later of the	MILLS OF SCHOOL SERVICES				











\$ mm	NOT FUD ADMIN		
Application Number	542340000F)		
	the that beautiful Figure Notice	Strong being (MAN)	
Section 1 (Section 2)	marine of Continuous, page the Salam Balton	-	
in they will be a supply that	PLEATING PROS		9
STREET STREET PROPERTY IN			
printer at the Continue laws	tion.	reduce di uni fife il pubble fate di	a to the
1			
Set spines	mad.	Pater Section	arm :
erefore e en	part.	PROPERTY ASSESSMENT	DOMAGE.
Special control from	BATTON COMPANY OF THE PROPERTY OF	Toron Marc	Instruction:
Ag 4 miles.	STORY CHES STORY SECURITION	Marketta Name	merenson.
or an arthroph elides to		Filter on a Park	m)
mobiles a per fin providence of	A cred a spor family private to the to the t	he will be I dree	
ar ar atte t he hade	mi.	and the transparent	L.
DOMESTIC:			
an want stild & over 100	ris .	New & was placed	-terr
and the selection of earlier are	Asian Storm of the Particular Assessment	Do commercial and the second	
and after these term if you	Street Street Labour.		
de in or our	-	PT Sanding	prety :
or diame non.	ine.	N Committee	man.
COMPANY TO	LOUISITE		
No wife you hade:	Oran Carlot	the cold placed with the	And the support of the Con-
PRINT OF MARK THAT	1000		
The Part of Party			
to deposit the	maps.	PT Standings	tori.
Name of	MF	N. Control	DOM:
COLUMN COLUMN TO 1	CHECKER	Per cause	Market Street
Per et at la constitución	energy and a second	Ball-or charge on	Tree .
		Person	
and district the latest terminal to the		per et en riche e	
on field than these	-		(M) T
three other countries have	STREET, STREET	repth fings at reason	Here.
representation on season of the season of	introduced sensitivities	directifications	A section of the last
Mobile College:		-	
drive offer fore speaking.	LARROCKET STREET	Page 66 at the page 6	DOS NOTE, NOR THE PROPERTY OF THE
off services agent for some	CHE FOR ALP SHADO STANDARD TO		-
Particular in the St. Ltd. Colonia		Ingrapita State	
College France, & Address:	negrotory.	NAME TO ARREST	locings.
Married Street Street	PRECIONAL .	Safe And State	
provide althoughed Market	may .	Officer of Processing	10.00
Life of every division frame	Althor speciment the second to	Set 1	
to their translation	_	personal services	Sec.
learning to the same of the sa		hand free as not	
direct offer classicing basis	CONTRIGUENCE.	Place of behouting:	15.0
mental to be seen than if	Delication of the Co.	Plant of Schooling Street Plant Street	0014
the same of the sa		Plant of Schoolings	

Moreov offige flow specializing Processing Sections	Lancourer order	Mount Yours	EXECUTE OF THE PARTY NAMED
Furtilister:	ON THE RESIDENCE THE RESIDENCE THE	Ingle of the State	other.
Table has a statement	PROPERTY AND ADDRESS OF THE PARTY AND ADDRESS		anima.
White Str. Street Street.	PERCENT WISE	Self-Street States	
provide althought Market	ma.	Officer of Assessment	re-m
	the second second second second	MRI .	
ne feelt des tisses		Service of Service of	per :
draw distribution have	CONTRACTOR SOFT	right fings as report	HALF.
mprodition or entrate of the of the contract of the contract	DEPOSITION NAMES.	Cree Par tre	ones.
driver offer few speaking.	MODELLAN.		
Topic Control of the Control	Commence of the other science.		
will service it upon the opinion fraction in the Carl Continues.	THE CHI AND THE PARTY THE PARTY IN	Personance .	
representation of the different statement of the Control of the Co	tion project	reprositive finales Andread Visitings	-
officer 410 April 1944	PERCENT AND	OF4 -how hader	-
STRING AND ADDRESS OF THE PARTY NAMED IN	mag.	other ex money	
Marie Street Street Landon			
or field that listed	Pages	order det at 18 hours	200
	Survey of the property and of the control of the co		
were helicity in an excession	ne Degraviterant famou	Print	
A King Assessment from	mine		
Feedbacks come	ACRECULTURE UNIVERSITY		
Service of the district.	(POPE)	Provide Contract	1/80)
effect die brook hote:	PERCENTAGE	OFFE THE TABLE	m.s
printer simulated Nation	ma.	Market Statement	ee :
	Contract Inch		
and Smith Procedures	AND SHALLOWS AND		
per are the rate is now grief in .		Per mala and the management of the state of	
THE RESERVE OF THE PARTY OF THE	-	AND STATES AND ASSESSMENT OF STATES AND ASSESS	lures.
pering they perfore \$1,000 been about the periods begin to the periods begin to the periods of the periods and periods to the periods and periods periods.	et unremele on	DESCRIPTION OF THE PERSON NAMED IN) area

The second secon	TO ST ANDRESS	lenier .	parter over the of	months.
The control of the co			Pageomera	
The control of the co		m-1-201	Engertene for	N 11 (80x
Section of the Control of the Contro	prophological freed	THE RESIDENCE OF THE PARTY OF THE PARTY OF		citere.
The property of the control of the c	Hore Ton Steam Into 1990ar	-		
Section of the control of the contro	AND REAL PROPERTY.	production department of the second		
The control of the co				
Secretary of the Control of the Cont	a first without cough free?			
A Company A Co	offer one ago up to the own	part on parties.		
Section 1 - Control		sectorist trans	Street Sales Souther Dealth street	ecan
Section of the control of the contro		solicina/sine	Printing Named and	004/0149
The Control of the Co		Carlo Street, Spirit St. Committee		_
Recommend from the control consequency 100. Section of the control of the cont				30
Section of the resolution of t				
September of Control of the Control of Contr				
Section of the Part Control of the Part Contro	THE PERSON NAMED IN	OF REAL PROPERTY AND ADDRESS OF		
The control of the co	STREET, APPRICATE OF THE	THE PERSONNELLAND BY BEFORE		him
The service control of the service o	TRAINING ARTS STORY FOR PART	THE PERSON NAMED IN COLUMN 2 IN CO. OF PERSON NAMED IN CO.		Yes
Inscription to excession and children's included in the residence of the second to the control of the second to th	dis affilia anti-api da dendera di ti da i discolario di ti da i di discolario di discolario con della compania	PERSONAL PROPERTY AND STREET OF THE PROPERTY AND STREET OF THE PROPERTY AND STREET OF THE PERSONAL PROPERTY AND STREET PERSONAL PROPERTY A		
Commission Control (1 Chapter Control	THE VALUE OF THE APLICATION OF		7000	
Commission delivers and Collection that commission and and other set of the collection of the collecti	11700010000	NATIONAL PROPRIES		100
A TOTAL AND A TOTA	WHEN SHOULD NOT THE	AD, THE USE OF REPORT ALL PROPERTY		
pice per call on Malari relation for the Periodical Administration And Andreas	A THE PART OF THE	PARTITION OF STREET PARTIES.		
Control of Control States	MALESTANDERS OF MALESTAN	THE PRODUCTION AND WALLACE		769
Challer CO. Commander Co. Comm		et.		
Frei Inc.		The second second	Croscoline III	





National Testing Agency

(An autonomous organization under the Department of Higher Education, Ministry of Education, Government of India)

First Floor, NSIC-MDBP Building, Okhla Industrial Estate, New Delhi, Delhi 110020