



COMMON UNIVERSITY ENTRANCE TEST (POSTGRADUATE)







www.nta.ac.in

NATIONAL TESTING AGENCY

Vision

The right candidates joining best institutions will give India her demographic dividend.

Mission

To improve equity and quality in education by administering research based valid, reliable, efficient, transparent, fair and international level assessments. The best subject matter experts, psychometricians and IT delivery and security professionals will ensure that the current gaps in existing assessment systems are properly identified and bridged.

Core Values

NTA will create a system which will promote teaching (by teachers), learning (by students) and assessment (by parents and institutions). NTA strongly believes in quality, efficiency, effectiveness, equity and security of assessments. To practice these values, NTA will constantly engage with its stakeholders, viz. students, parents, teachers, experts and partner institutions.

INDEX

	CONTENT	PAGE NO.
	List of Abbreviations	4
	Important Information and Dates at a Glance	5
Chapter-1	INTRODUCTION	10
1.1	About National Testing Agency (NTA)	10
1.2	About Central Universities	11
1.3	About CUET (PG) - 2025	11
1.4	Role of NTA	11
Chapter-2	EXAMINATION SCHEME	12
2.1	Mode of Examination	12
2.2	Medium of Question Papers (QP)	12
2.3	Structure of Question Papers	12
2.4	Marking Scheme	12
2.5	Syllabus of CUET (PG)	17
Chapter-3	Eligibility Criteria & Qualifications	18
3.1	Age Limit	18
Chapter-4	Reservation	19
Chapter-5	Choice of Cities	23
Chapter-6	Admit Card	24
Chapter-7	Schedule of Examination	25
Chapter-8	Important Instructions for the Candidates	26
Chapter-9	Unfair Means Practices and Breach of Examination Rules	28
9.1	Definition	28
9.2	Punishment for Using Unfair Means practices	29
Chapter-10	Display of Answer Key for Challenge	30
10.1	Display of Answer Key Challenge	30
10.2	Display of Recorded Responses	30
10.3	Marking Scheme of Examination	30
Chapter-11	CUET (PG) – 20254 NTA Score and Admissions	31
11.1	CUET (PG)- 2025 NTA Score	31
11.2	Re-evaluation/ Re-checking of Result	31
11.3	Admissions	31
Chapter-12	Miscellaneous	33
12.1	Correspondence with NTA	33
12.2	Weeding out Rules	33
12.3	Legal Jurisdiction	33
12.4	RTI	33

S. No.	Annexure	Particulars	
	No.		No.
1	I	Income and Asset Certificate to be produced by EWS	34
2	П	Form of Certificate to be produced by OBC-NCL	35
3	III	SC/ ST Certificate Format	37
4	IV	Disability Certificate having disability less than 40%	39
5	V	Certificate regarding physical limitation in an examinee	40
		to write	
6	VI	Letter of Undertaking for Using Own Scribe	41
S. No.	Appendix	Particulars	Page
	No.		No.
1	I	List of Examination Cities for CUET(PG) – 2025	42
2	II	Procedure for Online Payment of Fees and Helpline for	49
		Payment-Related Queries	
3	III	Computer Based Test (CBT) Guidelines	53
4	IV	Replica of CUET(PG) – 2025	59

LIST OF ABBREVIATIONS

CBT	Computer Based Test
CU	Central University
CUET	Common University Entrance Test
EWS	Economically Weaker Section
GOI	Government of India
MCQ	Multiple Choice Question
MoE	Ministry of Education
NDA	Non-Disclosure Agreement
NeGP	National e-Governance Plan
PG	Postgraduate
NTA	National Testing Agency
OBC-NCL	Other Backward Classes-Non-Creamy Layer
PwBD	Persons with Benchmark Disabilities
QRS	Query Redressal System
RPwD	The Rights of Persons with Disabilities Act, 2016
SC	Scheduled Castes
ST	Scheduled Tribes
TPC	Test Practice Centre
UPI	Unified Payment Interface
UR	Unreserved
UT	Union Territory
VLE	Village Level Entrepreneur

IMPORTANT INFORMATION AND DATES AT A GLANCE

(Please refer to Information Bulletin for details)

Important Dates and Fee Details

Activities		Tentative Date(s)	
Online submission of Application Form	02 Ja	nuary 2025 to 01 February 2025	
omme such as representation form		(up to 11:50 P.M.)	
Last date of successful transaction of		02 February 2025	
Examination fee		(up to 11:50 P.M.)	
Correction in the particulars of the Application	0	3.02.2025 to 05.02.2025	
Form on the Website only			
Advance City Intimation		First Week of March 2025	
Downloading of Admit Card from the NTA	03/0	4 days before the actual date of	
Website		the examination	
Date(s) of Examination	13.03.2025 to 31.03.2025		
Answer Key Challenges	To be announced later on the		
	website		
Duration of Examination	90 minutes		
Timing of Examination	Shift-1	To be announced on the website	
	Shift-2	To be announced on the website	
	Shift-3	To be announced on the website	
Centre, Date, and Shift of Examination	As indica	ted on the Admit Card	
Display of Recorded Responses and	Will be a	nnounced	
Provisional Answer Keys on the Website			
Declaration of Result on NTA Website	Will be announced		
Website(s)	https://exams.nta.ac.in/CUET-PG/,		
	www.nta	.ac.in helpdesk-cuetpg@nta.ac.in	

Fee Payable by Candidates in INR				
	In Bhara	ıt (Fee In ₹)	Outside Bharat (Fee In ₹)	
Category	Application Fees for Fee (for up to additional Test		Application Fee (for up to two Test Papers)	Fees for additional Test Papers (Per Test Paper)
General	₹ 1400	₹ 700		
OBC-NCL/Gen- EWS	₹ 1200	₹ 600		
SC/ ST/ Third Gender ₹ 1100		₹ 600	₹ 7000	₹ 3500
PwBD	₹1000	₹ 600		

Note:

- An applicant can make payments through net banking/debit/credit card/UPI/Wallet.
- GST and other taxes as applicable by Govt. of India/Bank to be paid by the candidate.
- Applicants are advised to read Payment instructions carefully before paying the application fee.

Important Instruction

- An applicant can register by paying the application fee as mentioned above.
- An applicant can apply for up to Four Test Papers by paying additional application fees as mentioned above.
- Candidates opting for **Test Centres outside India** will have to pay the application fee of **Rs. 6000/**irrespective of the category they belong to for up to two Test Papers and additional fees for two
 more papers as mentioned above.

"Candidates are requested to fill in the Application Form very carefully. No corrections will be permitted once the correction period is complete." Note: Multiple Application Forms submitted by a candidate will not be accepted at any cost.

- I. The fee can be submitted only online through Net Banking, Credit Card, Debit Card, Wallet, and UPI Services. Processing charges and GST as applicable are chargeable from the candidate (in addition to the examination fee) by the concerned Bank/Payment Gateway Integrator. For details/procedure, please see **Appendix-II.**
- II. The Confirmation Page of the online Application Form will be generated only after successful payment of the fee by the Candidate. In case the Confirmation Page is not generated after payment of fee, then the candidate may have to approach the concerned Bank/Payment Gateway (in the helpline numbers and email given in **Appendix-II**) for ensuring the successful payment or for obtaining the refund of multiple payments.
- 1. Candidates must read carefully the Instructions (including how to fill up the Application Form online) given in the Information Bulletin available on the NTA Website. Candidates not complying with the instructions shall be summarily disqualified.
- 2. Candidates can apply for **CUET (PG) 2025 through the "Online" mode only**. The Application Form **in any other mode will not be accepted.**

Submission of the Application Form could be made online by the candidate through the NTA website: https://exams.nta.ac.in/CUET-PG/: helpdesk-cuetpg@nta.ac.in

- 1. **Instructions for filling Online Application Form:**
 - ❖ Download the Information Bulletin and Replica of the Application Form. Read these carefully to ensure your eligibility.
 - ***** Follow the steps given below to Apply Online:

Step 1: Registration Form:

Register for the Online Application Form and note down the system-generated Application Number. The candidate should mention the required details while filling the Online Application Form and is also required to create a PASSWORD, choose Security Question, and enter his/her Answer for the security question. After successful submission of the personal details, an application number will be generated, and it will be used to complete the remaining Steps of the Application Form and will also be required for all future reference/correspondence. For subsequent logins, the candidate will be able to login directly with the respective system-generated **Application Number** and created **Password.**

Step 2: Application Form:

The Candidates can log in with the system-generated Application Number and pre-created Password for completing the Application Form including filling up personal details, applying for the Paper, choosing the Examination Cities, providing the details of Educational Qualifications, and uploading the images and documents.

Upload Scanned Images of the Candidate's Photograph, Signature, and PwD Certificate (if applicable).

- i. The recent photograph should be either in colour or black and white with 80% face (without mask) visible including ears against a white background.
- ii. The scanned photograph and signature should be in JPG/JPEG format (clearly legible).
- iii. The size of the scanned photograph should be between 10 kb to 200 kb (clearly legible).
- iv. The size of the scanned signature should be between 4 kb to 30 kb (clearly legible)
- v. A scanned copy of the PwD/PwBD certificate should be named 'Disability Certificate' and should be a pdf between 10 kb to 300 kb (clearly legible).

[Note: The Candidate must upload only his/her own photograph and signature as mentioned above (and not of anybody else) in a correct/proper manner.

In case, it is found at any time in the future that the Candidate has used/uploaded the photograph and signature of someone else in his/her Application Form/Admit Card, or he/she has tampered with his/her Admit Card/Result/Score Card, these acts of the candidate shall be treated as Unfair Means (UFM) Practices and he/she shall be subject to actions as contemplated under the provisions of the Information Bulletin relating to Unfair Means Practices.

Please check your photograph and signature before submission of the Application Form. In case the photograph or signature is blurred or not visible to identify the identity of the candidate, the application will be rejected and no option for correction or revision will be permitted thereafter.

Step 3: Fee Payment:

After completing Step 1 and Step 2, the candidates must pay the requisite examination fee. The fee can be submitted only online through Net Banking, Credit Card, Debit Card, and UPI Services. Processing charges and GST as applicable are chargeable to the candidate (in addition to the examination fee) by the concerned Bank/Payment Gateway Integrator.

The Confirmation Page of the online Application Form will be generated only after successful payment by the Candidate. In case the Confirmation Page is not generated after payment of the fee, then the candidate may have to approach the concerned Bank/Payment Gateway.

- Download, save, and print a copy of the Confirmation Page of the Application Form (which would be downloadable only after the successful remittance of the fee) for future reference.
- ❖ All 3 Steps can be done together or at separate timings.
- 1. The submission of the Application of a candidate would be considered successful and his/her candidature would be confirmed only on the successful transaction/receipt of the prescribed application fee from him/her.
- 2. Candidates shall ensure that the information entered by them in their respective online Application Forms is correct.

- 3. All candidates must ensure that they provide the correct e-mail address and mobile number.
- 4. Information provided by the candidates in their respective online Application Forms, like, the name of the candidate, contact details, address details, category, PwBD status, educational qualification details, date of birth, choice of exam cities, etc. will be treated as final. Any request for change in such particulars will not be considered under any circumstances.
- 5. NTA does not edit/modify/alter any information entered by the candidates after completion of the application process under any circumstances. Any request for change in information after the completion of the correction window will not be entertained. Therefore, candidates are advised to exercise utmost caution before filling up the correct details in the Application Form.
- 6. NTA disclaims any liability that may arise to a candidate(s) due to incorrect information provided by him/her in his/her online Application Form.
- 7. Candidates must ensure that their email address and mobile number to be registered in their online Application Form are their own, as relevant/important information/ communication will be sent by NTA through e-mail on the registered mail address and/or through SMS on the registered mobile number only.
- 8. NTA shall not be responsible for any non-communication /miscommunication with a candidate in the email address or mobile number given by him/her other than his/her own.
- 9. NTA is facilitating all candidates with an additional platform of DigiLocker to download their documents. Like Confirmation Page, Admit Card, Score Cards, etc. Candidates are advised to visit the NTA CUET PG Website and also check their e-mails regularly.
- 10. Candidates shall appear at their own cost at the Examination Centre on the date, shift, and time indicated on their Admit Cards as issued by the NTA through its Website.

Note:

- i. The final submission of the Online Application Form will remain incomplete if **Step 3** is not completed. Such forms will stand rejected and no correspondence on this account will be entertained.
- ii. The entire application process for CUET (PG)-2025 is online, including uploading of scanned images/documents, payment of fees, and printing of Confirmation Page, Admit Card, etc.

 Therefore, candidates shall not send/submit any document(s) including the Confirmation Page to NTA through Post/ Fax/ WhatsApp/ Email/ by Hand.
- iii. Candidates are advised to visit the NTA Website regularly for the latest updates.
- iv. Usage of Data and Information: NTA/Government of India can use the data provided by the End Users (test taker in this case) for internal purpose(s) including training, research and development, analysis, and other permissible purposes (s). However, this information is not for use by any third party or private agency or for any other use.
- Choice of exam cities displayed to the candidates shall be based on the permanent and correspondence addresses filled during Online Application Form of CUET (PG)- 2025
- vi. Candidates are advised to fill only one Application Form and to take utmost care while filling out the mobile number and e-mail address.

- vii. Candidates are also advised to use the mobile number and email address that are accessible to them such as of their parent/guardian.
- viii. One mobile number and email address can be used for one Application Form only.

Brief Advisory

Candidates are advised to carry with them only the following into the examination venue:

- i. Admit card downloaded from the NTA Website (a clear printout on A4 size paper).
- ii. A simple transparent Ball Point Pen
- iii. Additional photograph (same as uploaded on the Online Application Form) to be pasted on the Attendance Sheet
- iv. Any one of the authorized photo IDs (must be original, valid/non-expired) PAN card/Driving License/Voter ID/Passport/Aadhaar Card (With photograph)/E-Aadhaar with photograph/Ration Card with photograph/Bank Passbook with Photograph.
- v. PwBD certificate issued by the authorized medical officer, if claiming the relaxation under PwBD category
- vi. Personal transparent water bottle

Note: - Candidates are informed that the list of participating universities will keep on increasing till the completion of the registration process, therefore, candidates are advised to keep visiting the NTA and CUET (PG) websites for the latest updates.

Note:

- 1. All Candidates shall ensure that the information (like his/her name, mother's name, father's name, gender, date of birth, category, PwBD status, mobile number, e-mail address, photograph and signature, choice of cities for exam Centre, etc.) provided by them in their online Application Form is correct and their own. Candidates are advised to exercise the utmost care in filling up correct details in the Online Application Form. Any request for change in the particulars and uploaded scanned images at any stage will not be considered by NTA under any circumstances. NTA will not entertain the corrections sent by the candidate through Post/Fax/WhatsApp/E-mail/by Hand.
- 2. Candidates are advised to keep visiting the NTA website and the University websites (to which they are applying) for the latest updates/public notices/ notifications/ announcements to be issued from time to time regarding CUET (PG)-2025.
- 3. Candidates are NOT allowed to carry Instruments, Geometry or Pencil box, Handbag, Purse, any kind of Paper/ Stationery/ Textual material (printed or written material), Eatables and Water (loose or packed), Mobile Phone/ Earphone/ Microphone/ Pager, Calculator, DocuPen, Slide Rules, Log Tables, Camera, Tape Recorder, Electronic Watches with facilities of calculator, any metallic item or electronic gadgets/ devices in the Examination Hall/Room.
- 4. Candidates are requested to retain a copy of the Confirmation Page, Admit Card, and Score Card of the CUET (PG) 2025 as the same will not be available after 30 September 2025.

CHAPTER – 1 INTRODUCTION

1.1. About National Testing Agency (NTA)

The Ministry of Education (MoE), Government of India (GoI) has established the National Testing Agency (NTA) as an independent, autonomous, and self-sustained premier testing organization under the Societies Registration Act (1860) for conducting efficient, transparent, and international standardized tests in order to assess the competency of candidates for admission to premier higher education institutions with a mission to improve equity and quality in education by developing and administering research-based valid, reliable, efficient, transparent, fair and international level assessments.

NTA has created a system that promotes teaching (by teachers), learning (by students), and assessment (by parents and institutions). NTA strongly believes in the quality, efficiency, effectiveness, equity, and security of assessments. To practice these values, NTA is constantly engaging with its stakeholders, viz. students, parents, teachers, experts, and partner institutions.

The objectives of NTA, inter alia, include:

- 1. To conduct efficient, transparent, and international standardized tests to assess the competency of candidates for admission.
- 2. To undertake research on educational, professional, and testing systems to identify gaps in the knowledge systems and take steps for bridging them.
- 3. To produce and disseminate information and research on education and professional development standards.

The National Testing Agency (NTA) has been entrusted by the Ministry of Education and University Grants Commission (UGC), with the task of conducting CUET (PG)-2025 for Central Universities, State Universities, and other Participating Universities/Institutions/Organizations.



1.2. About Central Universities (CUs)

Central Universities or Union Universities in India are established by an Act of Parliament and are under the purview of the Department of Higher Education in the Ministry of Education. In general, Universities in India are recognized by the University Grants Commission (UGC), which draws its power from the University Grants Commission Act, 1956. Central universities, in addition, are covered by the Central Universities Act, 2009, which regulates their purpose, powers, governance, etc.

1.3. About Common University Entrance Test (CUET (PG) - 2025)

The Common University Entrance Test (CUET) is being introduced for admission into PG programmes in Central and participating Universities for the academic session 2025-26. The Common University Entrance Test (CUET) will provide a common platform and equal opportunities to candidates across the country, especially those from North-East and from rural and other remote areas, and help to establish better connect with the Universities. A single Examination will enable the Candidates to cover a wide outreach and be part of the admissions process to various Central Universities and other Participating Universities.

The CUET (PG) - 2025 scores will be used for admissions in the PG programmes of HEIs in the next academic session, 2025-26.

1.4. Role of NTA

The Role of NTA is confined to the registration of candidates, the conduct of the test, hosting answer keys, inviting challenges, finalizing Answer Keys, preparing and declaring results, and hosting scorecards. A merit list will be prepared by participating Universities/Organizations. Universities may conduct their individual counselling based on the score card of CUET (PG)-2025 provided by NTA.

The letters/e-mails/grievances/queries/RTI applications/Court cases pertaining to admission related matters/procedures will not be entertained by NTA. The same may be addressed to the concerned University.

CHAPTER – 2 EXAMINATION SCHEME

2.1. Mode of Examination

CUET (PG) - 2025 will be conducted in Computer-Based Test (CBT) mode.

2.2. Medium of Question Papers

The medium of the Question Paper for CUET (PG)-2025 will be **English and Hindi (Bilingual)** except for languages, M. Tech/Higher Sciences, and Acharya papers (except *Hindu Studies, Baudha Dharshan, and Indian Knowledge System*).

Please note that for the correctness of the questions in all the question papers, the English version will be taken as final except in language and Sahitya papers.

Medium of Language Papers:

- i. Language papers will be in the respective language of the subject, except for **Linguistics**, which will be in **English**.
- ii. Papers for M. Tech/Higher Sciences will only be in English.
- iii. Acharya Papers will be in Sanskrit, except for the subjects Hindu Studies, Indian Knowledge System, and Baudha Darshan, which will be in English.
- iv. Papers for **Humanities**, **Sciences**, and **Common Subjects** will be bilingual (English and Hindi).

2.3. Structure of Examination

The following is the structure of the Examination for CUET (PG) -2025:

- Choice of Question Paper Codes: Candidates may select up to four question paper codes from the list provided below.
- 2. **Medium of Comprehension in General Paper**: The comprehension section in the General Paper will be available in either English or Hindi, based on the candidate's preference indicated during registration.
- 3. Examination Duration: The duration of the examination will be 90 minutes.
- 4. Number of Questions: Each question paper will comprise 75 questions.

5. Marking Scheme:

- i. Each question carries 04 (four) marks.
- ii. For each correct response, the candidate will get 04 (four) marks.
- iii. For each incorrect response, 01 (one) mark will be deducted from the total score.
- *iv.* Unanswered/unattempted responses will be given no marks.
- v. To answer a question, the candidate needs to choose one option as the most appropriate option.

- vi. However, after the process of Challenges of the Answer Key, in case there are multiple correct options or changes in the key, only those candidates who have attempted it correctly as per the Final Answer Key will be awarded marks.
- *vii*. In case a Question is dropped due to some technical error, full marks shall be given to all the candidates irrespective of whether they have attempted it or not.
- 6. Shifts: The examination will be conducted in 2-3 shifts.
- 7. **Final Reference for Questions**: For question papers, except those related to language subjects and Acharya papers, the **English version** will be considered final in case of any discrepancies.
- 8. **Syllabus Availability**: The syllabus for all question paper codes is available on the official website. All candidates are advised to go through the syllabus and prepare accordingly.

CUET(PG) List of Question Paper Codes with Courses					
	Common				
S. No	QP Code	Programmes			
1	COQP01	Agri-Business Management etc.			
2	COQP02	Applied Geography / Geoinformatics			
3	COQP03	B.Ed., B.EdM.Ed. Integrated, B.Ed. (HI), B.Ed. (ID), B.Ed. (VI), Lifelong Learning and Extension etc.			
4	COQP04	B.Ed. Humanities and Social Sciences			
5	COQP05	B.Ed. Languages			
6	COQP06	B.Ed. Science			
7	COQP07	B.Ed. Mathematics			
8	COQP08	Commerce			
9	COQP09	Disaster Studies			
10	COQP10	Economics			
11	COQP11	General			
12	COQP12	General - Management			
13	COQP13	Library and Information Science			
14	COQP14	L.L.M.			
15	COQP15	M.Ed.			
16	COQP16	M.A. Education			
17	COQP17	Mass Communication and Journalism			
18	COQP18	Physical Education			
19	COQP19	Public Health			
20	COQP20	Sports - Physiology, Biochemistry, Nutrition, Biomechanics etc.			
21	COQP21	Yoga			
22	COQP22	Healthcare & Hospital Management			
	Languages				
S. No	QP Code	Programmes			
1	LAQP01	English			
2	LAQP02	Hindi			
3	LAQP03	Sanskrit			
4	LAQP04	Linguistics			

5	LAQP05	Arabic
6	LAQP06	Assamese
7	LAQP07	Bengali
8	LAQP08	Bhutia
9	LAQP09	Chinese
10	LAQP10	French
11	LAQP11	Garo
12	LAQP12	German
13	LAQP13	Gujarati
14	LAQP14	Hispanic
15	LAQP15	Japanese
16	LAQP16	Kannada
17	LAQP17	Kashmiri
18	LAQP18	Khasi
19	LAQP19	Kokborok
20	LAQP20	Korean
21	LAQP21	Lepcha
22	LAQP22	Limbu
23	LAQP23	Malayalam
24	LAQP24	Manipuri
25	LAQP25	Marathi
26	LAQP26	Nepali
27	LAQP27	Odia
28	LAQP28	Pali
29	LAQP29	Pashto
30	LAQP30	Persian
31	LAQP31	Prakrit
32	LAQP32	Prayojanmoolak Hindi (Patrakarita)
33	LAQP33	Punjabi
34	LAQP34	Russian
35	LAQP35	Tamil
36	LAQP36	Telugu
37	LAQP37	Urdu
38	LAQP38	Urdu Journalism
39	LAQP39	Indo-Tibetan
40	LAQP40	Santali
41	LAQP41	Italian
~ -		Science
S. No	QP Code	Programmes
1	SCQP01	Agricultural Science
2	SCQP02	Agro-forestry
3	SCQP03	Microbiology/Applied Microbiology

4 SCQP04 Architecture and Planning 5 SCQP05 Biochemistry 6 SCQP06 Bioinformatics 7 SCQP07 Botany 8 SCQP08 Chemistry	
6 SCQP06 Bioinformatics 7 SCQP07 Botany	
7 SCQP07 Botany	
1 8 1 SCOPO8 1 Chemistry	
9 SCQP09 Computer Science / Information Technology / Artificial Intelligence	ce
10 SCQP10 Criminology	
11 SCQP11 Environmental Sciences/Studies	
12 SCQP12 Food Science and Technology	
13 SCQP13 Forensic Science.	
14 SCQP14 Geology / Applied Geology	
15 SCQP15 Geophysics	
16 SCQP16 Horticulture	
17 SCQP17 Life Science	
18 SCQP18 Material Science	
19 SCQP19 Mathematics, Applied Mathematics, Electronics	
20 SCQP20 Medical Laboratory Technology, Medical Physics, etc.	
21 SCQP21 MPT/Master in Respiratory Theory (MRT)	
22 SCQP22 Nanoscience/Integrative Biosciences	
23 SCQP23 Pharmacy	
24 SCQP24 Physics	
25 SCQP25 Plant Biotechnology	
26 SCQP26 Soil Science	
27 SCQP27 Statistics	
28 SCQP28 Zoology	
29 SCQP29 Atmospheric Science	
30 SCQP30 Animal Science (Poultry)	
Humanities	
S. No QP Code Programmes	
1 HUQP01 Ancient Indian History, Culture and Archaeology	
2 HUQP02 Anthropology	
3 HUQP03 Applied Arts	
4 HUQP04 Art and Aesthetics	
5 HUQP05 Dance	
6 HUQP06 Development and Labour Studies	
7 HUQP07 Fine Arts	
8 HUQP08 Geography	
9 HUQP09 History	
10 HUQP10 History of Art	
11 HUQP11 Home Science	

10	IIIIOD12	M : W + 1/0 - /:
12	HUQP12	Music- Karnatak/Carnatic
13	HUQP13	Museology
14	HUQP14	Music – Hindustani
15	HUQP15	Painting
16	HUQP16	Philosophy
17	HUQP17	Plastic Arts
18	HUQP18	Political Science
19	HUQP19	Pottery and Ceramics
20	HUQP20	Psychology / Applied Psychology Social Work
21 22	HUQP21	
23	HUQP22 HUQP23	Sociology Taytila Dagian
24	HUQP24	Textile Design Theatre
25	HUQP25	Music- Percussion
26	HUQP26	Rabindra Sangit
20	HUQF20	
0.37	OP C	M.Tech./ Higher Sciences
S. No	QP Code	Programmes
1	MTQP01	Chemical, Thermal and Polymer Engineering
2	MTQP02	Civil, Structural and Transport Engineering
3	MTQP03	Dairy Technology
4	MTQP04	Data Science, Artificial Intelligence, Cyber Security and Computer Science, Engineering/Technology
5	MTQP05	Electronics, Communication and Information Engineering,
6	MTQP06	Food Engineering and Technology
7	MTQP07	Mechanical Engineering
8	MTQP08	Nano Science/Nano Technology
9	MTQP09	Nanoelectronics/Material Sciences
10	MTQP10	Electrical, Power, and Energy Engineering
11	MTQP11	Water Engineering and Management
12	MTQP12	Textile Engineering
		Acharya
S. No	QP Code	Programmes
1	ACQP01	Shiksha Shastri B.Ed.
2	ACQP02	Shiksha Acharya M.Ed.
3	ACQP03	Agama
4	ACQP04	Baudha Darshan / Buddhist Studies (Trilingual - Hindi/Sanskrit/English)
5	ACQP05	Dharma Shastra, Vastu and Paurohitya
6	ACQP06	Dharma Vijnan
7	ACQP07	Dharmashastra
8	ACQP08	Hindu Studies (Bilingual - Hindi/English)
9	ACQP09	Indian Knowledge System (Trilingual - Hindi/Sanskrit/English)
10	ACQP10	Jain Darshan
11	ACQP11	Jyotish - Falit
11 12		Jyotish - Falit Jyotish - Ganit

14	ACQP14	Nyaya Vaisheshika
15	ACQP15	Phalita and Siddantha Jyotisha
16	ACQP16	Puranetihas
17	ACQP17	Rigveda
18	ACQP18	Sahitya
19	ACQP19	Sahitya (Alankara and Kavya Varga)
20	ACQP20	Samveda
21	ACQP21	Shukla Yajurveda
22	ACQP22	Veda etc.
23	ACQP23	Vedanta
24	ACQP24	Vedanta, Sarvadarshan, Mimansa, Nyaya etc.
25	ACQP25	Vyakaran
26	ACQP26	Vyakarana and Sabdabodha Systems

^{*}Examination will be conducted on multiple days in 2-3 shifts per day, schedule and datesheet will be available on the website. Keep viewing it for updates.

Very Important:

Applicants are to check the course, its eligibility, and QP code carefully from the website, as similar courses are being evaluated under various question paper codes by different universities. e.g. Hindu Studies.

Applicants are solely responsible for choosing the correct question paper code.

2.4. Syllabus of CUET (PG) - 2025:

The syllabus for Question papers will be available on the NTA Website https://exams.nta.ac.in/CUET-PG/

CHAPTER – 3 ELIGIBILITY AND QUALIFICATIONS

3.1. AGE LIMIT

- 1. Age Limit: There is no age limit for candidates appearing in the CUET (PG)-2025 examination.
- 2. Educational Qualification: Candidates who have:
 - i. Passed a Bachelor's degree or equivalent examination, or
 - ii. Appearing in Bachelor's degree/equivalent examination in 2025, are eligible to appear in CUET (PG) 2025.
- 3. University-Specific Age Criteria: Admission to university will be subject to compliance with the age criteria, if any, prescribed by that specific university.

Candidates are advised to verify the age requirements of the university they wish to apply to before submitting their applications.

Note:

- For admission to Universities through CUET (PG) 2025, the existing policies regarding quota, category, relaxation, reservations, qualification, subject combinations, preferences, etc. of the respective University shall be applicable.
- As the eligibility criteria for admission may be unique for every University, the candidates
 are advised to visit the University website to which they are applying for their respective
 programmes.
- Candidates are advised to satisfy themselves before applying that they possess the eligibility criteria laid down by the University they are applying to.
- Mere appearance in the Entrance Test or securing pass marks at the test does not entitle a candidate to be considered for admission to the Programme unless he/she fulfills the Programme-wise eligibility conditions of the University they are applying to.

CHAPTER – 4 RESERVATIONS

4.1 Reservations

Indian nationals belonging to certain categories are admitted under the seats reserved for them in accordance with the rules prescribed by the Government of India. Indian nationals belonging to certain categories (OBC-NCL, Gen-EWS, SC, ST) are admitted under the seats reserved for them in accordance with the rules prescribed by the Government of India.

However, in the case of the participating Universities, the reservation policy of the respective state shall be applicable.

NOTE: Reservation details are to be provided by the admitting Universities/Institutions. NTA has no role in it.

4.2 Provisions relating to Persons with Disability (PwD)/ Persons with Benchmark Disability (PwBD):

4.2.1 The Rights of Persons with Disabilities Act, 2016:

The Gazette of India, Extraordinary Part-II Section 1, Ministry of Law and Justice (Legislative Department) New Delhi dated 28 December 2016 on "The Rights of Persons with Disabilities Act, 2016. The relevant paragraphs of the above Gazette Notification for consideration are as under: -

Chapter 1.

Para 2 (r) "person with benchmark disability" means a person with not less than forty percent of a specified disability where specified disability has not been defined in measurable terms and includes a person with disability where specified disability has been defined in measurable terms, as certified by the certifying authority;

Para 2 (s) "person with a disability" means a person with long-term physical, mental, intellectual, or sensory impairment which, in interaction with barriers, hinders his full and effective participation in society equally with others;

Para 2 (zc) "specified disability" means the disabilities as specified in the Schedule; (Annexure - IV)

4.2.2 Office Memorandum dated 29 August 2018:

Ministry of Social Justice & Empowerment, Govt. of India, Office Memorandum No. F. No. 34-02/2015-DD-III dated 29 August 2018 for conducting written examination for persons with specified disabilities covered under the definition of Section 2(r) of the RPwD Act, 2016. The relevant paragraphs of the above Office Memorandum for consideration are as under:

Para IV. The facility of Scribe/Reader/Lab Assistant should be allowed to any person with benchmark disability as defined under section 2(r) of the RPwD Act, 2016, and has limitation in writing including that of speed if so desired by him/her.

In the case of persons with benchmark disabilities in the category of blindness, locomotor disability (both arm affected-BA), and cerebral palsy, the facility of scribe/reader/lab assistant shall be given, if so desired by the person.

In the case of another category of persons with benchmark disabilities, the provision of a scribe/reader/lab assistant can be allowed on the production of a certificate to the effect that the person concerned has physical limitations to write, and a scribe is essential to write the examination on his behalf, from the Chief Medical Officer/Civil Surgeon/Medical Superintendent of a Government health care institution as per proforma at Annexure - IV.

In case the candidate is allowed to bring his own scribe, the qualification of the scribe should be one step below the qualification of the candidate taking the examination. The person opting for their own scribe should submit details of their own scribe as per proforma in Appendix IV.

4.2.3 Office Memorandum dated 10 August 2022:

Ministry of Social Justice & Empowerment, Govt. of India, Office Memorandum No F. No. 29-6/2019-DD-III dated 10 August 2022 for conducting written examination for persons with specified disabilities covered under the definition of Section 2(s) of the RPwD Act, 2016 but not covered under the definition of Section 2(r) of the said Act, i.e. person having less than 40% disability and having difficulty in writing. The relevant paragraphs of the above Office Memorandum for consideration are as under: -

Para 3(b). The facility of scribe and/or compensatory time shall be granted solely to those having difficulty in writing subject to the production of a certificate to the effect that the person concerned has limitation to write and that scribe is essential to write the examination on his/her behalf from the competent medical authority of a Government healthcare institution as per proforma at Annexure V.

Para 3 (c). The medical authority for the purpose of certification as mentioned above should be a multi-member authority comprising the following: -

- i. Chief Medical officer/Civil Surgeon /Chief District Medical Officer, Chairperson
- ii. Orthopaedic/PMR specialist
- iii. Neurologist, if available*
- iv. Clinical Psychologist/Rehabilitation Psychologist/ Psychiatrist/Special Educator
- v. Occupational therapist, if available*
- vi. Any other expert based on the condition of the candidate may be nominated by the Chairperson.

(* the Chief Medical Officer/Civil Surgeon/Chief District Medical Officer may make full efforts for inclusion of neurologists, occupational therapists from the nearest District or the Medical College/Institute if the same is not available in the District)"

The candidate should fill up the details of the scribe as per the undertaking proforma in Annexure VI.

4.2.4 Scribe and Compensatory Time

- 1. The candidate should have the discretion of opting for his own scribe/reader/lab assistant or request the Examination Body for the same. The examining body may also identify the scribe/reader/lab assistant to make panels at the District / Division / State level as per the requirements of the examination. In such instances, the candidates should be allowed to meet the scribe two days before the examinations so that the candidates get a chance to check and verify whether the scribe is suitable or not.
- 2. The word "extra time or additional time" that is being currently used should be changed to "compensatory time" and the same should not be less than 20 minutes per hour of examination for persons who are allowed the use of scribe/reader/lab assistant. All the candidates with benchmark disabilities who are eligible for availing the facility of scribe in terms of guidelines vide para IV of Para 2.2.2 above may be allowed additional time of a minimum of one hour for examination of 3 hours duration whether they use the facility of scribe or not. In case the duration of the examination is less than an hour, then the duration of additional time should be allowed on a pro-rata basis. Additional time should not be less than 5 minutes and should be in the multiple of 5".

Note – Both the guidelines i.e. dated 29 August 2018 (for PwBDs) and dated 10 August 2022 (for PwDs) have other important aspects such as allowing the use of assistive devices, proper seating arrangement, accessibility of examination centres, etc. which will be followed.

The scribe will help the Candidate in reading the questions and/or key in the answers as per the directions of the Candidate. A scribe will NEITHER explain the questions NOR suggest any solution to the Candidate.

It is to be noted that the Scribe will be provided by the National Testing Agency (NTA) if requested by the Candidate.

If it is found at any stage that a candidate has availed the services of a scribe and/or availed the compensatory time but does not possess the extent of disability that warrants the use of a scribe and/or grant of compensatory time, the candidate will be excluded from the process of evaluation, ranking, counseling, and admission. In case such a candidate has already been admitted to any Institution, the admission of the candidate will be cancelled.

Physical Disability certificate (Unique Disability Identification (UDID)) issued by the notified medical authority needs to be uploaded in the Online Application Form of CUET (PG) – 2025.

Note – *4.1:* The NTA does not guarantee any change in the category or sub-category (PwD/PwBD status) after the submission of the Online Application Form, and in any case, no change will be entertained by the NTA after the declaration of NTA Score for CUET (PG) - 2025. Therefore, the candidates are advised to fill in the category/sub-category column very carefully.

Note - *4.2:* The extent of "specified disability" in a person shall be assessed in accordance with the "Guidelines for the purpose of assessing the extent of specified disability in a person included under the Rights of Persons with Disabilities Act, 2016.

Note – **4.3:** Candidates must note that the benefit of reservation will be given to them subject to verification of documents. If it is discovered at any stage that a candidate has used a false/fake/incorrect document or has furnished false, incorrect, or incomplete information, in order to avail the benefit of reservation, then such a candidate shall be excluded from all admission processes. In case such a candidate has already been given admission, the admission shall stand cancelled.

4.3 Reservation Policy of State Government

In the case of the Institutes run/aided/recognized by State Governments, the reservation policy of the respective State Governments shall be applicable.

Note – **4.5:** The benefit of reservation will be given only to those castes and tribes that are mentioned in the respective central list of corresponding states published by the Government of India (websites: http://socialjustice.nic.in and https://exams.nta.ac.in/CUET-PG/://ncst.nic.in).

CHAPTER – 5 CHOICE OF CITIES

The Cities where the CUET (PG) - 2025 will be conducted are given in **Appendix I**. While applying, candidates have to **select four cities of their choice based on their Permanent Address or Present Address**.

Efforts will be made to allot the city of examination to the candidates in order of choice opted by them in their online Application Form. **However, due to administrative/logistic reasons, a different city can be allotted.** Allotment of Centres will be done mostly in one of the preferred cities of the candidates and there will be no human intervention.

In case, there are very few candidates from a City, the NTA reserves the right to merge cities.

The decision of the NTA regarding the allotment of the City/Centre shall be final. No further correspondence or request shall be entertained in such a case. **NTA** will not be responsible for any inconvenience due to the incorrect selection of cities by the candidates.

Choice of Test Centre Cities will be limited to the **State of Permanent Address or Present Address only**.

Note: All efforts will be made by NTA to consider the comfort and convenience of candidates, including PwD Candidates while allotting Centres.

CHAPTER -6 ADMIT CARD

e-Admit Card

- 1. The e-Admit Card would be issued provisionally to the candidates through the NTA website: https://exams.nta.ac.in/CUET-PG/_subject to the fulfillment of the eligibility conditions and receipt of the prescribed application fee by NTA.
- 2. The candidate has to download the Admit Card from the NTA website. The candidate will appear in the examination at the given Centre on the date and shift/timing as indicated in his/her e-Admit Card. No intimation regarding the release of the Admit card will be sent through mail etc. No candidate will be allowed to appear at the examination Centre, on the date and shift/time other than that allotted to him/her in his/her Admit Card.

In case a candidate is unable to download his/her Admit Card from the website, he/she should approach the NTA Help Line Number: 011-40759000 between 10.00 am to 5.00 pm.

- 3. In case of any discrepancy in the particulars of the candidate or his/her photograph and signature shown on the e-Admit Card and Confirmation Page, the candidate may immediately approach the NTA Help Line between 10.00 am to 5.00 pm. In such a case, the candidate would appear in the examination with the already downloaded Admit Card. However, NTA will take necessary action to make corrections in the record later.
- 4. The timing for downloading the Admit Card for the exam will be announced on the NTA website https://exams.nta.ac.in/CUET-PG/
- 5. The candidates are advised to read the instructions on the Admit Card carefully and strictly follow them during the examination.
- 6. No re-exam would be conducted.

Note:

- a. The Candidates may please note that Admit Cards will not be sent by post or email.
- b. In no case, the duplicate Admit Card for CUET (PG) 2025 would be issued at the Examination Centres.
- c. The candidates must not mutilate the Admit Card or change any entry made therein.
- d. Candidates are advised to preserve their Admit Cards in good condition for future reference.
- e. No Admit Card shall be issued to the candidates whose applications are found to be incomplete for any reasons (including indistinct/ doubtful photographs/unsigned Applications) or who do not fulfill the eligibility criteria for the examination.
- f. Issue of Admit Cards, however, shall not necessarily mean acceptance of eligibility which shall be further scrutinized at subsequent stages of the admission process.

CHAPTER – 7 SCHEDULE OF EXAMINATION

	This will be intimated on the NTA website			
Dates of Examination	(The exact Date, Shift, Subject, and City of Examination will be made			
	available to the Candid	lates on their Admit Card	ds)	
Mode of Examination	"Computer Based Test	(CBT)" mode		
Shift	Shift-1	Shift-2	Shift-3	
Timing of Examination	This	will be intimated later o	n.	
	1 Hour and 30	1 Hour and 30	1 Hour and 30	
Duration of Examination		minutes	minutes	
	minutes (90 Minutes)	(90 Minutes)	(90 Minutes)	
*Note: Compensatory time j	for PwBD Candidates o	f 20 minutes for every o	ne-hour examination	
Entry in the Examination				
Centre/Hall/Room,				
frisking, biometric				
registration/ record of				
manual attendance by				
Invigilator, document				
verification/cross-				
checking of Admit Card,				
signature, and photo	TO A STATE OF THE	11.1		
match to be completed by	Th	is will be intimated later	on.	
Invigilator, etc.				
Instructions by the				
Invigilator(s)	gilator(s)			
Candidates log in to read				
instructions.				
Test Commences				
Test Concludes				

CHAPTER – 8 IMPORTANT INSTRUCTIONS FOR THE CANDIDATES

- 1. Candidates are advised to report at the Examination Center well in time i.e., about **90 Minutes before** the commencement of the examination.
- 2. Candidates should take their seats immediately after the opening of the Examination Hall. If the candidates do not report in time due to any reason, they are likely to miss some of the important instructions to be announced in the Examination Rooms/Halls. NTA shall not be responsible for any delay.
- 3. The candidate must show, on-demand, the Admit Card downloaded/printed from the NTA website for admission in the examination room/hall. The Test Centre Staff on duty is authorized to verify the identity of candidates and may take steps to verify and confirm the identity credentials. Candidates are requested to extend their full cooperation.
- 4. A candidate who does not possess a valid Admit Card and authorized Photo ID shall not be permitted to take the examination under any circumstances by the Centre Superintendent.
- 5. A seat indicating Roll Number will be allotted to each candidate. Candidates should find and sit in their allocated seats only. In case a candidate ventures to change his/her seat and does not sit on the seat allotted to him/her could face cancellation of candidature. No plea would be entertained in this regard.
- 6. The candidate should ensure that the Question Paper available on the computer is as per his/her opted subject indicated in the Admit Card. In case, the subject of the Question Paper is other than his/her opted subject, the same may be brought to the notice of the Invigilator concerned.
- 7. The candidates may approach the Centre Superintendent/Invigilator in the room for any technical assistance, first aid emergency, or any other information during the course of the examination. For any queries or issues regarding the Computer-Based Test, the candidates may contact on Helpline Numbers available on the Common University Entrance Test website.
- 8. In case a candidate, by furnishing false information, appears in more than one shift/date, his candidature will be cancelled and his result will not be declared.
- 9. For those who are unable to appear on the scheduled date of the test for any reason, a re-test shall not be held by the NTA under any circumstances.

Note:

- 1. Candidates shall appear at their own cost at the Centre on the Date, Subject, and timing of the Examination as indicated in their Admit Card issued by the NTA.
- 2. Under no circumstances the choice of cities for the Centre and timing of examination provided in the Admit Card be changed.

Candidates **MUST** bring the following documents on the day of examination at the test centre. Candidates who will not bring these will not be allowed to sit in the examination.

- a. Print copy of Admit Card along with Self Declaration (Undertaking) downloaded from the NTA Website (a clear printout on A4 size paper) duly filled in.
- b. One passport size photograph (same as uploaded on the Online Application Form) for pasting on the specific space in the Attendance Sheet at Centre during the examination.
- c. Any one of the authorized photo IDs (must be original, valid, and non-expired) University/College Identity Card/ PAN card/ Driving License/ Voter ID/ Passport/ Aadhaar Card (With photograph)/E-Aadhaar with photograph/ Ration Card with photograph/ University Admit Card with photograph/ Bank Passbook with Photograph.
- d. PwBD certificate issued by the authorized medical officer, if claiming the relaxation under PwBD category

or

PwBD Certificate regarding physical limitation in an examination to write as per Annexures given in Information Bulletin, if claiming the relaxation under PwBD category.

e. A simple transparent Ball Point Pen.

ROUGH WORK

All calculations/writing work is to be done only in the Rough Sheet provided in the Examination Room/Hall at the Test Centre and on completion of the test, candidates must hand over the Rough Sheets to the Invigilator on duty in the Room/Hall.

CHAPTER – 9 UNFAIR MEANS PRACTICES AND BREACH OF EXAMINATION RULES

9.1 Unfair Means Practices and Breach of Examination Rules

Definition: Unfair Means practices refer to any activity or action that gives a candidate an unfair advantage over others during an examination. As per the **Public Examination (Prevention of Unfair Means Act, 2024)**, the following actions are considered Unfair Means practices:

- a) Possession of Prohibited Items: Being in possession of any prohibited item or article that can be used for unfair practices. This includes but is not limited to, stationery items, communication devices, accessories, eatables, ornaments, or any material (whether relevant or not) related to the examination.
- b) **Impersonation**: Engaging someone to write the examination on the candidate's behalf (either physical or virtual impersonation) or preparing material to aid copying during the examination.
- c) Wrong Examination Centre: Attempting to write the examination at a centre other than the one allotted to the candidate.
- d) **Violation of Examination Rules**: Disregarding any examination rules or directives issued by NTA in relation to the **CUET(PG) 2025**.
- e) **Assisting Malpractices**: Helping other candidates to engage in malpractices, or giving/receiving assistance in any form, directly or indirectly, or attempting to do so.
- f) **Unauthorized Communication**: Attempting to contact or communicate with any person other than examination staff during the examination, whether physically or through any electronic means.
- g) **Threatening Officials or Candidates**: Threatening any examination official or other candidates connected with the conduct of the examination.
- h) **Use of Undesirable Methods**: Using or attempting to use any unauthorized or illegal methods to influence the examination.
- i) **Manipulation of Examination Documents**: Fabricating or manipulating any official documents related to the examination, such as Confirmation Page, Application Form, Admit Cards, Score Card, Rank Letters, Self-Declaration forms, etc.
- j) Forceful Entry or Exit: Forcibly entering or exiting the examination centre or hall.
- k) Use of Electronic Devices: Using or attempting to use any electronic device after entering the examination centre, which is prohibited under examination guidelines.
- l) **Affixing Morphed Documents**: Affixing or uploading false, altered, or morphed photographs or signatures on the application form, admit card, or any related documents.

- m) **Disrupting Examination Process**: Creating obstacles or disturbances that interfere with the smooth and fair conduct of the examination.
- n) **Misuse of Scribe or Compensatory Time**: Availing of a scribe and/or compensatory time without fulfilling the required criteria and proper documentation justifying such a request.
- Other Malpractices: Engaging in any other malpractices, whether explicitly listed here or determined by NTA, that fall under Unfair Means as per the Public Examination (Prevention of Unfair Means Act, 2024).

9.2. Punishment for Unfair Means Practices

As per the **Public Examination (Prevention of Unfair Means Act, 2024)**, if a candidate is found to have engaged in any of the above-mentioned practices during, before, or after the examination, they shall be treated as having committed an **Unfair Means (UFM) offense** and will be subject to the following penalties:

- **Debarment**: The candidate shall be debarred from appearing in future public examinations for a period of **3 years**.
- Criminal Action: The candidate shall be liable for criminal action in accordance with the provisions of the law.
- Other Disciplinary Actions: Any additional action deemed appropriate by the examination authorities, in line with the severity of the offense, may also be taken, including cancellation of examination results or other administrative actions.

These provisions aim to ensure the integrity and transparency of the examination process and provide a fair environment for all candidates, as per the regulations outlined in the Public Examination (Prevention of Unfair Means Act, 2024)

Disclaimer- The decision of NTA shall be final and binding for declaration of any person / candidate guilty of foregoing or such offence as shall be classified as Unfair Means Case (UFM).

CHAPTER – 10 DISPLAY OF ANSWER KEY FOR CHALLENGE

10.1 DISPLAY OF ANSWER KEY FOR CHALLENGES

- 1.The NTA will display the Provisional Answer Key of the questions on the NTA website: https://exams.nta.ac.in/CUET-PG/, with a Public Notice, issued to this effect on the said website, to provide an opportunity for the candidates to challenge the Provisional Answer Keys with a non-refundable online payment of ₹ 200/- per question challenged as processing charges. The provisional Answer Keys are likely to be displayed for two to three days.
- 2.Only paid challenges made during the stipulated time through the key challenge link will be considered. Challenges without justification/evidence and those filed on any other medium other than the prescribed link will not be considered.
- 3.The decision of NTA on the challenges shall be final and no further communication will be entertained. NTA will not inform the Candidates individually about the outcome of the challenges made.
- 4. The subject experts will examine all the challenges received and then a final answer key will be displayed and declared.
- 5. The result will be compiled based on the final answer key declared. No grievance with regard to answer key(s) after the declaration of the result/NTA Score of CUET (PG) 2025 will be entertained.

10.2 DISPLAY OF RECORDED RESPONSES

The NTA will display the recorded responses and Question Paper attempted by the candidates on the NTA website https://exams.nta.ac.in/CUET-PG/ prior to the declaration of the result/NTA Score. The recorded responses are likely to be displayed for two to three days.

10.3 MARKING SCHEME OF EXAMINATION

For Multiple Choice Questions: To answer a question, the candidates need to choose one option corresponding to the correct answer or the most appropriate answer. However, if any anomaly or discrepancy is found after the process of challenges of the key verification, it shall be addressed in the following manner:

- (i) Correct answer or the most appropriate answer: Four marks (+4)
- (ii) Any incorrect option marked will be given minus one mark (-1).
- (iii) Unanswered/Marked for Review will be given no mark (0).
- (iv) If more than one option is found to be correct, then Four marks (+4) will be awarded to only those who have marked any of the correct options.
- (v) If all options are found to be correct, then Four marks (+4) will be awarded to all those who have attempted the question.
- (vi) If none of the options is found correct or a Question is found to be wrong or a Question is dropped, then all candidates who have appeared will be given four marks (+4).

CHAPTER – 11 CUET (PG) - 2025 NTA SCORE FOR ADMISSIONS IN PARTICIPATING UNIVERSITIES

11.1 CUET (PG) - 2025 NTA SCORE

- a) The NTA Score of CUET (PG) 2025 would be valid for admission to the **academic year 2025-26** only.
- b) Scores and candidate data would be shared with all the participating Universities/ Institutions.
- c) Evaluation of multiple-choice questions of all the Test Papers will be carried out using final answer keys and the raw (actual) marks obtained by a candidate will be considered further for computation of the result of CUET (PG)-2025.
- d) For preplanned multi-shift papers, raw (actual) marks obtained by the candidates in different shifts/sessions will be converted to NTA Score.

11.2. RE-EVALUATION / RE-CHECKING OF RESULT

- a) The result for CUET (PG) 2025 will be processed based on the Final Answer Keys verified by the experts after the challenges. No grievance with regard to Final Answer Key(s) after the Declaration of Result of CUET (PG) 2025 will be entertained.
- b) The marks obtained by a candidate will be considered further for computation of the result of CUET (PG) 2025.
- c) There shall be **no re-evaluation/re-checking of the result**. No correspondence in this regard shall be entertained.
- d) No Score Card will be dispatched to the candidates and the candidates are advised to download their Score Cards for CUET (PG) 2025 from the website: https://exams.nta.ac.in/CUET-PG/

11.3. ADMISSIONS

- a) Merely appearing in CUET (PG) 2025 does not confer any right to the candidate for admission to the desirous University.
- b) The selection and admission would be subject to fulfilling the admission criteria, eligibility, rank in the merit list, medical fitness, verification of original documents, and such other criteria as may be prescribed by the University, the candidate is applying for.
- c) Admissions are handled at the level of the Central and Participating Universities for their respective programmes. After the declaration of the CUET (PG) 2025 result by NTA, the

respective Universities will declare the counselling/ admission schedule and merit list based on the CUET (PG) - 2025 score and the other criteria of the respective University. For all admission-related procedures/queries, the candidates are advised to refer to the website of the University they have applied for admissions.

d) NTA has no role in the selection process - transfer/cancellation/ conversion of seats and admission of CUET (PG) 2025 candidates in the CUET - (PG) courses and refund of fees paid by them to Counseling Authorities/ Admission, etc.

The letters/e-mails/grievances/queries/RTI applications/Court cases pertaining to admission related matters/procedures will not be entertained by NTA. The same may be addressed to the concerned University.

CHAPTER – 12 MISCELLANEOUS

12.1. CORRESPONDENCE WITH NTA

All the correspondence should preferably be addressed by e-mail. The email query shall be addressed only if it is not anonymous and contains the name, postal address, and contact number of the sender. An email containing vague or general queries and other queries as contained in the Information Bulletin shall not be entertained. Queries shall not be entertained from a person claiming to be representatives, associates, or officiates of the applicant candidate. The following information shall not be revealed by phone or email:

- a. Internal documentation/status.
- b. The internal decision-making process of NTA. Any claim/counterclaim thereof.
- c. Dates and venue of internal meetings and/or name of the staff/officers dealing with it.
- d. Any information which cannot be revealed in the opinion of NTA.

12.2. WEEDING OUT RULES

The record of Common University Entrance Test CUET (PG) - 2025 will be preserved up to **90 days from the date of declaration of the result.**

12.3. LEGAL JURISDICTION

All disputes pertaining to the conduct of the CUET (PG) – 2025 Examination including Results shall fall within the jurisdiction of Delhi/New Delhi only. Further, any grievance/representation arising out of the Result shall be entertained only when raised within 30 days from the declaration of the result. Further, the copy of the Legal Notice or Writ Petition/Petition/Appeal/Reply may be served to NTA only through: legal@nta.ac.in

12.4. RTI

Information uploaded on the website shall not be provided to the candidate or any other person under R.T.I. Act, 2005. The information uploaded on the website shall remain for a specific period only. Therefore, the candidates are advised to download the uploaded information and keep it with them for the future. In due course of examination or the midway of process, neither any application under the Right to Information Act, 2005 shall be entertained nor information will be provided.

		Annexure-I
	Government of	
	(Name and Address of the authority issuing the certificate) INCOME AND ASSET CERTIFICATE TO BE PRODUCED BY ECONO WEAKER SECTIONS Certificate No.	MICALLY Date:
1.	This is to certify that Shri/Smt./Kumari son/daughter/wife of	
	This is to certify that Shri/Smt./Kumari son/daughter/wife of permanent resident of, Village/Street Post Office in the State/Union Territory Pin Code	District
	in the State/Union Territory Pin Code	whose
	photograph is attested below belongs to Economically Weaker Sections, since the income* of his/her "family"** is below Rs. 8 lakh (Rupees Eight Lakh only) for the 2023-2025. His/her family does not own or possess any of the following assets***: I. 5 acres of agricultural land and above; II. Residential flat of 1000 sq. ft. and above; III. Residential plot of 100 sq. yards and above in notified municipalities; IV. Residential plots of 200 sq. yards and above in areas other than the notified municipalities.	e financial year
2.	Shri/Smt./Kumari belongs to the caste that is not recognized as a Schedule Tribe, and Other Backward Classes (Central List).	Schedule Caste,
	Signature with the seal of Officer	
Na	ame Designation	
	Recent Passport size attested bhotograph of the applicant. The income and assets of the families would be required to be certified by below the rank of Tehsildar	y an officer not

^{*} Note1: Income covered all sources i.e. salary, agricultural, business, profession, etc.

^{**} Note2: The term "Family" for this purpose includes the person, who seeks the benefit of reservation, his/her parents and siblings below the age of 18 years as also his/her spouse and children below the age of 18 years

^{***} Note3: The property held by a "Family" in different locations or different places/cities has been clubbed while applying the land or property holding test to determine EWS status

Annexure-II

OBC-NCL Certificate Format

FORM OF CERTIFICATE TO BE PRODUCED BY OTHER BACKWARD CLASSES (NCL)* APPLYING FOR ADMISSION TO CENTRAL EDUCATIONAL INSTITUTIONS (CEIS), UNDER THE GOVERNMENT OF INDIA

This is to certify	that Shri/Sm	t./Kum**	Son/	Daughter** of
Shri/Smt.**	of	Village/	Town**	
District/Division**	in the	ne State/Union Terr	itory	belongs to
the community that is recognized as a backward class under Government of				
India***, Ministry of	Social Justice	and Empowerment'	's Resolution No.	
dated	**** S	Shri/Smt./Kum.	-	and/or
	his/her family	ordinarily reside(s)	in the	•
District/Division of the	-			certify that he/she
does NOT belong to the			nentioned in Colum	in 3 of the Schedule
to the Government of Inc				
dated 08/09/93 which is modified vide OM No. 36033/3/2004 Estt. (Res.) dated 09/03/2004, further				
modified vide OM No. 36033/3/2004-Estt. (Res.) dated 14/10/2008, again further modified vide OM				
No.36036/2/2013-Estt (Res) dated. 30/05/2014, and again further modified vide OM No.				
36033/1/2013-Estt (Res) dated. 13/09/2017.				
,				
	District Ma	ngistrate / Deputy C	Commissioner / An	y other Competent
Authority				
Dated:				
~ 1				
Seal				
* * * * * * * * * * *		.4	1-4 41 C4	1 T int - C Ct-4in-
* Visit http://www.ncbc.	nic.in for the late	est guidelines and up	dates on the Centra	I List of State-wise
OBCs.	1/ > 1 · 1	1' 11		
** Please delete the word				
*** As listed in the Annexure (for FORM-OBC-NCL)				
**** The authority issuing the certificate needs to mention the details of the Resolution of the				
Government of India, in	which the caste o	f the candidate is me	entioned as OBC.	
NOTE				
NOTE:				
a) The town 'Outine	mily regides, rec	l hara xxill haxa tha	somo mooning so	n Section 20 of the
	•		same meaning as i	n Section 20 of the
Representation of	the reopie Act,	1930.		
b) The outhorities of	ammatant ta issa	Costo Cortificata a	no indicated balarre	
c) The authorities competent to issue Caste Certificates are indicated below:i. District Magistrate/ Additional Magistrate/ Collector/ Deputy Commissioner/ Additional				
		outy Collector/ Ist		

Divisional magistrate/ Taluka Magistrate/ Executive Magistrate/ Extra Assistant

Commissioner (not below the rank of Ist Class Stipendiary Magistrate).

- ii. Chief Presidency Magistrate / Additional Chief Presidency Magistrate / Presidency Magistrate.
- iii. Revenue Officer not below the rank of Tehsildar' and
- iv. Sub-Divisional Officer of the area where the candidate and/or his family resides.

ANNEXURE FOR FORM-OBC-NCL

Sl. No.	Resolution No.	Date of Notification
1	No.12011/68/93-BCC(C)	13.09.1993
2	No.12011/9/94-BCC	19.10.1994
3	No.12011/7/95-BCC	24.05.1995
4	No.12011/96/94-BCC	09.03.1996
5	No.12011/44/96-BCC	11.12.1996
6	No.12011/13/97-BCC	03.12.1997
7	No.12011/99/94-BCC	11.12.1997
8	No.12011/68/98-BCC	27.10.1999
9	No.12011/88/98-BCC	06.12.1999
10	No.12011/36/99-BCC	04.04.2000
11	No.12011/44/99-BCC	21.09.2000
12	No.12015/9/2000-BCC	06.09.2001
13	No.12011/1/2001-BCC	19.06.2003
14	No.12011/4/2002-BCC	13.01.2004
15	No.12011/9/2004-BCC	16.01.2006
16	No.12011/14/2004-BCC	12.03.2007
17	No.12011/16/2007-BCC	12.10.2007
18	No.12019/6/2005-BCC	30.07.2010
19	No. 12015/2/2007-BCC	18.08.2010
20	No.12015/15/2008-BCC	16.06.2011
21	No.12015/13/2010-BC-II	08.12.2011
22	No.12015/5/2011-BC-II	17.02.2014

Annexure III

SC/ST Certificate Format

FORM OF CERTIFICATE TO BE PRODUCED BY SCHEDULED CASTES (SC) A	AND
SCHEDULED TRIBES (ST) CANDIDATES	

					SCHI	EDULE	D TRIBES	S (ST) CA	ANDIDAT I	ES		
1)	This	is	to	•			Shrimati/				son/daughter*	of
				of V					District/Divi			_ of
	State/	Unio	n Te	rritory*			Schedul	led Caste	/ Scheduled	d Tribe* ur	nder :-	
							stes) Order,					
							bes) Order,					
							/ \		itories) Ord		1	
	* 1	he C	onst	itution (Schedu	iled Trib	oes) (Union	Territori	ies) Order,	1951 belon	gs to the	
		the H Hima Sche	Bomlachal	bay Red l Prades d Castes	organisa sh Act s and S	ation Ac , 1970, Schedule	ct, 1960, the North	he Punjal n-Eastern Orders (A	b Reorgani Areas (Re mendment)	sation Act eorganisati	ication Order) 19, 1966, the State on) Act, 1971, and the Schedu	e of the
	* T * T * T * T * T * T * T * T * T	The Country of the Co	Const Const Const Const Const Const Const Const Const Const Const	itution (luled Ca itution (Andamates and Dadra Pondic Uttar Fooa, Dagala Sikkim Sikkim Schedu Schedu	nan and I d Sched and Nag and Nag cherry) S Pradesh) Paman, a Daman, a and) Sched n) Sched n and Ka aled Cas aled Trib	Nicobar Isla luled Tribes gar Haveli) gar Haveli) Scheduled C Scheduled and Diu) Sc and Diu) Sc and Diu) Sc and Tribes luled Tribes ashmir) Sch stes) Order (ands) Sch s Order (A Schedule Schedule Schedule Castes Ord Tribes O Scheduled (C Scheduled (C Sc	Amendment of Castes Order, 1964; Order, 1967; Castes Order, 1970; 1978;	bes Order, 1970; der, 1962; der, 1968; der, 1968; der, 1968; der, 1989; 990; 991;		l by
2)	to Shr of Vi Territ / Sch	ri /Sh llage ory*_ nedul	rima/Tov	ati* vn* Γribe*	who	in in in it obelong State	father/m District/Div g to the Cast / Union	other* of vision* _ te / Tribe ^s Territory*	Shri /Shrir * which is re	mati /Kuma of the ecognized	es* Certificate iss ari* ae State State/Ur as a Scheduled Ca issued by	nion aste the
3)	Shri/	Shrii	mati/	Kumai	ri *		and	d / or* h	is / her* fa	amily ordin	narily reside(s)** f the State Ur	* in
	Villag	ge/To	wn*			of _			District/Di	ivision* o	f the State Un	nion
	Territ	ory*										

		Signature:
		Designation:
Place:	State/Union Territory*	(With seal of the Office)
Date:		
* Please delete	the word(s) which are not applicable.	

Applicable in the case of SC/ST Persons who have migrated from another State/UT.

IMPORTANT NOTES

The term "ordinarily reside(s)**" used here will have the same meaning as in Section 20 of the Representation of the People Act, 1950. Officers competent to issue Caste/Tribe certificates:

- District Magistrate / Additional District Magistrate / Collector / Deputy Commissioner /
 Additional Deputy Commissioner / Deputy Collector / Ist Class Stipendiary Magistrate / City
 Magistrate / Sub-Divisional Magistrate / Taluka Magistrate / Executive Magistrate / Extra
 Assistant Commissioner.
- 2) Chief Presidency Magistrate / Additional Chief Presidency Magistrate / Presidency Magistrate.
- 3) Revenue Officers not below the rank of Tehsildar.
- 4) Sub-divisional Officer of the area where the candidate and/ or his family normally reside(s).
- 5) Administrator / Secretary to Administrator / Development Officer (Lakshadweep Island).
- 6) Certificates issued by any other Authority will be rejected.

Annexure IV

the R	PwD Act, 2016 b	-	the definition of S	Section 2(r) of the	on of Section 2 (s) of said Act, i.e. persons			
1.	S/o/D/o a person with limitation which	y that, we have example, a resident of (nature hampers his/her write ort of a scribe for write that we have example and the scribe for write that we have example as a scribe for which we hav	(Vill/PO/Page of disability/conding capability owi	S/District/State), a ition), and to stating to his/her above	ged yrs, e that he/she has a			
2.	The above candidate uses aids and assistive devices such as prosthetics & orthotics, and hearing aids (name to be specified) which is /are essential for the candidate to appear at the examination with the assistance of a scribe.							
3.	recruitment agen	s issued only for the pucies as well as acader beriod of six months o	mic institutions and	d is valid up to	(it is valid			
	(Signature & Name)	(Signature & Name)	(Signature & Name)	(Signature & Name)	(Signature & Name)			
	Orthopedic/ PMR specialist	Clinical Psychologist/ Rehabilitation Psychologist/ Psychiatrist/ Special Educator	Neurologist (if available)	Occupational therapist (if available)	Other Expert, as nominated by the Chairperson (if any)			
			(Signature & Name	e)				
	Chief Medical (Officer/Civil Surgeon	/Chief District Med	lical Officer	Chairperson			
		Na	me of Government	Hospital/Health C	are Centre with Seal			
	ace:							
Da	ite:							

Annexure V

(Ministry of Social Justice & Empowerment, Govt. of India Office memorandum No F. No. 34-02/2015- DD-III dated 29 August 2018)

Certificate regarding physical limitation in an examinee to write

Affix Passport size Photograph of the candidate (same as uploaded on the Online Application Form) duly attested by the issuing authority

This is to certify that, I have examined Mr/ Ms/ Mrs (Name of the candidate with disability), a person with (nature and percentage of disability as mentioned in the certificate of disability), S/ o/ D/ o a resident of (Village/ District/ State) and to state that
he/ she has physical limitation which hampers his/her writing capabilities owing to his/ her disability.
Signature
Chief Medical Officer/ Civil Surgeon/ Medical Superintendent of a
Government health care institution
Name and Designation.
Name of Government Hospital/Health Care Centre with Seal
Place:
Date:
Note:- Certificate should be given by a specialist of the relevant stream/ disability (eg. Visual impairment — Ophthalmologist, Locomotor disability — Orthopedic specialist/ PMR).

Annexure VI

More than 40%

LETTER OF UNDERTAKING FOR USING OWN SCRIBE

I, a candidate with appearing for No at District, educational qualification is	(name of the examination) bearing Roll (name of the centre) in the (name of the State). My
2. I do hereby state thatservice of scribe /reader/lab assistant for the undersigned	(name of the scribe) will provide the ed for taking the aforementioned examination.
3. I do hereby undertake that his qualification subsequently, it is found that his qualification is not as qualification. I shall forfeit my right to the post and cla	declared by the undersigned and is beyond my
	(Signature of the candidate)
(counter signature by	the parent/guardian, if the candidate is minor)
Place:	
Date:	

Appendix - I

List of Examination Cities for CUET (PG) - 2025

The CUET (PG) - 2025 will be conducted in the following Cities, provided there are sufficient numbers of candidates in the City:

S. No.	TC State	TC City	City Code
1	Andaman and Nicobar Islands	Port Blair	AN01
2	Andhra Pradesh	Anantapur	AP01
3	Andhra Pradesh	Chittoor	AP05
4	Andhra Pradesh	Eluru	AP06
5	Andhra Pradesh	Guntur	AP07
6	Andhra Pradesh	Kadapa	AP08
7	Andhra Pradesh	Kakinada	AP09
8	Andhra Pradesh	Kurnool	AP10
9	Andhra Pradesh	Machilipatnam	AP27
10	Andhra Pradesh	Nandyal	AP29
11	Andhra Pradesh	Narasaraopet	AP20
12	Andhra Pradesh	Nellore	AP11
13	Andhra Pradesh	Ongole	AP12
14	Andhra Pradesh	Proddatur	AP21
15	Andhra Pradesh	Rajahmundry	AP13
16	Andhra Pradesh	Srikakulam	AP14
17	Andhra Pradesh	Surampalem	AP23
18	Andhra Pradesh	Tadepalligudem	AP30
19	Andhra Pradesh	Tirupathi	AP16
20	Andhra Pradesh	Vijayawada	AP17
21	Andhra Pradesh	Visakhapatnam	AP18
22	Andhra Pradesh	Vizianagaram	AP19
23	Arunachal Pradesh	Naharlagun	AL01
24	Arunachal Pradesh	Papum Pare	AL02
25	Assam	Dibrugarh	AM06
26	Assam	Guwahati	AM02
27	Assam	Jorhat	AM03
28	Assam	Silchar	AM04
29	Assam	Tezpur	AM05
30	Bihar	Arrah	BR09
31	Bihar	Aurangabad(Bihar)	BR01
32	Bihar	Bhagalpur	BR02
33	Bihar	Bihar Sharif	BR38
34	Bihar	Darbhanga	BR04
35	Bihar	Gaya	BR05
36	Bihar	Muzaffarpur	BR06
37	Bihar	Patna	BR07
38	Bihar	Purnea	BR08
39	Bihar	Rohtas	BR41

S. No.	TC State	TC City	City Code
40	Bihar	Samastipur	BR12
41	Chandigarh	Chandigarh / Sahibzada Ajit Singh Nagar	CH01
42	Chhattisgarh	Ambikapur	CG13
43	Chhattisgarh	Bhilai Nagar/Durg	CG11
44	Chhattisgarh	Bilaspur (CG)	CG02
45	Chhattisgarh	Jagdalpur	CG04
46	Chhattisgarh	Raipur	CG03
47	Dadra and Nagar Haveli	Silvassa	DN01
48	Delhi	New Delhi	DL01
49	Diu	Diu	DD02
50	Goa	Panaji / Mapusa	GO03
51	Gujrat	Ahmedabad	GJ01
52	Gujrat	Anand	GJ02
53	Gujrat	Bhuj	GJ33
54	Gujrat	Gandhinagar	GJ32
55	Gujrat	Jamnagar	GJ06
56	Gujrat	Palanpur	GJ09
57	Gujrat	Bhavnagar	GJ8
58	Gujrat	Junagadh	GJ07
59	•	Mehsana	
	Gint		GJ31
60	Gujrat	Rajkot	GJ10
61	Gujrat	Surat	GJ11
62	Gujrat	Vadodara	GJ12
63	Gujrat	Vapi	GJ36
64	Haryana	Ambala	HR01
65	Haryana	Faridabad	HR03
66	Haryana	Gurugram	HR02
67	Haryana	Hisar	HR10
68	Himachal Pradesh Himachal Pradesh	Bilaspur (Himachal Pradesh)	HP13
70	Himachal Pradesh	Hamirpur(Himachal Pradesh) Kangra	HP03 HP16
	Himachal Pradesh	Kaligra	
71			HP10
72	Himachal Pradesh Himachal Pradesh	Mandi Shimla	HP08 HP06
74	Himachal Pradesh	Una	HP09
75	Jammu & Kashmir	Jammu	JK02
76	Jammu & Kashmir	Pulwama	JK02 JK06
77	Jammu & Kashmir	Sambha	JK11
78	Jammu & Kashmir	Srinagar (J & K)	JK04
79	Jharkhand	Bokaro	JH01
80	Jharkhand	Dhanbad	JH02
81	Jharkhand	Hazaribagh	JH05
82	Jharkhand	Jamshedpur	ЈН03
83	Jharkhand	Ramgarh	ЈН15
84	Jharkhand	Ranchi	JH04

S. No.	TC State	TC City	City Code
85	Karnataka	Ballari (Bellary)	KK01
86	Karnataka	Belagavi (Belgaum)	KK02
87	Karnataka	Bengaluru	KK04
88	Karnataka	Chikballapur	KK05
89	Karnataka	Chikkamagaluru	KK23
90	Karnataka	Davanagere	KK06
91	Karnataka	Dharwad	KK10
92	Karnataka	Hassan	KK09
93	Karnataka	Hubballi(Hubli)	KK27
94	Karnataka	Kalaburagi (Gulbarga)	KK08
95	Karnataka	Mangaluru (Mangalore)	KK12
96	Karnataka	Mysuru (Mysore)	KK14
97	Karnataka	Shivamogga (Shimoga)	KK15
98	Karnataka	Tumakuru	KK16
99	Karnataka	Udupi	KK38
100	Kerala	Alappuzha	KL22
101	Kerala	Chengannur	KL23
102	Kerala	Ernakulam	KL24
103	Kerala	Idukki	KL05
104	Kerala	Kannur	KL07
105	Kerala	Kasaragod	KL08
106	Kerala Kerala	Kollam	KL09 KL11
		Kottayam	
108	Kerala	Kozhikode	KL12
109	Kerala	Malappuram	KL13
110	Kerala	Moovattupuzha	KL25
111	Kerala	Palakkad	KL15
112	Kerala	Pathanamthitta	KL16
113	Kerala	Piyyannur	KL21
114	Kerala	Thiruvananthapuram	KL17
115	Kerala	Thrissur	KL18
116	Kerala	Wayanad	KL19
117	Lakshadweep	Kavaratti	LD01
118	Ladakh	Kargil	LK01
119	Ladakh	Leh	LL01
120	Madhya Pradesh	Bhopal	MP03
121	Madhya Pradesh	Gwalior	MP06
122	Madhya Pradesh	Indore	MP07
123	Madhya Pradesh	Jabalpur	MP08
124	Madhya Pradesh	Khandwa	MP29
125	Madhya Pradosh	Sagar	MP12
126 127	Madhya Pradesh Madhya Pradesh	Satna Ujjain	MP13 MP15
127	Maharashtra	Ojjain Ahmednagar	MR01
129	Maharashtra Maharashtra	Akola	MR02
130	Maharashtra	Akoia Amravati	MR03
131	Maharashtra	Beed	MR30
132	Maharashtra	Bhandara	MR31
133	Maharashtra	Buldhana	MR32
134	Maharashtra	Chandrapur	MR09
135	Maharashtra	Chhatrapati Sambhaji Nagar	MR04
136	Maharashtra	Dhule	MR10

S. No.	TC State	TC City	City Code
137	Maharashtra	Gadchiroli	MR40
138	Maharashtra	Jalgaon	MR13
139	Maharashtra	Jalna	MR42
140	Maharashtra	Kolhapur	MR14
141	Maharashtra	Latur	MR15
142	Maharashtra	Mumbai/ Navi Mumbai	MR43
143	Maharashtra	Nagpur	MR17
144	Maharashtra	Nanded	MR18
145	Maharashtra	Nashik	MR19
146	Maharashtra	Parbhani	MR38
147	Maharashtra	Pune	MR22
148	Maharashtra	Raigad	MR23
149	Maharashtra	Ratnagiri	MR33
150	Maharashtra	Sangli	MR25
151	Maharashtra	Satara	MR26
152	Maharashtra	Solapur	MR27
153	Maharashtra	Thane	MR28
154	Maharashtra	Wardha	MR29
155	Maharashtra	Yavatmal	MR34
156	Manipur	Imphal	MN01
157	Meghalaya	Shillong	MG01
158	Meghalaya	Tura	MG02
159	Mizoram	Aizawl	MZ01
160	Nagaland	Dimapur	NL01
161	Nagaland	Kohima	NL02
162	Odisha	Angul	OR10
163	Odisha	Balangir	OR20
164	Odisha	Balasore (Baleswar)	OR01
165	Odisha	Baragarh	OR21
166	Odisha	Baripada/Mayurbanj	OR12
167	Odisha	Berhampur-Ganjam	OR03
168	Odisha	Bhadrak	OR11
169	Odisha	Bhubaneswar	OR04
170	Odisha	Cuttack	OR05
171	Odisha	Dhenkanal	OR06
172	Odisha	Jagatsinghpur	OR17
173	Odisha	Jajpur	OR13
174	Odisha	Jeypore (Odisha)	OR19
175	Odisha Odisha	Kendrapara	OR14
176 177	Odisha	Kendujhar (Keonjhar) Puri	OR15 OR16
178	Odisha	Rayagada	OR26
179	Odisha	Rourkela	OR08
180	Odisha	Sambalpur	OR09
181	Puducherry	Puducherry	PO01
182	Punjab	Amritsar	PB01
183	Punjab	Bhatinda	PB02

S. No.	TC State	TC City	City Code
184	Punjab	Jalandhar/Phagwara	PB04
185	Punjab	Ludhiana	PB05
186	Punjab	Pathankot	PB07
187	Punjab	Patiala / Fatehgarh Sahib	PB08
188	Rajasthan	Ajmer	RJ01
189	Rajasthan	Alwar	RJ02
190	Rajasthan	Bharatpur	RJ16
191	Rajasthan	Bhilwara	RJ12
192	Rajasthan	Bikaner	RJ05
193	Rajasthan	Dausa	RJ17
194	Rajasthan	Hanumangarh	RJ23
195	Rajasthan	Jaipur	RJ06
196	Rajasthan	Jodhpur	RJ07
197	Rajasthan	Kota	RJ08
198	Rajasthan	Sikar	RJ09
199	Rajasthan	Sriganganagar	RJ10
200	Rajasthan	Udaipur	RJ11
201	Sikkim	Gangtok	SM01
202	Tamil Nadu	Chennai	TN01
203	Tamil Nadu	Coimbatore	TN02
204	Tamil Nadu	Cuddalore	TN03
205	Tamil Nadu	Dharmapuri	TN26
206	Tamil Nadu	Dindigul	TN27
207	Tamil Nadu	Erode	TN28
208	Tamil Nadu	Kanchipuram	TN05
209	Tamil Nadu	Kanyakumari	TN06
210	Tamil Nadu	Karur	TN29
211	Tamil Nadu	Krishnagiri	TN21
212	Tamil Nadu	Madurai	TN08
213	Tamil Nadu	Nagercoil	TN24
214	Tamil Nadu	Namakkal	TN10
215	Tamil Nadu	Pudukkottai	TN31
216	Tamil Nadu	Ramanathapuram	TN32
217	Tamil Nadu	Salem	TN11
218	Tamil Nadu	Sivaganga	TN33
219	Tamil Nadu	Thanjavur	TN12
220	Tamil Nadu	Thoothukudi	TN13
221	Tamil Nadu	Tindivanam	TN19
222	Tamil Nadu	Tiruchirappalli	TN14
223	Tamil Nadu	Tirunelveli	TN15
224	Tamil Nadu	Tirupur	TN22
225	Tamil Nadu	Tiruvallur	TN34
226	Tamil Nadu	Tiruvannamalai	TN35

S. No.	TC State	TC City	City Code
227	Tamil Nadu	Vellore	TN18
228	Tamil Nadu	Viluppuram	TN23
229	Tamil Nadu	Virudhunagar	TN20
230	Telangana	Hyderabad	TL22
231	Telangana	Jagtial	TL15
232	Telangana	Karimnagar	TL02
233	Telangana	Khammam	TL03
234	Telangana	Kothagudem	TL17
235	Telangana	Mahabubnagar	TL04
236	Telangana	Nalgonda	TL05
237	Telangana	Nizamabad	TL08
238	Telangana	Siddipet	TL11
239	Telangana	Suryapet	TL09
240	Telangana	Warangal	TL07
241	Tripura	Agartala	TA01
242	Uttar Pradesh	Agra	UP01
243	Uttar Pradesh	Akbarpur (Ambedkar Nagar)	UP25
244	Uttar Pradesh	Aligarh	UP02
245	Uttar Pradesh	Ayodhya	UP21
246	Uttar Pradesh	Azamgarh	UP19
247	Uttar Pradesh	Ballia	UP20
248	Uttar Pradesh	Bareilly	UP04
249	Uttar Pradesh	Bulandshahr	UP29
250	Uttar Pradesh	Chandauli	UP41
251	Uttar Pradesh	Firozabad	UP22
252	Uttar Pradesh	Ghaziabad	UP07
253	Uttar Pradesh	Ghazipur	UP23
254	Uttar Pradesh	Gorakhpur	UP08
255	Uttar Pradesh	Jhansi	UP10
256	Uttar Pradesh	Kanpur	UP11
257	Uttar Pradesh	Lucknow	UP12
258	Uttar Pradesh	Mathura	UP13
259	Uttar Pradesh	Mau	UP35
260	Uttar Pradesh	Meerut	UP14
261	Uttar Pradesh	Moradabad	UP15
262	Uttar Pradesh	Muzaffarnagar	UP16
263	Uttar Pradesh	Noida / Greater Noida	UP09
264	Uttar Pradesh	Pratapgarh	UP43
265	Uttar Pradesh	Prayagraj	UP03
266	Uttar Pradesh	Saharanpur	UP38
267	Uttar Pradesh	Varanasi	UP18
268	Uttarakhand	Almora	UK09
269	Uttarakhand	Dehradun	UK01
270	Uttarakhand	Haldwani	UK02
271	Uttarakhand	Pauri Garhwal	UK08

S. No.	TC State	TC City	City Code
272	Uttarakhand	Roorkee	UK06
273	West Bengal	Asansol	WB01
274	West Bengal	Bankura	WB16
275	West Bengal	Burdwan (Bardhaman)	WB02
276	West Bengal	Durgapur	WB04
277	West Bengal	Hooghly	WB06
278	West Bengal	Howrah	WB07
279	West Bengal	Kalyani	3
280	West Bengal	Kolkata	WB10
281	West Bengal	Murshidabad / Baharampur	WB21
282	West Bengal	Paschim Medinipur	WB13
283	West Bengal	Purba Medinipur	WB14
284	West Bengal	Siliguri	WB11
285	West Bengal	Suri	WB22
286	Bahrain	Manama	ZZ01
287	Sri Lanka	Colombo	ZZ02
288	Qatar	Doha	ZZ03
289	UAE	Dubai	ZZ04
290	Nepal	Kathmandu	ZZ05
291	Oman	Muscat	ZZ06
292	Saudi Arabia	Riyadh	ZZ07
293	UAE	Sharjah	ZZ08
294	Singapore	Singapore	ZZ09
295	Kuwait	Kuwait City	ZZ10
296	Malaysia	Kuala Lumpur	ZZ11
297	Nigeria	Lagos/Abuja	ZZ12
298	Indonesia	Jakarta	ZZ13
299	Australia	Canberra	ZZ14
300	Austria	Vienna	ZZ15
301	Brazil	Brasilia	ZZ16
302	Canada	Ottawa	ZZ17
303	Hong Kong	Hong Kong	ZZ18
304	Mauritius	Port Luis	ZZ19
305	Russia	Moscow	ZZ20
306	South Africa	Cape Town	ZZ21
307	Thailand	Bangkok	ZZ22
308	USA	Washington D.C.	ZZ23
309	Vietnam	Hanoi	ZZ24
310	UAE	Abu Dhabi	ZZ25
311	Norway	Oslo ZZ26	
312	Germany	Frankfurt / Berlin	ZZ27

Appendix-II

PAYMENT OF EXAM FEE - PROCEDURE/ MODE / SERVICE PROVIDER(S), SERVICES CHARGES AND HELPDESK

After completing Step 2 of the Online Application Form, candidates may remit the examination fee (Step 3) by choosing the following options:

Online Mode i.e. Debit/ Credit Card/ UPI or Internet banking through any of the payment gateway of IDBI Bank:

- Check the validity of the Debit/Credit Card and keep it ready with you while logging on to the website for submitting the application form. Candidate should enter the information asked for and make payment through Debit/Credit Card.
- Through Net Banking, check the balance in your account and keep all credentials ready with you while logging on to the website to submit the application form. Candidate should log in with his/her credentials of net banking and make payments through Net Banking.

Please select any Mode of Payment/ Service Provider (Service & other charges as applicable per transaction to be paid by the candidate to the concerned Bank/ Payment Gateway Integrator): -

Payment Modes, Charges and Helpline No-

If Paying through HDFC Bank:

S. No	Mode of Payment		HDFC BANK	
1	Not Ponking	HDFC	NIL Charge	
1	Net Banking	Other Banks	NIL Charge	
2	Debit Cards	HDFC or Other Banks	Transaction up to Rs 2000/- Transaction above Rs 2000/- Rs 2000/-	
3	Credit Cards	Domestic	Nil Charge	
	Credit Carus	International	Nil Charge	
4	Unified Payment Interface (UPI)	Nil Charge		

Email ID	Contact Number
ort Ecomsupport.dell	ni@hdfcbank.com
dav <u>Pradeep.yadav10</u>	<u>@hdfcbank.com</u> 9625622301
gh <u>Vikram.singh4@</u>	ndfcbank.com 9799810080
l	port Ecomsupport.delladav Pradeep.yadav100 gh Vikram.singh4@l

Note: In case, the fee payment status is not 'OK' the candidates are advised as follows: -

If Paying through the STATE BANK OF INDIA:

S. No	Mode of Payment	STATE BANK OF INDIA	
1	Net Banking	SBI	
1	Net Danking	Other Banks	Rs 5.00+GST
2	Debit Cards	Nil	
3	Credit Cards	Domestic 0.80% + GST	
			3.50% of Fee+ GST

			International	(Minimum Rs 11/-)	
r	4	Unified Payment Interface (UPI)	NIL Charge		

Paying through the State Bank of India (SBI):

Level	Name	Email ID	Contact Number
1	Helpdesk3	sbi.05222@sbi.co.in	08026599990
2	Customer Care	agmcustomer.Ihodel@sbi.co.in	1800112211
4	Through SMS	UNHAPPY (add text)	8008202020

If paying through Canara Bank:

Sr. No	Mode of Payment	CANARA BANK		
1	Net Banking	Other Banks (Including Canara Bank)	Rs.13 + GST	
		HDFC, ICICI, SBI, AXIS	Rs.17 + GST	
2	Debit Cards	Visa/Master	Transaction up to Rs.2000/- 0.40% + GST Transaction above Rs.2000/- 0.85% + GST	
		Rupay	NIL Charge	
3	Credit Cards	Domestic 1.10% + GST		
4	Unified Payment Interface (UPI)	NIL Charge		

If paying through Canara Bank:

Level	Name	Email ID	
1	HelpDesk	pgsupport@billdesk.com; dssrosdel@canarabank.com;	
		tmcodel@canarabank.com; cb0268@canarabank.com;	
2	Complaint Management		
	Services	tmcodel@canarabank.com; cb0268@canarabank.com	
3	Customer Care	pgsupport@billdesk.com dssrosdel@canarabank.com;	
		tmcodel@canarabank.com; cb0268@canarabank.com	
4	ThroughSMS		

Note: In case, the fee payment status is not 'OK', or the Confirmation Page of the Online Application is not generated after fee payment (completion of Step 3) the candidate is advised to contact the helpline number/email of the concerned Bank/Payment Gateway Integrator, as mentioned below: -

Candidate Login Page

- (a) If Paying through the State Bank of India (SBI):
- (b) NTA Helpdesk: 011 40759000, e-mail: helpdesk-cuetpg@nta.ac.in

IDBI Bank

	IDBI BANK		
Sr. No	Mode of Payment	DOMESTIC	INTERNATIONAL
		SBI/HDFC - Rs.25.50/-	NA
1	Not Donking	AXIS -Rs. 10.50/-	NA
1	Net Banking	KOTAK - Rs. 15/-	NA
		OTHER BANKS - Rs. 9/-	NA
		0.57% of the transaction value (<2000)	3% of the transaction value
Z	Debit Cards	1.31% of the transaction value (>2000)	3% of the transaction value
3	Credit Cards	1.28% of the transaction value	3% of the transaction value
4	Unified Payment Interface (UPI)	Nil	NA

If paying through IDBI Bank:

Helpline no - 011-69297393/99

- (i) If the fee is paid through credit/ debit card and status is not OK, it means the transaction is cancelled. Therefore, such candidates have to pay the fee once again and ensure the OK fee status.
- (ii) For cancelled transactions, the amount will, automatically, be refunded by the concerned Bank to concerned credit/debit card within 15 days of last date of submission of Application Form.

2. Helplines:

(a) Paying Through IDBI Bank:

S. No.	Name	Email ID	Contact Number
1	Helpdesk	customercare@idbi.co.in	18002094324
2	Helpdesk	customercare@idbi.co.in	1800221070

(b) NTA Helpdesk Contact details (incase the payment related issues are not resolved through the above-mentioned Helplines of the concerned Bank/ Payment Gateway Integrator):

Email: helpdesk-cuetpg@nta.ac.in

Contact No (NTA) .: 011-40759000, 011-69227700

2. Procedure to raise payment related Grievance:

After successful completion of Step-3, Confirmation Page of the Application Form, should be downloaded and a printout of the same may be retained for future reference. The Confirmation Page of the online Application Form could be generated **only after successful payment by the Candidate.**

In case the Confirmation Page is not generated after payment of prescribed Fee, then the candidate should approach the concerned Bank/ Payment Gateway integrator (in the helpline number and email given in **Appendix-II** of the Information Bulletin for ensuring the successful payment.

Inspite of above, if successful transaction is not reflected on the Portal, the candidate may contact NTA Helpline. If the payment issue is still not resolved, the candidate may pay second time.

However, any duplicate payment received from the candidate by NTA in course of said transactions will be refunded through the same payment mode through which the duplicate payment is received, after fee reconciliation by NTA.

Information to be provided by the Candidate while raising any payment related query/grievance through email / Helplines:

- a. Name of the Bank and / or payment Gateway.
- b. Date and time of the transaction
- C. Transaction Number
- d. Bank Reference Number
- e. Proof of transaction

Screenshot from the payment portal (in case of payment failure).

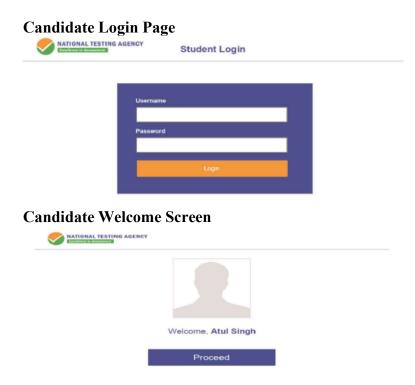
Appendix-III

Computer Based Test (CBT) Guidelines

A CBT requires candidates to sit in front of a computer terminal (node) allocated to them against their Roll number and Admit card in a designated Test Centre. After logging the candidate will get detailed instructions for the examinations. At the designated time of the start of the examination, the candidates will be able to proceed and see the questions on the computer screen using the computer mouse. Candidates will have the option to change/modify/edit/answers already entered at any time during the examination.

Procedure for appearing in Computer Based Test (CBT):

- (a) A computer terminal (node) indicating the Roll Number will be allocated to each candidate. Candidates should find and sit on their allocated computers only. Any candidate found to have changed room/hall or the computer on their own other than the one allotted would lead to cancellation of candidature and no plea in this regard would be entertained.
- (b) For login, the candidate will have to enter a **login ID and password**. The computer terminal allotted to the candidate will display the WELCOME login screen, the Candidate's photograph, and the subject opted by the candidate.



(c) After login, the candidate shall be able to see the detailed instructions for the examination. Candidates are advised to go through the instructions carefully regarding the type of questions and marking scheme. At the designated time of the start of the examination, the candidates will be able to proceed and see the questions on the computer screen.

Please read the instructions carefully.

General Instructions:

- 1. The total duration of the examination is as indicated on the Admit Card issued by the NTA.
- 2. The clock will be set on the server. The countdown timer in the top right corner of the screen will display the remaining time available for you to complete the examination. When the timer reaches zero, the examination will end by itself. You will not be required to end or submit your examination.
- 3. The Question Palette displayed on the right side of the screen will show the status of each question using one of the following symbols:
 - You have not visited the question yet.

 You have not answered the question.
 - You have answered the question.
 - You have NOT answered the question, but have marked the question for review.
 - The question(s) "Answered and Marked for Review" will be considered for evaluation.
- 4. The 'Marked for Review' status for a question simply indicates that you would like to look at that question again.
- 5. You can click on the ">" arrow which appears to the left of the question palette to collapse the question palette thereby maximizing the question window. To view the question palette again, you can click on "<" which appears on the right side of the question window.
- 6. You can click on your "Profile" image on the top right corner of your screen to change the language during the exam for the entire question paper. On clicking on the Profile image, you will get a drop-down to change the question content to the desired language.
- 7. You can click on to navigate to the bottom and to navigate to the top of the question area, without scrolling.

Navigating to a Question:

- 8. To answer a question, do the following:
- a) Click on the question number in the Question Palette at the right of your screen to go to that question directly. Note that using this option does NOT save your answer to the current question.
- b) Click on **Save & Next** to save your answer for the current question and then go to the next question.
- c) Click on **Mark for Review & Next** to save your answer for the current question, mark it for review, and then go to the next question.

Answering a Question:

- 9. Procedure for answering a Multiple-Choice Type question:
- a) To select your answer, click on the button of one of the options.
- b) To deselect your chosen answer, click on the button of the chosen option again or click on the **Clear Response** button.
- c) To change your chosen answer, click on the button of another option.
- d) To save your answer, you must click on the Save & Next button
- e) To mark the question for review, click on the 'Mark for Review & Next' button.
- 10. To change your answer to a question that has already been answered, first select that question for answering and then follow the procedure for answering that type of question.

Navigating through sections:

- 11. Sections in this question paper are displayed on the top bar of the screen. Questions in a section can be viewed by clicking on the Section name. The section you are currently viewing is highlighted.
- 12. After clicking the **Save and Next** button on the last question for a Section, you will automatically be taken to the first question of the next section.
- 13. You can shuffle between sections and questions anytime during the examination as per your convenience only during the time stipulated.
- 14. The candidate can view the corresponding section summary as part of the legend that appears in every section above the question palette.

Instruction for Question:

15. For the correctness of the translation for a particular language, only the **English version** will be considered as the final version for evaluation purposes.

The keyboard attached to the computer, if any, will be disabled during the entire duration of the examination. Depending on the type of question, the answers to questions can either be entered by clicking on the virtual on-screen keyboard (numeric or otherwise) using the computer mouse or by clicking the chosen option(s) using the computer mouse. Candidates will have the option to change/modify answers already entered at any time during the entire duration of the examination.

In case the computer/mouse allotted to any candidate malfunctions anytime during the test, he/she will be immediately allotted another computer system and the time lost due to this will be adjusted in the server so as to give the candidate the full allotted time.

The on-screen computer clock counter of every candidate will be set at the server. The countdown timer on the top right side of the computer screen will display the time remaining (in minutes) available for the candidate to complete the examination. When the timer reaches zero, the

examination will end by itself. The candidates will not be required to end or submit the examination.

The Question Palette displayed on the screen will show the status of each question using one of the following symbols:



The question(s) "Answered and Marked for Review" status for a question indicates that the candidates would like to have a relook at that question again. A candidate has the option of answering a question and simultaneously "Marked for Review", these answers will be considered for evaluation. However, if a candidate has simply put "Marked for Review" for a question without answering it, the corresponding question marked for review without an answer will not be considered for evaluation. It may be noted that a candidate can return to any "Marked for Review" question at any time during the examination by clicking on the corresponding question number icon displayed on the Question Palette of the corresponding section.

- 1. The candidates can click on the ">" arrow which appears to the left of the question palette to collapse the question palette thereby maximizing the question viewing window. To view the question palette again, the candidate can click on "<" which appears on the right side of the question window.
- 2. Candidates can click to navigate to the bottom and to navigate to the top of the question area, without scrolling. Using the computer mouse the candidate can scroll up and down the question viewing area for viewing the entire question.
- 3. The full paper can be viewed by clicking the "Question Paper" icon on the top right corner of the screen.
- 4. Blank Sheets for doing Rough Work/calculations shall be provided to the candidates. The blank sheets would have a Header page for the candidates to write down his/her Name and Roll Number. All calculations/writing work is to be done only in the Blank Sheets provided at the Centre in the Examination Room/Hall and on completion of the test candidates must hand over the rough sheets to the invigilator on duty in the Room/Hall.

5. Navigating to a Question

To navigate between questions within a Paper, the candidate needs to do the following:

- (a) Click on the question number in the Question Palette at the right of the screen to go to that numbered question directly. Note that using this option does NOT save the answer to the currently displayed question.
- (b)Click on "Save and Next" to save the answer to any question. Clicking on "Save and Next" will save the answer for the current question and the next question will be displayed on the candidate's computer screen.
- (c) Click on "Mark for Review and Next" to mark a question for review (without answering it) and proceed to the next question.



6. Answering a Question

To navigate between questions within a Paper, the candidate needs to do the following:

Procedure for answering a Multiple-Choice type question:

- (a) To select the option(s), click on the corresponding button(s) of the option(s).
- (b)To deselect the chosen answer, click on the button of the chosen option again or click on the "Clear Response" button.
- (c) To save the answer, the candidate MUST click on the "Save and Next" button.
- (d)To mark the question for review (without answering it), click on the "Mark for Review and Next" button.

7. Navigating through sections:

- (a) Sections in the question paper are displayed on the top bar of the screen. Questions in a section can be viewed by clicking on the section name. The section in which the candidate is currently viewing will be highlighted.
- (b) After clicking the "Save and Next" button on the last question for a section, the candidate will automatically be taken to the first question of the next section.
- (c) Candidates can shuffle between sections and questions within sections anytime during the examination as per the convenience only during the time stipulated.
- (d)The candidate can view the corresponding section summary as part of the legend that appears in every section above the question palette.
- 8. Procedure for answering questions that require inputs from the on-screen virtual keyboard (numeric or otherwise):

The candidate will have to use the on-screen virtual keyboard (that would be displayed just below the question statement of these types of questions) and the attached computer mouse to enter his/her answer in the space provided for the answer.

On-Screen Virtual Keyboard



- (a) The answer can be changed, if required, anytime during the test. To save the answer, the candidate MUST click on the "Save and Next" button.
- (b) To mark the question for review (without answering it), click on the "Mark for Review and Next" button.

The candidates will have the option to change previously saved answers to any question, anytime during the entire duration of the test. To change the answer to a question that has already been answered, first select the corresponding question from the Question Palette, then click on "Clear Response" to clear the previously entered answer and subsequently follow the procedure for answering that type of question.

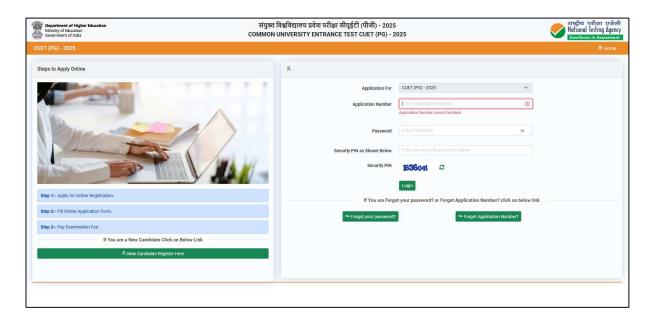
9. ROUGH WORK:

All calculations/writing work is to be done only in the rough sheet provided at the Centre in the Examination Room/Hall and on completion of the test candidates must hand over the rough sheets to the invigilator on duty in the Room/Hall.

Appendix – IV

Replica of CUET (PG) - 2025 Examination

1. Registration



2. Instruction



संयुक्त विश्वविद्यालय प्रवेश परीक्षा सीयूईटी (पीजी) - 2025 COMMON UNIVERSITY ENTRANCE TEST CUET (PG) - 2025



CUET (PG) - 2025

Instructions and Procedure for online submission of Application Form

- 1. Please read the instructions, procedure and Information Bulletin carefully before you start filling the Application Form.
- 2. Candidate can apply "ON-LINE only through the official website (CUET (PG) 2025)
- 3. Please ensure your eligibility as per the criteria laid down for CUET (PG) 2025.

4. Examination Fees

Fee Payable by Candidates in INR (through: Net-Banking/ Debit Card / Credit Card / UPI/Wallet) Outside India (Fee In ₹) Application Fee Fees for additional Test Papers (Per Fees for additional Test Papers (Per Test Application Fee (for up to two Test Category Papers) Test Paper) aper) (for up to two Test Papers) General ₹ 1200 OBC-NCL/Gen-EWS ₹ 1000 ₹ 500 ₹ 6000 ₹ 2000 SC/ ST/ Third Gender ₹ 900 ₹ 500 ₹ 500

- 5. The fee may be submitted through Net Banking/Debit Card/Credit Card/UP.

 - Application Procedure: Steps to be followed to apply online.
 Step 1 (REGISTRATION FORM): Register for the Online Application Form and note down the system generated Application Number. The candidate should supply the required Registration details while filling the Online Application Form and is also required to create a PASSWORD and choose Security Question and enter this/her Answer After successful submission of the personal details, an Application number will be generated an it will be used to complete the remaining Steps of the Application Form and will also be required for all future reference/correspondence. For subsequent logins, the candidate will be able to login directly with the respective system generated Application Number and created Password.
 - Step 2 (APPLICATION FORM): The Candidates can log in with the system generated Application Number and pre-created Password for completing the Application form including Application filling up of personal details, applying for the Paper, providing the details of Educational Qualifications, and uploading the images and documents For

Upload Scanned Images of Candidate Photograph, Signature, Category Certificate (wherever applicable), PWD Certificate (wherever applicable) and Result Awaiting Certificate (wherever applicable)

- 1. The recent photograph should be colour or black/white (but with clear contrast).
- 2. Scanned photograph and signature should be in JPG format
- 3. Size of the scanned photograph should be between 10 kb to 200 kb
- 4. Size of the scanned signature should be between 4 kb to 30 kb
- 5. Size of the scanned copy of the certificates should be between 10 kb to 300 kb

Note: The Candidate has to upload only his/her photograph, signature, and certificate(s) as mentioned above (and not of anybody else) in a correct proper manner, as the facility for correction will not be given in the e, it is found at any time in the future that the Candidate has used uploaded the photograph, signature, and certificate(s) off someone else in his/her Application Form/Admit Card, or he/she has tempered his/her Admit Card/Result/Scorecard, these acts of the candidate shall be treated as Unfair Means (UFM) Practices.

Please check your photograph and signature before submission of the Application Form. In case the photograph or signature is blurred or not visible to identify the identity of the candidate then, the application will be rejected and no option for correction or revision will be permitted

Step 3: Pay Examination Fee by Net Banking/Debit Card/Credit Card/UPI:

The candidate has to select the Net banking/Debit card/Oredit card/UP option to pay the application fee and follow the online instruction to complete the payment of fee. After the successful payment, candidate will be able to print the Confirmation Page. In case the Confirmation Page is not generated after the payment of fee then the transaction is cancelled and the candidates have to approach the concerned bank for refund of the amount. However the candidate has to make another payment transaction, in case the Confirmation Page is not generated.

THESE STEPS CAN BE DONE TOGETHER OR SEPARATELY ALSO.

- 1. During online form filling, the candidate will be required to choose PASSWORD and Security Question and its Answer. Candidate is advised to record/remember their password for all future logins
- 2. For subsequent logins, candidate will be able to login directly with their respective system generated Applications Number and the chosen Password
- 3. Candidate is advised not to disclose or share their password with anybody. NTA will not be responsible for the violation or misuse of the page.
- 4. Candidate can change his/her passwords after login, if desired.
- 5. Candidate should remember to log out at the end of their session so that the particulars of the candidate cannot be tampered or modified by unauthorized persons.
- 6. The Password must be as per the following Password policy.
 - 1. Password must be 8 to 13 characters long
 - 2. Password must have at least one Upper case alphabet
 - 3. Password must have at least one Lower case alphabet.
 - 4. Password must have at least one numeric value. 5. Password must have at least one special characters!@#\$%&*
- 7. How to reset your Password: The following options are available to reset Password 1. Using Security Question & its Answer you chose during Form filling
 - 2. Using a verification code sent via text message (SMS) to your Registered Mobile No.
- 3. Using a reset link sent via Email to your Registered Email address
- 8. The Application Number printed on the computer generated Confirmation Page must be mentioned in all such correspondences. It is therefore essential to note down the application number printed on the Confirmation Page
- 9. Only one application is to be submitted by a candidate. More than one application i.e. Multiple application forms submitted by a candidate will be rejected
- 10. Applicants applying under reservation should ensure having valid certification and would requine to provide them when asked for.
- ☐ I have downloaded the information Bulletin of CUET (PG) 2025 read and understood all the instructions therein as well as those mentioned above, and fill up the online Application Form for the Joint CUET (PG) 2025 accordingly



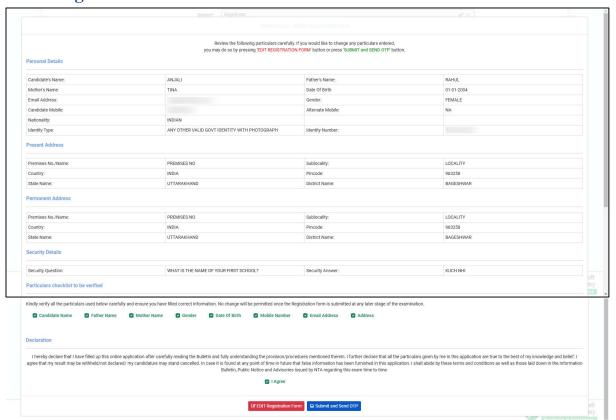
3. Login and Identification



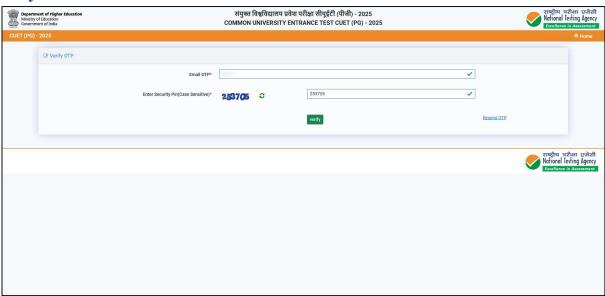
4. Registration Form



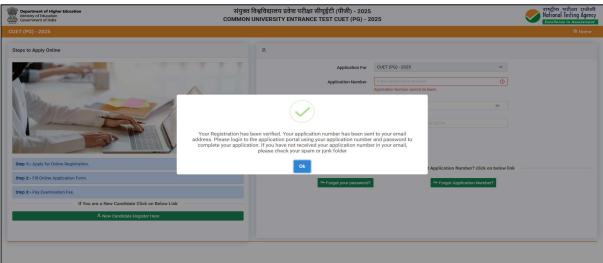
5. Review Page



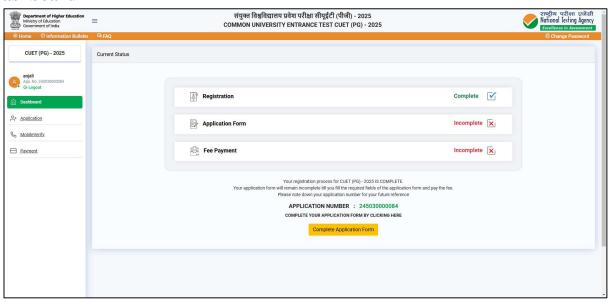
6. Verify Email



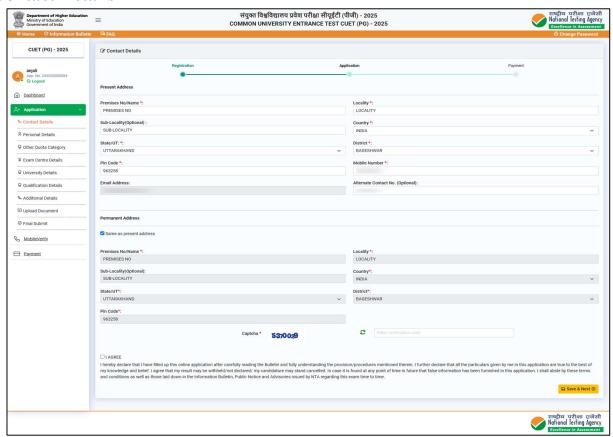
7. Show the message that the Application Number sent by e-mail and redirect to the Login Page



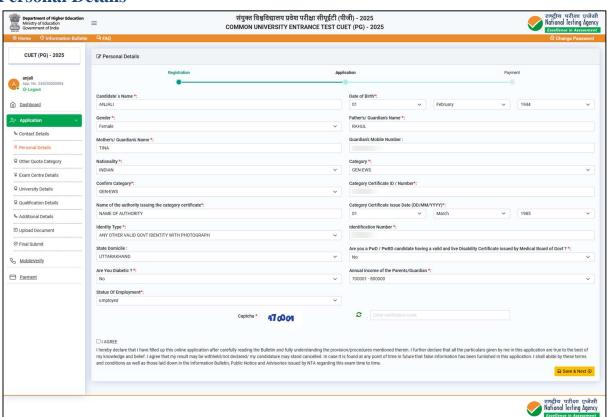
8. Dashboard



9. Contact Details



10. Personal Details



11. Other Quota Category



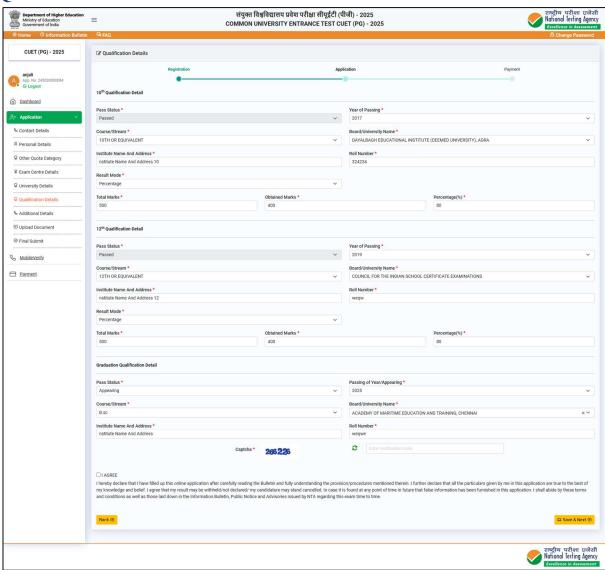
12. Exam Centre Details



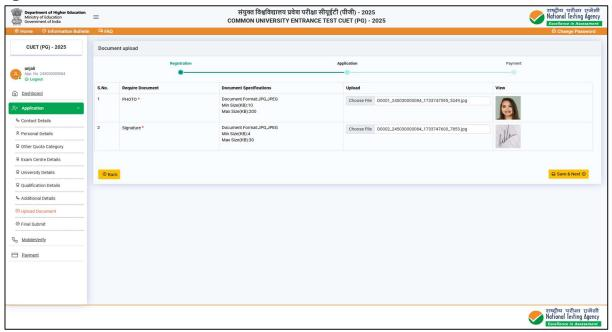
13. Test Paper Details



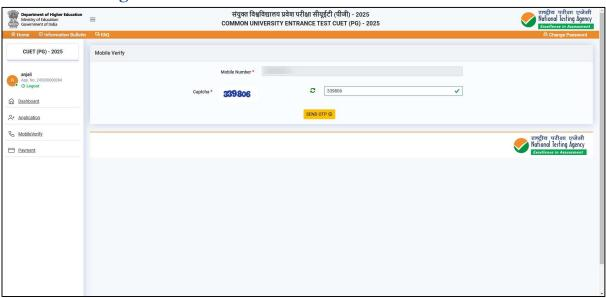
14. Qualification Details



15. Upload Document



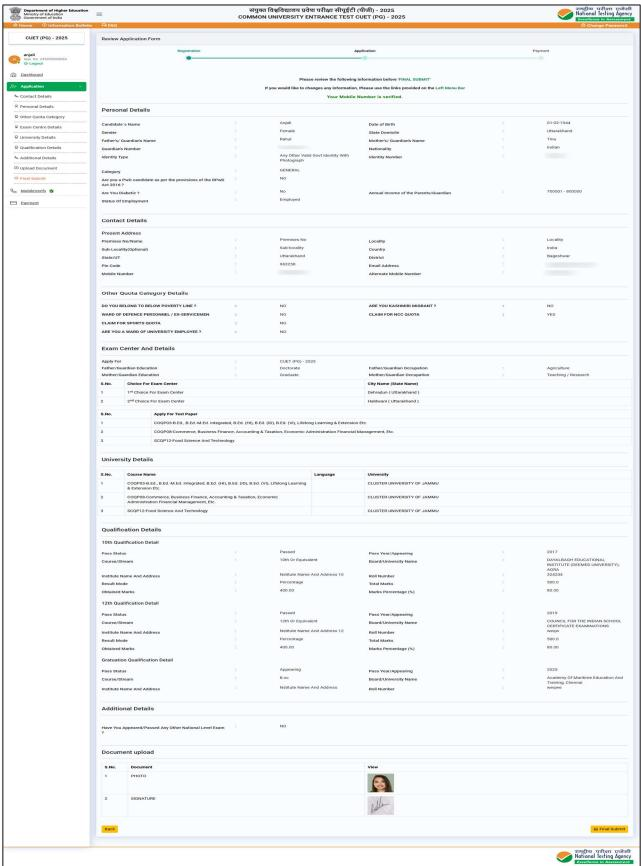
16.OTP sent on registered mobile Number



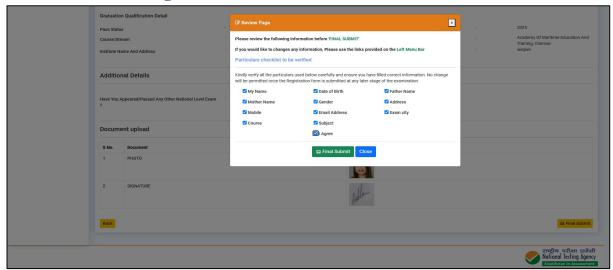
17. Enter the OTP number to verify the Mobile Number



18. Final Review Page



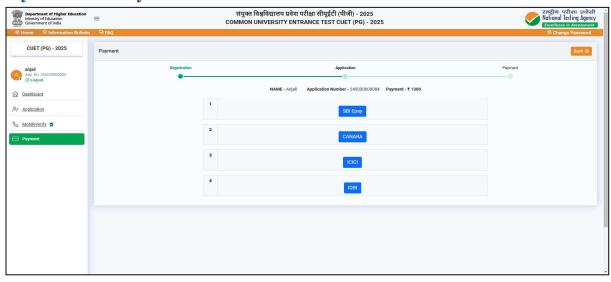
19. Review the Following details Before Final submit



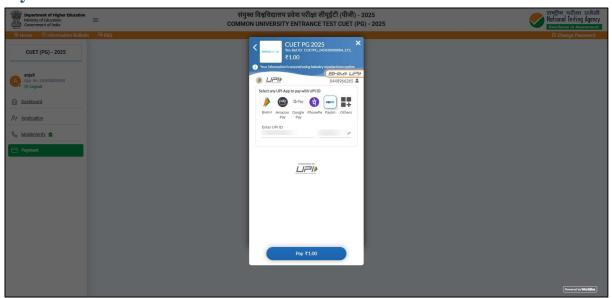
20. Payment



21. Payment Gateway

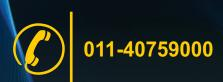


22. Payment Done



23.





NFORMATION



National Testing Agency

(An autonomous organization under the Department of Higher Education, Ministry of Education, Government of India)

Help Line: For Technical support, contact following during working days between 10.00 a.m. and 5.00 p.m.

E-mail ID- cuet-pg@nta.ac.in Website- https://pgcuet.samarth.ac.in/, www.nta.ac.in